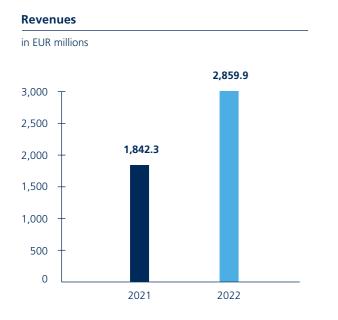


ANNUAL REPORT 2022



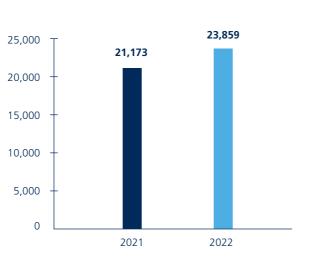
NOVOMATIC AG Group

Overview of key figures



Employees





Non-financial indicators 2020-2022

Employees	2020	2021	2022
Percentage of women ¹	56%	55 %	54 %
Women in leadership positions ²	39%	39%	39 %
Turnover rate (employee resignations) ³	12 %	18%	18 %
Sick leave rate ⁴	51%	51%	64 %
Accident rate ⁵	3.8	4.2	3.7
Training and further education hours per employee ⁶	6.8	10.4	14.0
Environment			
Energy consumption in MWh ⁷	323,329	295,345	385,499
CO ₂ emissions in tons ⁸	137,192	125,740	146,588
Water consumption in m ^{3 9}	492,556	506,618	663,260
Waste in tons ¹⁰	3,458	2,971	2,794

Cash flows, worldwide 2022



Cash flows, Austria 2022



All data is for the reporting period 1.1. to 31.12. or at deadline of 31.12.

Total values represent the sum of the directly recorded data and the projection for companies that are not directly recorded of the NOVOMATIC AG Group consolidation scope.

¹ The total proportion of women is the percentage of female employees compared to the total number of employees. ² Leadership positions are jobs with leadership responsibilities.

³ The employee resignations are the percentage of employees who instigated their own resignation ⁴ The sick leave rate is the percentage of employees that took at least one sick day.

⁵ The accident rate is the Lost Time Injury Frequency Rate (LTIFR), which is the number of accidents requiring notification per million work hours. This is an internationally defined relative value, providing enhanced comparability, which represents the number of accidents to a reference value of one million work hours. ⁶ Training and further education hours per employee provide the total number of training hours that employees received on average.

⁷ The energy consumption includes electricity, natural gas, fuel for transport such as diesel and petrol, heating oil, and self-generated energy (solar panels). Sold energy is deducted from this value.

⁸ The CO₂-emissions are compiled from CO₂-equivalents of the direct Scope-1-emissions from fuel consumption, indirect Scope-2-emissions from energy consumption and Scope-3-emissions from the sold and rented equipment as well of air travel.

⁹ Water consumption is measured from water used for manufacture, cleaning, sanitary facilities, or irrigation. ¹⁰ Waste consists of non-hazardous and hazardous waste. This value is recorded only for the Gaming Technology companies.

* This item also includes other non-income-related taxes, fees and other charges (e.g. property taxes, vehicle taxes, rental contract fees, etc.)

The changes in the data from the previous year are explained in the respective topic paragraph

We are international. We are creative. We are sustainable. We are united. We are dynamic.

We are NOVOMATIC.



NOVOMATIC Headquarters | Gumpoldskirchen

6 SUCCESS

26 INNOVATION

42 RESPONSIBILITY

128 TEAMWORK

238 DEDICATION

CONTENTS

NOVOMATIC at a Glance

- 6 Organizational Chart
- 8 Facts & Figures 2022
- 10 Highlights 2022
- 12 Global Activities
- 14 Growth of the NOVOMATIC AG Group
- 20 Foreword by the Founder
- 22 Foreword by the Executive Board

NOVOMATIC in Detail

- 26 The World of NOVOMATIC
- 28 Research & Development
- 30 Games & Gaming Machines
- 32 Omni-Channel Gaming Entertainment
- 34 Operations
- 36 Sports Betting
- 38 Regulatory Environment

NOVOMATIC Non-Financial Report

- 42 Corporate Responsibility Management
- 58 Responsible Entertainment
- 70 Always Compliant
- 80 Enjoy Working with Us
- 92 Going Green
- 101 Active in the Community
- 112 Statement by the Executive Board
- 113 GRI-, SDG-, UNGC- and NaDiVeG-Index
- 122 Independent Audit Report

NOVOMATIC Consolidated Financial Statement

- 128 Management Report on the Consolidated Financial Statement
- 154 Consolidated Balance Sheet
- 155 Consolidated Income Statement
- 158 Notes to the Consolidated Financial Statement
- 229 Statement by the Executive Board
- 230 Auditor's Report on the Consolidated Financial Statement
- 235 Supervisory Board Report

NOVOMATIC Individual Financial Statement

- 238 Management Report on the Individual Financial Statement
- 254 Balance Sheet
- 258 Income Statement
- 260 Notes on the Individual Financial Statement
- 282 Auditor's Report on the Individual Financial Statement

SUCCESS

We are international. We are NOVOMATIC.

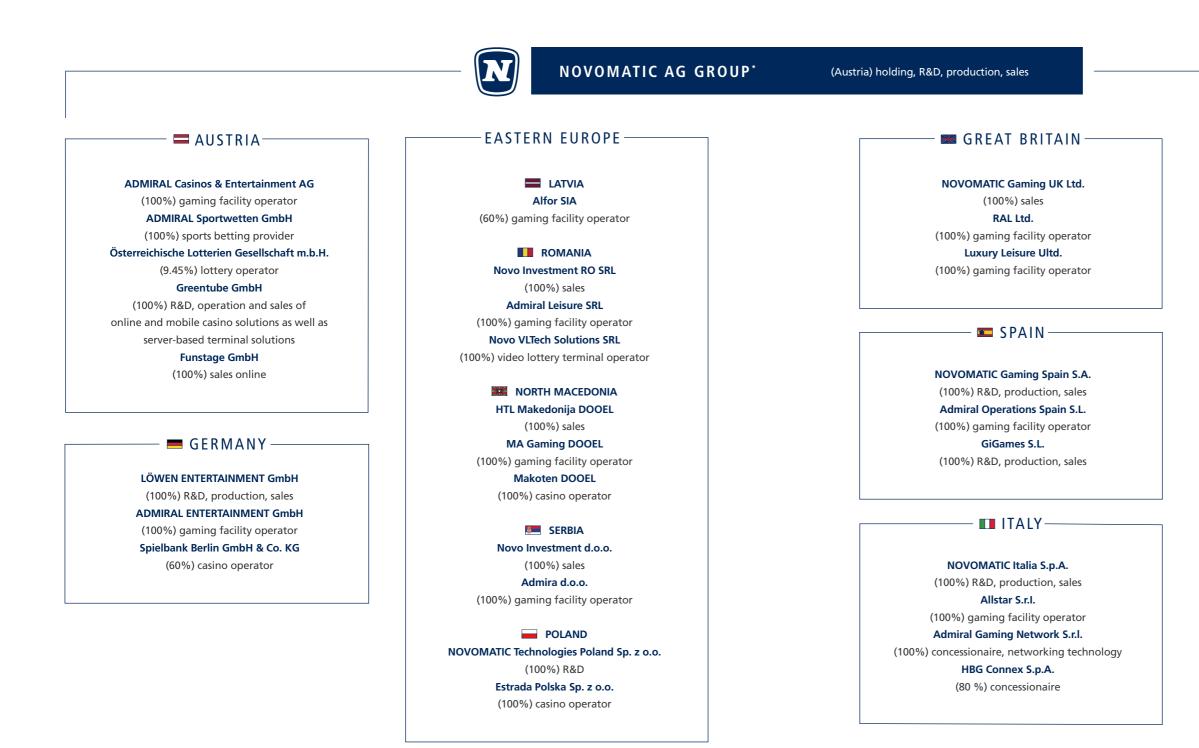
NOVOMATIC AT A GLANCE

6	Organizational Chart	

- 8 Facts & Figures 2022
- 10 Highlights 2022
- 12 Global Activities
- 14 Growth of the NOVOMATIC AG Group
- 20 Foreword by the Founder
- 22 Foreword by the Executive Board



NOVOMATIC AG GROUP ORGANIZATIONAL CHART



* Selection of main subsidiaries. The NOVOMATIC AG Group is represented by 211 fully consolidated subsidiaries around the world.

NETHERLANDS

NOVOMATIC Netherlands B.V. (100%) R&D, production, sales Casino Admiral Holland B.V. (100%) gaming facility operator

AFRICA-

NOVOMATIC Africa (PTY) Ltd. (100%) sales

AUSTRALIA -

Ainsworth Game Technology Ltd. (52.90%) R&D, production, sales

🔳 USA —

NOVOMATIC Americas Sales LLC (100%) R&D, sales

NOVOMATIC AG GROUP FACTS & FIGURES 2022

In its more than 40-year corporate history, the NOVOMATIC AG Group has established itself as one of the top players in the gaming industry and the clear number one in high-tech gaming technology in Europe.



WORLDWIDE

~23,900

Employees

around the world



>300,000 **Programming Hours** per year



98% **Export Rate** of NOVOMATIC AG



~2.9 Billion EUR **Revenues**



~214,000 **Gaming Terminals** in operation

365 DAYS OF THE NOVOMATIC AG GROUP OUR HIGHLIGHTS IN 2022

After two years of pandemic-related restrictions and global lockdowns, NOVOMATIC can look back on numerous highlights and milestones in the 2022 fiscal year. The high quality and attractiveness of the new products and their good performance led to a good response from international customers and thus contributed significantly to the positive business development.

March 2

Casinò di Campione reopened with NOVOMATIC product innovations



The Casinò di Campione on Lake Lugano, one of the largest casinos in Europe, reopened at the beginning of 2022, offers its guests a state-of-the-art and attractive gaming offer with NOVOMATIC as its technology partner. The first-rate selection of popular bestsellers and powerful gaming technology solutions were guarantors for the successful relaunch.

April 7

NOVOMATIC wins silver at US-A-BIZ AWARD 2022



At the annual US-A-BIZ Award of the Foreign Trade Center Los Angeles of the Austrian Economic Chambers, NOVOMATIC and its subsidiary NOVOMATIC Americas were awarded silver in the category Growth for the outstanding performance of the Group on the American market. The US-A-BIZ Award recognizes top innovative achievements by Austrian companies in the US every year.

June 30

NOVOMATIC is again one of Austria's most valuable brands



As part of the Austrian Brand Value Study 2022, the *European Brand Institute (EBI)* ranked NOVOMATIC as the second-most valuable Austrian brand, an excellent achievement. With a brand value of EUR 3,033 billion (+2.2%), the company currently ranks between Red Bull and the Spar supermarket chain. The gaming technology group also moved up to fourth place in the EBI's Sustainable Brand Ranking with AAA.

August 22

NOVOMATIC wins at Global Gaming Awards Asia



At the Global Gaming Awards Asia, NOVOMATIC's proven ETG solution *Novo Unity*[™] *II* was recognized in the *Table Game* of the Year category. The *Novo Unity*[™] *II* products are very popular in Asia with large arena installations in markets such as Cambodia and Malaysia. The Global Gaming Awards are among the most prestigious awards in the industry with KPMG providing independent oversight of the voting process.

October 20

NOVOMATIC presents innovation in Las Vegas



NOVOMATIC looks back on a G2E in Las Vegas that was characterized by innovation and growth in all segments. Visitors to the NOVOMATIC stand were treated to first-rate products and compelling solutions for the various segments of the US and international gaming markets. The US subsidiary NOVOMATIC Americas is steadily gaining market share in all segments of the US gaming industry.

November 14

NOVOMATIC acquires HBG Group in Italy



NOVOMATIC becomes one of the most important concessionaires in the high-revenue gaming market of Italy with one of the largest transactions in the company's history. Acquiring a majority shareholding in the HBG Group, which is one of the leading suppliers nationwide, NOVOMATIC has assumed a leading role as an operating company in addition to being the technology leader in Europe's largest VLT market, continuing its course of international growth.

November 29

G4 certification for NOVOMATIC in Italy and Spain



Responsible gaming is a top priority for NOVOMATIC as an operator of international gaming venues and a global technology exporter. Having already achieved certification in Austria, Germany, the United Kingdom, and the Netherlands, G4 certification for player protection was also achieved for the first time in Italy and Spain in the 2022 fiscal year. The internationally recognized G4 (Global Gambling Guidance Group) standard is considered the world's most exacting standard for Responsible Gaming.

NOVOMATIC GLOBAL ACTIVITIES

BLUEBAT GAMES

 NOVOMATIC Competence centers
 NOVOMATIC Activities

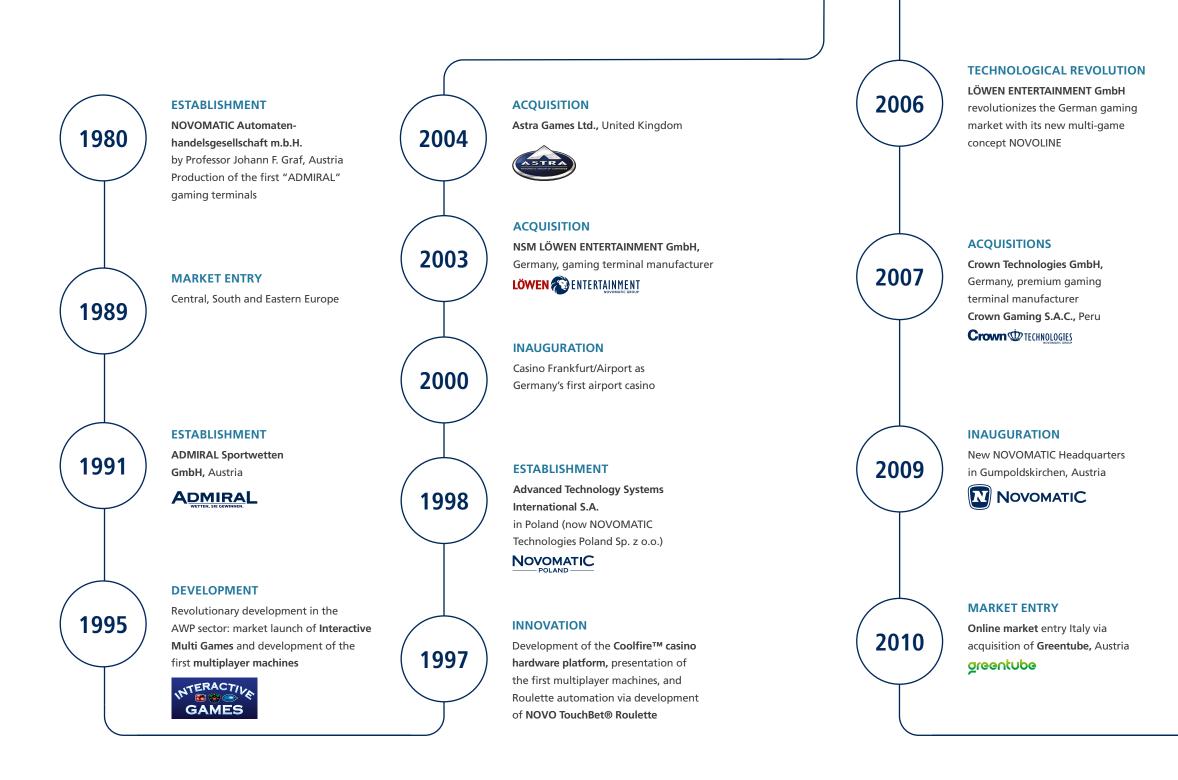
NOVOMATIC-HEADQUARTERS
 Gumpoldskirchen

Gigames AdmiraL



GROWTH OF THE NOVOMATIC AG GROUP

The NOVOMATIC AG Group has grown steadily in the course of its more than 40-year history. Meanwhile the company has about 23,900 employees worldwide.



BRAND AMBASSADOR

Niki Lauda becomes NOVOMATIC brand ambassador

INAUGURATION Hotel Casino FlaminGO, North Macedonia

ACQUISITIONS

Luxury Leisure Ultd., United Kingdom GiGames S.L., Spain

GiGames

Elam Group Electronic Amusement B.V., Netherlands

MARKET ENTRY

Illinois

MARKET ENTRY

The Netherlands, Romania (with VLTs),

ACQUISITIONS

Betware Holding hf., Iceland **Eurocoin Gaming B. V., JVH exploitatie**, the Netherlands

ESTABLISHMENT

NOVOMATIC Americas Holding Inc., USA

ACQUISITION

Spielbank Berlin GmbH & Co. KG, Germany SPIELBANK BERLIN 2015

2016

ACQUISITIONS BlueBat Games Inc., Canada

BLUEBAT GAMES

AbZorba LLC, USA Casino Tornado, Lithuania Österreichische Lotterien GmbH, Austria Playnation Ltd., United Kingdom

MARKET ENTRY

Madrid (operations)

CORPORATE CREDIT RATING S&P

INAUGURATION Casino ADMIRAL Hoofddorp, Netherlands

ACQUISITIONS

Electronic Systems S.p.A, Italy MG Gaming S.r.I., Italy Casinos Austria AG, Austria Lotaria Kombëtare Sh.p.k., Albania Talarius Ltd., United Kingdom

MARKET ENTRY

France

INAUGURATION

New Greentube Headquarters, Austria

BENCHMARK BONDS

Corporate bond with a volume of EUR 500 million, Austria

ACQUISITION

2018

2017

Ainsworth Game Technology Ltd., Australia



INAUGURATION

Casinos in Mecklenburg-Vorpommern, Germany

MARKET ENTRY

Moldavia

BRAND REINFORCEMENT

Crown Technologies GmbH merges with LÖWEN ENTERTAINMENT GmbH NOVOMATIC Gaming Industries GmbH merges with NOVOMATIC AG NOVOMATIC Italia Services S.r.l. merges in NOVOMATIC Italia S.p.A.

ACQUISITIONS

Casino Royal GmbH, Germany

Basque Gaming S.L., Spain NOVOMATIC Technologies Poland S.A., Poland ATT S.A., Poland Super Game B.V., Netherlands

INAUGURATION

ADMIRAL Arena Prater, Austria

2012

2011

2013

2014

INAUGURATION

ACQUISITION

2005

Casino ADMIRAL Prater, Austria

EXTRA Games Entertainment GmbH

Germany (was renamed in ADMIRAL

ENTERTAINMENT GmbH in 2018)

ESTABLISHMENTS

Greentube USA LLC, USA NOVOMATIC TECHNOLOGIES RS d.o.o., Serbia

BRAND AMBASSADOR

David Hasselhoff becomes ADMIRAL brand ambassador, Austria

INAUGURATIONS

Casino FlaminGO Skopje, North Macedonia Casino ADMIRAL Waalwijk, Netherlands 2023

2022

ACQUISITIONS

HBG Group, Italy



Grand Casino d.o.o., Serbia

TECHNOLOGY PARTNERSHIP

Casinò di Campione, Italy

INAUGURATION

New Showroom Headquarters, Austria

BRAND AMBASSADOR

Ilie Năstase becomes ADMIRAL brand ambassador, Romania

ESTABLISHMENT

Ski Challenge GmbH, Austria

ESTABLISHMENTS

Greentube Netherlands B.V., Netherlands NOVOMATICECUADOR S.A.S., Ecuador ADMIRAL GAMING/ONLINE/ GASTRO UKR TOV, Ukraine Greentube Luxembourg S.à r.I., Luxembourg ADMIRALBET SPAIN S.A., Spain

INAUGURATION

Casino ADMIRAL Helmond, Netherlands

ACQUISITIONS

ZBET.RS d.o.o. Beograd, ADRIA GAMING d.o.o., Serbia ADMIRAL Extremadura S.L., Spain Amutron Automaten B.V., Netherlands

ANNIVERSARY

NOVOMATIC celebrates its 40th company anniversary

INAUGURATION

Spielbank Rostock, Germany

LICENSE

ADMIRAL Sportwetten GmbH receives Sports Betting License in Germany

2021

2019

43 YEARS OF LEADERSHIP





1980-2023



FOREWORD BY THE FOUNDER

Dear Ladies and Gentlemen,

The 42nd fiscal year since the establishment of NOVOMATIC has taken an extremely pleasing course. Following what has arguably been the greatest challenge in our company's history, the COVID-19 pandemic, which lasted a total of almost three years, the 2022 fiscal year was marked by substantial reduction in the number of restrictions. Temporary closures of gaming facilities, as well as other restrictive measures, were for the most part lifted entirely in the first quarter, something which had a positive impact on all of the Group's business segments.

As a result of this encouraging development, there was a significant increase in Group revenue, with both the Gaming Technology segment and the Gaming Operations segment reporting the highest level of revenues since the Group was established. The Gaming Technology business recorded positive developments in all regions: The attractiveness of newly developed products and their performance were what ensured increased demand. External revenues of the Gaming Operations unit experienced an even better development.

At this point, I would like to expressly thank the members of the Executive Board of the NOVOMATIC AG Group, who have guided our group of companies with a steady hand and a great deal of prudence through these difficult times for all of us.

Now that this phase overshadowed by crisis is largely behind us, I am proud to report that our management's strategy of meeting the challenges, which were indeed significant, with considerable optimism, courage and energy from day one proved to be the right one – it was our legendary NOVOMATIC spirit with which everyone worked with substantial emotional effort to minimize the negative impact of the pandemic on our business performance. The past few years have been characterized by a process of reviewing structures and implementing efficiency and cost optimization programs in many business areas. All these measures lead me to believe that we will continue to succeed in developing and distributing innovative gaming technology in the future, ensuring that our guests are always offered top-rate gaming and sports betting services in our gaming operations, along with the best customer service.

However, I would also like to take this opportunity to expressly thank our customers and guests for the decades of trust and loyalty they have shown towards our Group, even in challenging times, as they are the firm foundation on which the success of our company is based. I firmly believe that we will continue this success story together.

Ultimately, our most important success factor enables me to look to the future with optimism, demonstrating that we have all together emerged stronger from the crisis than even before. The success of NOVOMATIC has, since its very beginning, always gone hand-in-hand with people. This is why the well-being of our employees has always been more important to me than merely focusing on maximizing profits. Our approximately 23,900 employees are our most valuable capital, which is why each and every member of the NOVOMATIC family deserves my sincere thanks, as they impressively demonstrate this every day with their commitment, knowledge and ability.

Prof. Johann F. Graf Founder



FOREWORD BY THE **EXECUTIVE BOARD**

Dear Ladies and Gentlemen,

Given that the restrictions in place to prevent the spread of COVID-19 were already being gradually scaled back at the start of the year, all the signs were pointing to recovery from the effects of the pandemic in the first half of 2022. Not only did the high quality of our new products and their excellent performance generate outstanding feedback from our international customers, but it also had a positive impact on all business areas within the Group. On top of this came the effects of the consolidation and efficiency improvement measures, which had been successfully implemented, coupled with targeted investments in new product developments.

These enabled the NOVOMATIC AG Group to achieve an increase in revenues from EUR 1,842.3 million in the previous year to EUR 2,859.9 million in 2022, representing an increase of EUR 1,017.7 million (+55.2 %). In the Gaming Operations segment alone, which comprises the operation of casinos, slot arcades and betting facilities, revenue grew from EUR 1,034.1 million to EUR 1,785.5 million (+72.7 %) in the 2022 fiscal year. The Gaming Technology segment, responsible for the development, production, rental and sale of gaming equipment, also recorded significant growth in the year under review, rising from EUR 806.2 million to EUR 1,072.4 million (+33.0 %) due to increased demand for NOVOMATIC products. As a result, both the Gaming Technology segment and the Gaming Operations segment reported very satisfactory revenues.

NOVOMATIC successfully continued its international course of expansion in the year under review and achieved a number of significant milestones in 2022, both by making several smaller acquisitions in various markets and by means of the strategically important majority acquisition of the Italian HBG Group, which marks one of the largest transactions in NOVOMATIC's history. This made us one of the largest concessionaires and operators of VLTs and AWPs in Italy and also enabled us to increase the number of fully consolidated subsidiaries to 211 and the number of employees to around 23,900. As one of the largest gaming technology groups in the world, NOVOMATIC currently has around 2,100 of its own gaming facilities in 50 countries, exporting innovative gaming equipment, system solutions and services to 100 countries around the world. NOVOMATIC was therefore able to consolidate and further expand its position as a top international player and full-service provider in the entertainment industry.

As an international gaming facility operator and supplier of technology around the world, we are aware of the great responsibility we have towards our employees, customers and the wider society. This means that harmonizing our corporate activities with the Group-wide sustainability goals is a top priority for us. NOVOMATIC produces reports in accordance with the international standards of the Global Reporting Initiative (GRI) and has been committed for many years to the principles of the UN Global Compact and to achieving the Sustainable Development Goals (SDGs) of the United Nations. The EU Taxonomy Regulation with its environmental targets, which has been in force since 2021, also provides a noticeable boost to the matter of climate protection. In the year under review, NOVOMATIC laid a sustainable cornerstone in the field of green energy with its plans to embark on a large-scale expansion of photovoltaic systems at the headquarters and at numerous subsidiaries. Intensive preparations are also being made with regard to the planned Corporate Sustainability Reporting Directive (CSRD).

Our major commitment to sustainability in these areas is confirmed by top rankings in international Environmental, Social & Governance (ESG) ratings from leading rating agencies. As regards the matters of player and minor protection, G4 certification is well recognized as the most stringent international standard, we makes us all the more proud to have achieved this certification in Italy and Spain in addition to Austria, Germany, the United Kingdom and the Netherlands in the year under review. More information on our ESG measures can be found in the non-financial part of this report.

The 2022 fiscal year not only demonstrated our ability to remain true to our path of international growth thanks to innovative strength, excellent product performance and strategic expansion steps, but it also reaffirmed the success of our dual strategy and excellent international cooperation. We would therefore like to take this opportunity to express our sincere thanks to each and every one of our employees for their dedication, commitment and loyalty. Thanks to them, we can look to the future with confidence and add yet more chapters to the NOVOMATIC success story.

The Executive Board of NOVOMATIC AG

Ryszard Presch Member of the Executive Board


Johannes Gratzl Member of the Executive Board

INNOVATION

We are creative. We are NOVOMATIC.

NOVOMATIC IN DETAIL

- 26 The World of NOVOMATIC
- 28 Research & Development
- 30 Games & Gaming Machines
- 32 Omni-Channel Gaming Entertainment
- 34 Operations
- 36 Sports Betting
- 38 Regulatory Environment



THE WORLD OF

With some 23,900 employees and around 210 fully consolidated international subsidiaries, the full service provider NOVOMATIC is one of the largest gaming technology groups in the world. Growth and innovation characterized the 2022 fiscal year, which saw significant increases in both the Gaming Technology and Gaming Operations segments.

Founded in 1980 by Prof. Johann F. Graf with a clear vision and passion, NOVOMATIC is now an internationally active company based in Gumpoldskirchen, Austria. Europe's leading gaming technology group currently has sites in around 50 countries and exports innovative high-tech gaming equipment, system solutions and services to around 100 countries worldwide. In addition to its dual strategy as producer and operator, the Group's international team spirit and innovative strength in particular also play a role in ensuring the long-term commercial success of the full service provider in the gaming sector. In view of the fact that developing high-quality, innovative technologies and products for the land-based, online, mobile and social gaming segments is a top priority, great importance is attached to research and development throughout the Group, with a total of 27 technology centers in 15 countries and 14 production sites in 11 countries. Excellence, perfect workmanship, top-quality materials and precise tailoring characterize all NOVOMATIC products and customers and business partners have been benefiting from this for more than 40 years.

As a global operator and European market leader in the operation of electronic casinos, NOVOMATIC is able to respond swiftly to current market needs and implement new technologies immediately, thanks in no small part to its international expertise. The number of gaming terminals leased and operated itself in the 2022 fiscal year is approximately 214,000. The NOVOMATIC AG Group itself runs a total of around 2,100 electronic casinos, casinos and sports betting outlets in Germany, Italy, Spain, the UK, the Netherlands, Latvia, and Serbia, among other countries.

The subsidiary ADMIRAL Casinos & Entertainment AG (ACE) is considered a pioneer when it comes to player protection and responsible gaming, currently operating 2,259 gaming terminals in a total of 153 electronic casinos (as of: December 2022) in Lower Austria, Upper Austria, Carinthia, Burgenland, and in Styria. As the Austrian market leader in the branch betting business, ADMIRAL Sportwetten GmbH operates around 200 locations and was able to record significant increases in revenue as a result of the gradual lifting of COVID-19 restrictions. Internationally, the Group is recording steady growth in the sports betting segment, particularly in the US market, as more and more US states are legalizing the offering and many operators are opting for NOVOMATIC technologies in this segment as well.

The growth and the significant increase in Group sales in the 2022 fiscal year resulted mainly from the high quality of new products and increased performance. The core markets of Germany, Italy, the United Kingdom and Austria were the main contributors to this growth. The acquisition of a majority stake in the HBG Group in Italy was a significant milestone for the international growth course, and not only because of the size of the transaction. In addition to its long-standing technology leadership, NOVOMATIC will thus also become one of the largest operators of VLTs and AWPs in Italy in the operational area and also plans to further expand the online gaming and sports betting segments in the future.

As a full-service provider, NOVOMATIC strives to cover all segments of the gaming industry. The online, mobile and social gaming sector in particular has also recorded strong growth in the last two years. Greentube, NOVOMATIC's Digital Gaming and Entertainment Division, which is one of the leading international providers of online gaming content and platforms, has made the most of this trend. Not only has Greentube taken on a pioneering role as a developer of cutting-edge gaming solutions, it is also a major social gaming operator. Greentube continued to consistently expand its market presence in regulated markets in the 2022 fiscal year, for example with licenses in Germany, Italy, New Jersey, Michigan and Ontario.

NOVOMATIC's combined innovative strength was on impressive display again at the *Global Gaming Expo (G2E)* in Las Vegas. Visitors to the most important industry trade show in North America were able to discover world-class products and gaming technology solutions for the various segments of the US and international gaming markets, with strong interest and demand for NOVOMATIC products.

When securing and further expanding its position as market leader in its core European markets, NOVOMATIC remains true to its principle of offering products and services exclusively in regulated markets with clear regulatory and legal frameworks. Responsible gaming is also a top priority throughout the Group in this context. This means that not only NOVOMATIC AG, but also its subsidiaries with the highest sales in Austria, Germany, the United Kingdom, the Netherlands and, since 2022, also in the two core markets



Italy and Spain, are certified in accordance with the internationally recognized standard for player and youth protection of the Global Gaming Guidance Group (G4). The gaming technology group also moved up to fourth place in the Sustainable Brand Ranking of the European Brand Institute (EBI) with AAA, which continues to underline the consistent pursuit of sustainability goals and TOP placements in renowned ESG ratings. NOVOMATIC is also one of the most valuable brands in Austria, a fact confirmed once again by the EBI by awarding it a very impressive second place and a brand value of EUR 3.033 billion in the *Austrian Brand Value Study 2022*.

NOVOMATIC will continue to evaluate other potential opportunities to secure and further expand its position as the market leader in core European markets, such as Germany, Italy, Spain, the UK, the Netherlands, and numerous countries in Eastern and Southern Europe. A key focus in the future will also be on online and on further gaining market share in growth markets such as the USA, Australia, Latin America and Africa.



RESEARCH & DEVELOPMENT

Research and development contribute significantly to the success of the international NOVOMATIC AG Group. Thanks to 27 technology centers in 15 different countries, NOVOMATIC is a pioneer in the development of innovative gaming products and system solutions.

The global development activities of the NOVOMATIC AG Group focus on the areas of distributed gaming solutions, game content and application software. The NOVOMATIC software system solutions include, for instance, access systems, management information systems, ticketing and smartcard systems, video lottery systems, biometric player recognition, links to government regulators, player protection programs, gaming as a service, online and mobile gaming system solutions, and jackpot systems such as the CASH CONNECTION™ jackpot for Europe, as well as multiplayer and community gaming systems. Both modular software architecture and the interoperability of various developments are crucially important.

An open platform architecture and teams specialized in different submarkets enable development for homogeneous markets as well as market niches. The possibility of integrating third-party providers and their game applications also enables a guick response to market demands. NOVOMATIC is setting new, international trends in the development of the latest generations of cabinet variants and models, not least due to its appealing industrial designs.

Hardware innovations include new, ergonomic cabinet designs for casino, video lottery and amusement with prizes gaming markets with the ability to control up to four monitors. Skillbased Roulette systems with a new type of ball ejection mechanism, the new DIAMOND X[™] cabinet and V.I.P. terminals with Giant Screen technology and dynamic lighting effects using single LED technology also represent further highlights. As regards the issue of data security, NOVOMATIC is increasingly relying on physical random number generators.

Linked Progressive Jackpots were continued and expanded. In the US, the successor family *THUNDER* CASH[™] X was launched and additionally more games were added to the MONEY PARTY[™] family. The successful series was also continued in

Europe with the NOVO LINE™ CASH CONNECTION™ Edition 3. In addition to Edition 4 (for both 2-monitor and Curve devices), Gaminator® MY CASH Edition 2 was also established for the Coolfire™ platform.

In-house and affiliated hardware and software development teams in Austria, Germany, the UK, the Netherlands, Spain, Serbia, Russia, Argentina, Canada and Poland, among others, are behind the developments, which are also being given additional and continuous impetus from exclusive partnerships with developers in Slovenia, Greece, the USA and Australia. Protecting intellectual property is particularly important in research and development activities. The company had about 5,000 registered IP trademark rights at the end of 2022 and more than 100 applications are generally added each year.

Research and Development was restructured in 2022, and new product lines introduced. This process has been fully integrated into both the IMS system and the ICS system. By establishing control variables within R&D, it will be possible to react more quickly to any market changes in the future. NOVOMATIC now has a fully ISO-certified Research & Development division.

NOVOMATIC creates over 200 new game variants every year in its efforts to develop new products and derivations thereof. The NOVOMATIC Software Development Kit (novoSDK) enables third-party games created using novoSDK to be integrated. NOVOMATIC's extensive gaming portfolio is also growing steadily thanks to the fact that many companies around the world are now using the novoSDK.



GAMES & GAMING MACHINES

In a year that marked a return to normality in the gaming industry, NOVOMATIC presented trend-setting gaming technology solutions for the different segments of the international product portfolio with a series of new product launches.

Right at the beginning of the year, the management of NOVOMATIC AG was faced with a difficult decision: Due to the still tense COVID situation in Great Britain and throughout Europe and after extensive analysis and risk assessment, the planned participation in the gaming show ICE Totally Gaming 2022 in London was finally abandoned. This step was preceded by numerous cancellations from other major international trade show participants as well as in-depth discussions with the event organiser. In the following months, NOVOMATIC focused on numerous smaller trade shows and international industry events as well as on continued intensive development work on new gaming technology products and solutions. Already in March, one result of these efforts was presented under the motto *Gaming beyond X-pectations:* The brand new cabinet for the international casino markets, *DIAMOND* X^{TM} 2.32. An exceptional achievement in cabinet design, the *DIAMOND* X^{TM} scores with a clear design language and provides a new impetus on the gaming floor while presenting NOVOMATIC's market-leading gaming portfolio in an outstanding manner. The most striking visual features of the new *DIAMOND* X^{TM} 2.32 are the facelift of the grill on the front door and the indirect lighting concept in the form of an LED silhouette for the game-synchronised colour effects. The main monitors are two large 32-inch full HD screens with PCAP touch on the bottom game screen as well as a smoothly integrated topper for maximum progressives support as well as top visibility on the gaming floor. As a result, the *DIAMOND XTM 2.32* is an exceptionally elegant dualscreen machine, featuring a *Black Metro* finish and exquisite LED silhouette – ready for all requirements of modern gaming operations, with premium components, easy integration of player tracking systems and full compatibility with standard protocols.

The new cabinet was subsequently presented at numerous trade shows with the new Linked Progressive mix *NOVO LINETM CASH CONNECTIONTM Edition 3*, alongside other new content. This game mix builds on the continued success and popularity of the Linked multi-game concept of the *CASH CONNECTIONTM*, delivering it its Edition 3 an expanded selection of 13 exciting titles, each with the popular *LOCK 'N' WIN* jackpot feature.

In August, NOVOMATIC launched the second cabinet version, *DIAMOND* X^{TM} 1.55J – available exclusively with the *XTENSION LINK*TM for the international markets. In what turned out a very successful premiere, this impressive single-screen version of the *DIAMOND* X^{TM} series was the first NOVOMATIC cabinet incorporating a J-curved screen.

In the Electronic Table Games (ETG) segment, NOVOMATIC received great news from Asia in August. At the *Global Gaming Awards 2022 Asia*, NOVOMATIC's proven ETG solution Novo *Unity*TM *II* won first place in the *Table Game of the Year* category. The *Novo Unity*TM *II* products are very popular in Asia, with large arena installations in markets such as Cambodia and Malaysia. The system offers a wide range of options that allow for a high degree of customisation to meet specific operator requirements – both in terms of system infrastructure and game presentation. With integration into a WAN architecture, connectivity of video slots, innovative side bets and jackpots as well as popular games such as the new *Lucky Lady's*TM *Roulette* and *Going For Gold*TM, *Novo Unity*TM *II* is a safe bet for operators and a favourite with guests.

In October, the international gaming industry's attention turned to Las Vegas and the largest US industry trade show, G2E. Visitors to the NOVOMATIC booth in Las Vegas discovered first-class products and compelling solutions for the various segments of the US and international gaming markets: Dedicated US Class III and VLT/VGT products, international casino slots and jackpots, ETGs, sports betting terminals, casino management and promotional systems, as well as online gaming solutions and complementary services. The biggest news on the NOVOMATIC stand was the US launch of the *DIAMOND* X^{TM} cabinet series, as well as new developments in the Linked Progressives segment with the *Candelas De Los Muertos*TM series and the *THUNDER CASH* X^{TM} Link: Señorita Suerte and Señor Muerte provide colourful Mexican-style entertainment with exciting game variations. The *MONEY PARTY*TM Link with titles *Fruity Fruity* and *Juicy Juicy* has already proven to be a great success for NOVOMATIC Americas. At G2E, the *MONEY PARTY*TM Link featured new titles such as *Yummy Yummy* and *Roaring Forties*TM, as well as *Sizzling Hot*TM and *Ultra Hot*TM for the high denomination segment.

A pioneer in sports betting self-service terminals, NOVOMATIC Americas is the undisputed leader in kiosk hardware with an ever-growing market share of more than 1,200 machines across North America. The table-top terminal NOVOMATIC ActionBook™ Compact and the multi-screen version NOVOMATIC ActionBook™ Plus offer fast response times and a user-friendly touch-monitor betting experience and were on display at G2E with all the latest features.

Meanwhile, Ainsworth's award-winning *Historical Horse Racing (HHR)* system continues to grow in North America with more than 2,500 terminals and over 100 titles. The system was already active in six US markets during the reporting period: Kentucky, New Hampshire, Wyoming, Louisiana, Virginia and Alabama. The sale of 400 HHR machines to Kentucky Downs was one of the highlights of the year, and newly passed HHR legislation in Kansas and continued expansion in New Hampshire and Louisiana are expected to provide additional placement opportunities in this highvalue market.

Ainsworth's High Denomination games also continue to enjoy success in the North American market with titles such as *Thunder Cash*TM, *Eagle Bucks*TM and *Mustang Money* 2TM regularly appearing in industry-wide performance rankings. For the low denomination segment, Ainsworth has also unveiled three titles, first launched in the *A-STAR*TM *Curve* cabinet in Australia, which are performing well above average in the region: *Treasure Spirits*TM, *Cash Stacks Gold*TM *and Ultra Shot*TM. Furthermore, with the expansion of the *Multi Win*TM brand throughout Latin America, Ainsworth is demonstrating its strong position in the multi-game segment in this important region.

OMNI-CHANNEL GAMING ENTERTAINMENT

Greentube, the NOVOMATIC Digital Gaming and Entertainment division, enjoyed a strong year, with new product launches and significant geographical expansion. While game development remains at the company's core, Greentube also offers premium omni-channel technology, ensuring all customers are offered a unique gaming experience.

Greentube (GT) is a leading full-service provider in the online sector, with games development being at the core. The business is currently active in seven main operational business segments for B2B and B2C:

B2B:

- 1. Development and distribution of a diversified portfolio of gaming content and gaming platform solutions for B2B clients
- 2. Operation of online social gaming for B2B operators of land-based casinos in the US and Australia
- 3. B2B operation of server-based omni-channel gaming solutions including on land-based terminals

B2C:

- 4. Operation of real-money online casinos in regulated markets where NOVOMATIC has a strong land-based presence
- 5. Operation of social skill games and gaming apps
- 6. Operation of multi-channel sports betting solutions
- 7. Operation of casual games

During the year, Greentube has strengthened its subsidiaries around the globe, including in emerging key markets, such as the Netherlands and the US. The company has also made two acquisitions to enhance its omni-channel strategy: Present Creative (now Greentube US) and Admiral Sport in Italy. Through its subsidiaries, Greentube has unrivalled local knowledge and expertise that ensures the content it develops meets the needs of regional player preferences.

Known for its diverse and strong games portfolio, Greentube-owned studios continued to produce several high performing titles in 2022, including new additions to the popular *Cash Connection*TM and *10 Win Ways*TM series. These innovative, popular games are distributed via the company's multiple B2B and B2C channels, ensuring a wide reach in numerous regulated markets. Greentube fully complies with all gaming laws, regulations and technical standards in the markets where it operates. The company holds online casino and sports betting licences, as well as technology supplier licences or certifications, in a growing number of gaming jurisdictions. In 2022, the company strengthened its presence in existing markets such Italy, Germany and Switzerland.

Importantly, it also continued its growth trajectory in the lucrative North American region, gaining licences in in the U.S. states Michigan and Ontario. Games developed specifically for players in North America have performed well with local audiences including *Diamond Cash™: Mighty Elephant, Diamond Cash™: Mighty Sevens* and *Diamond Cash™: Oasis Riches. Diamond Cash™: Mighty Elephant* won the *Best New Game of the Year* category at the prestigious EGR North America Awards 2022, testament to the appeal of Greentube's content in the region.

GT is currently present in 31 regulated markets in Europe, North America & Latin America and could see growth to around 200 business customers in 2022, serving over 10 million active users with Greentube content, among others.

Greentube-operated online casino brands StarVegas, Stargames, Admiral and Fenikss had a successful year 2022 with a focus on Europe's largest and NOVOMATIC's strongest land-based markets: Germany, Italy, Switzerland, UK, Spain, Romania and Latvia. Additionally, the Admiralbet Brand has been acquired in Italy.

In the social gaming segment, Greentube Pro is one of the pioneers in the US market, offering operators a premium marketing solution that enables global land-based casinos to stay connected with their players by engaging them with the brand through online social casino gaming.



Greentube uses its state-of-the-art omni-channel server-based gaming solution *Plurius*[™] to combine the business segments of online and land-based gaming and provides customers with a tailormade gaming portfolio. *Plurius*[™] allows for gaming operation on a variety of end devices, including desktop computers, smartphones, tablets and electronic gaming terminals in a distributed network. In 2022, Greentube and its subsidiary Greentube Luxembourg received supplier certification from the World Lottery Association (WLA) for *Plurius*[™], enabling it to strike new partnerships with WLA members, comprising the world's leading lottery operators.

Looking ahead, 2023 will be a very exciting year for Greentube with the continued rollout of Greentube Mynt, a new tech stack that represents a true revolution in technology and gamification. It delivers a state-of-the-art RGS (Remote Gaming Server) with next-level games and engagement features, providing a foundation for a complete games entertainment solution of the future with which to maximise player engagement and retention.

Greentube Mynt features worldwide access to trend-setting games for Greentube partners. This means delivering games that are truly innovative, with both international and local games enabling operators to make their mark. The engagement features equip partners with a rich offering of various meta-retention tools for a fully enhanced gaming experience, while a state-of-the-art microservices platform provides a secure, reliable, robust and scalable framework, along with carefully designed tool support.

Greentube Mynt Create is the next-gen Games Development Kit (GDK) enabling cutting edge games to be developed by over 15 games studio partners, worldwide. The GDK facilitates rapid speed-to-market for content creation and delivery, allowing access to a wide variety of innovative titles.

The platform has been designed from the ground up with platform gamification and player retention tools in mind across multiple games. Player retention tools are presented as a pre-installed in-game widget with overlay functionality, limiting the amount of integration work, while a full-blown backend ensures an easy pre-configuration of end-player promotional campaigns and campaign tracking.

The launch of Mynt is another example of Greentube doing what it does best – using its vast heritage and deep industry knowledge to provide fresh, entertaining and technologydriven gaming experiences for audiences around the world.

OPERATIONS

NOVOMATIC's gaming operations were able to resume in full and see significant increases in revenues during the fiscal year as the pandemic subsided.

External revenues in the Gaming Operations segment amounted to EUR 1,785.5 million in the fiscal year, representing an increase of 72.7% and which made it possible to return to or even exceed pre-pandemic revenue levels. The Gaming Operations segment comprises some 2,100 self-operated locations, covering slot arcades, casinos, sports betting outlets, and bingo halls. This segment also includes Group activities in the areas of online and mobile gaming as well as sports betting, to the extent this relates to the B2C area.

The past fiscal year saw significantly higher revenues compared with the 2021 fiscal year as a result of the prolonged waves of restrictive measures attributable to the pandemic and the associated lockdowns, which were frequent occurrences in many jurisdictions. The largest increase in revenues was attributable to the item automated gaming machine revenues, which rose by EUR 643.3 million and represented an increase of 91.9%. Betting revenues also saw an increase of 55.4% to EUR 258.6 million.


In the 2022 reporting year, restrictive measures to curb the spread of COVID-19 remained only in isolated markets such as Germany, the Netherlands and Latvia at the beginning of the year. Having gradually increased in the first half of 2022, business activity first showed signs of normalizing during the year under review before going on to exceed that of 2019, the last year before the COVID-19 pandemic, with the largest increase in revenues being recorded in Germany, Austria, Eastern Europe, the UK and Italy.

The four largest gaming markets in Europe also saw a positive growth trend: In Spain, the expansion strategy was continued through organic growth and acquisitions. In Germany, there was a rapid recovery once the restrictive measures were lifted. This also related to the Group-run casinos, including the long-established Spielbank Berlin, one of the highestrevenue live game casinos in Germany. NOVOMATIC continued to successively expand its market position in the UK with targeted site openings. Automated gaming machine revenues already exceeded the figures for the same period in 2019 at the beginning of the year under review – not least due to seven newly opened locations. In total, the operating companies generated revenues of EUR 260.3 million (+83.1%).

In November 2022, one of the largest transactions in NOVOMATIC's history was completed with the acquisition of a majority stake in the HBG Group in Italy. HBG Gaming is one of the leading operators on the Italian market and is active both as a concessionaire of VLTs and AWPs, as well as in the segments of online gaming, sports betting and the operation of bingo sites. This acquisition made NOVOMATIC one of the largest concessionaires in this important gaming market. Revenues of all Italian Group Operations companies amounted to EUR 197.4 million in 2022 (+64.0%).

The Eastern Europe region also generated EUR 127.6 million higher revenues in the Gaming Operations segment in the reporting period (EUR 304.0 million, +72.4%). The acquisition of around 51% of the shares in Grand Casino d.o.o., one of a total of two live gaming casinos in the Serbian capital of Belgrade, was completed in the fourth quarter of 2022. This is the first time that NOVOMATIC will offer live gaming in Serbia and can further increase its presence and market share in the South-East European market.

As an operator of international gaming venues, responsible gaming is always a top priority for NOVOMATIC throughout the Group. For this reason, not only NOVOMATIC AG itself, but also its 16 highest-revenue subsidiaries for example in Austria, Germany, the UK, the Netherlands and, since 2022, also in the core markets of Italy and Spain have been certified in accordance with the internationally recognized player and youth protection standard of the Global Gaming Guidance Group (G4). The certifications are proof of the company's strong commitment to responsible gaming.



35



SPORTS BETTING

NOVOMATIC Sports Betting Solutions GmbH (NSBS) combines all of NOVOMATIC's sports betting activities in the international B2B segment. The portfolio is strong with innovative, state-of-the-art sports betting solutions.

NOVOMATIC Sports Betting Solutions offers international sports betting operators professional and comprehensive omni-channel solutions from a single source. These include management of an unlimited number of Self-Service Betting Terminals (SSBTs) and checkouts in the terrestrial segment, as well as secure online and mobile sports betting solutions via responsive web design and platform independent applications.

Operators benefit from the scalable solutions adjusted for their specific market as well as individual customer requirements, which make their mark through excellent ease of use. NSBS also delivers a powerful module for comprehensive sports betting offered in various currencies and languages including an excellent reporting system, which can be easily and quickly integrated into all common payment systems, and also helps the provider with product-specific expertise and first-rate advice. From market observation and analysis to selection and configuration of suitable hardware and software systems, and including operational training, professional 24/7 customer service, and support for all marketing activities, NSBS is a reliable partner.

NOVOMATIC has a presence in international markets such as Austria, Germany, Italy, Spain, Romania, Montenegro, and Serbia with various brands and market-specific sports betting offers both as an operator of betting shops and with its own sports betting areas in casinos.

As the Austrian market leader, ADMIRAL Sportwetten offers an extensive range of betting offers, providing customers with attractive online and mobile access in addition to around 2,200 self-service betting terminals and around 330 cash desks in over 200 branches throughout Austria.

Since being established over 30 years ago, ADMIRAL has remained true to its corporate philosophy of "creating trust through bookmaking competence, payout security and relia*bility"* and demonstrates itself as being a competent provider of sports betting services. ADMIRAL Sportwetten has since been able to acquire a share of more than 50% in its domestic market, thereby becoming the clear number one within the Austrian sports betting facilities business. The betting specialist's recipe for success is based on an innovative range of betting offers and the latest technology in an inviting caféstyle setting.

NOVO INTERACTIVE (formerly ADMIRAL Sportwetten) has been operating in Germany since 2014 and offers online sports betting on the website sports.admiralbet.de. NOVO INTERACTIVE's license to offer sports betting in Germany was extended until December 31, 2024 when the German State Treaty on Gaming came into force. In keeping with licensing conditions, NOVO INTERACTIVE offers betting in compliance with German law, including a comprehensive system for the protection of players and minors.

The company is continuing its international strategy of expansion as well as planning to build on its already strong position in Europe and to expand NOVOMATIC's sports betting activities in the USA. The betting systems are updated on an ongoing basis to adapt them to regional requirements, in doing so offering customers the most attractive betting experience possible.

REGULATORY ENVIRONMENT

Ever since being founded in 1980, NOVOMATIC's top priority has been to only offer products and services in regulated markets with clear regulatory and legal frameworks. Internationally secure and continuous growth is thereby ensured.

The gaming industry's highly dynamic international regulatory environment requires providers to continuously develop their products and services and adapt to new framework conditions, especially as a result of ever-changing legislation, particularly in the areas of money laundering prevention, and player and youth protection.

Within the single European market, gaming remains the only market segment for which the regulations have still not been harmonized among the member states. As a leading technology provider, NOVOMATIC demands modern and uniform technical framework conditions for market participants in Europe, not only for the classic casino and slot machine segment, but also for the online sector.

The underlying conditions for NOVOMATIC's business activities include clear legal frameworks, systematic and coherent gaming legislation, clear and transparent licensing processes, as well as implementing player and youth protection measures in accordance with scientific and appropriate market measures. In addition, taking measures to combat crime, such as taking clear action against illegal gaming activities and preventing money laundering, also forms one of the international Group's fundamental principles. Excessive regulation that does not conform with the market or unsuitable taxation, such as gradual tax increases and those specifically related to gaming and betting, can have negative effects. Experience clearly shows that excessive taxation or even total bans on gaming simply encourage illegal operations; operations which are not monitored and which provide no protection for players and minors.

National and international tenders in various segments of the gaming sector are regularly sources of new market opportunities for NOVOMATIC. In this context, regulated gaming operators must be able to rely on the relevant authorities conducting tenders for gaming services in a transparent, legally compliant and expeditious manner so as to ensure applicants have legal certainty. Particularly from the perspective of protection of players and minors, and also for the legal interests of market participants, it is therefore necessary that licensing procedures are carried out quickly and in accordance with the law.

The global coronavirus pandemic also had a material impact on the regulatory environment, regulatory closures of terrestrial gaming operations around the world shifted gaming demand to other segments, particularly online. In many jurisdictions around the world, the new market situation - especially in the online segment - prompted a rapid response and the introduction of regulated market liberalization. However, experience also shows - such as due to the very strict legal framework in the regulated online sector in Germany that the rules are very challenging for the regulated operators and that illegal gaming has not yet been fully eradicated. Legal uncertainties continue to plague the transitional phase and it remains to be seen whether the new set of regulations for Germany will in fact have the desired effect. In addition to NOVOMATIC's existing activities, dynamic developments in the sports betting and online markets are opening up new market opportunities as a result of these new regulatory approaches, which are being evaluated on an ongoing basis and even being harnessed in some cases.

NOVOMATIC is therefore taking important steps in its efforts to consistently pursue its international growth strategy and is also already licensed in the USA in many states with the strictest regulatory frameworks, including Nevada. This is why, for example, it is only possible to transfer shares in NOVOMATIC with the approval of various regulatory authorities, in particular those in the USA.



In addition to NOVOMATIC's global alignment, the primary objective remains to expand or maintain its market leadership in the core markets of Europe, and to address the ongoing, non-harmonized, regulatory changes and the associated challenges. Antitrust law is also another relevant regulatory area for NOVOMATIC because of its leading market position in numerous countries. In strict compliance with these laws, NOVOMATIC notifies relevant antitrust authorities of any transactions, if legally required to do so.

RESPONSIBILITY

We are sustainable. We are NOVOMATIC.

NOVOMATIC NON-FINANCIAL REPORT

- 42 Corporate Responsibility Management
- 58 Responsible Entertainment
- 70 Always Compliant
- 80 Enjoy Working with Us
- 92 Going Green
- 101 Active in the Community
- 112 Statement by the Executive Board
- 113 GRI-, SDG-, UNGC- and NaDiVeG-Index
- 122 Independent Audit Report



NON-FINANCIAL MANAGEMENT

NOVOMATIC is committed to transparency and regularly engages in a dialog with its stakeholders to provide information on the further development of key ESG issues and, conversely, to receive valuable input.

The Environmental, Social & Governance (ESG)-management at NOVOMATIC is based on five strategic pillars. Structured development, management and performance measurement are ensured by comprehensive corporate responsibility principles (CR strategy and CR principles), Group guidelines, a Group-wide key performance indicator system and the active involvement of stakeholders.

Positive change and measurable progress in the relevant social, societal and environmental areas of action are crucial to being perceived as a responsible company today. How ESG aspects are managed in the company is continuously being developed to ensure long-term, sustainable corporate success.

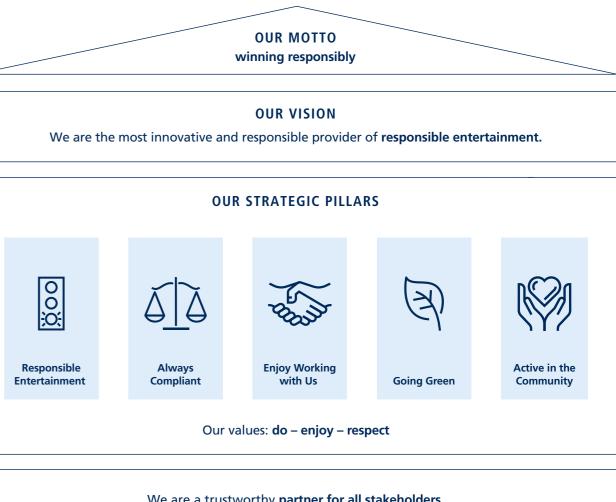
The added value of ESG can therefore be measured in terms of business success. Key success factors in this context include ensuring legal certainty, obtaining and securing licenses, attractiveness as an employer and as an investment, access to financing, cost reduction through resource efficiency, reduction of accidents and sick days, securing know-how and building long-term relationships with customers, business partners and stakeholders.

Strategic Fields of Action

"Winning Responsibly" (success can only be achieved by assuming responsibility) is at the heart of NOVOMATIC's ESG activities as our conviction.

Our vision is to become the most innovative and most responsible provider of responsible entertainment in the world. The five strategic action areas "Responsible Entertainment", "Always Compliant", "Enjoy Working with Us", "Going Green" and "Active in the Community" form the pillars of this vision.

NOVOMATIC's CR & ESG Strategic House





(R) GRI 2-23, 2-29

ESG as a Value Driver at NOVOMATIC

 $\mathbf{\nabla}$

REDUCE COSTS & RISKS Energy efficiency

Resource efficiency Waste and waste water prevention Accident prevention Reducing sick leave days

SECURE MARKET POSITION Securing licenses Legal certainty Attractiveness as an employer and as an investment Securing know-how Long-term relationship with stakeholders

Company values "do - enjoy - respect" are taken into account for all activities. The foundation for this is the trust and support of all stakeholders of the company.

Group Corporate Responsibility (CR) & Sustainability defines Group-wide principles of action together with representatives of the subsidiaries by means of targets and measures so that the company can develop in line with this vision. CR development is managed and communicated to stakeholders by means of meaningful and measurable key performance indicators (KPIs).

Strategic fields of action	Material topics	Action principles	Control indicators	Strategic Objective
Responsible Entertainment	 Player Protection and Gaming Addiction Prevention Responsible Marketing 	 NOVOMATIC offers responsible entertainment, and ensures that our products and services are used conscientiously. NOVOMATIC ensures that our employees are well trained in player protection and pay close attention to identifying problematic behavior and act accordingly. NOVOMATIC prevents minors and other vulnerable groups from using its products or services. 	 Degree of implementation for Responsible Entertainment (RE) measures RE certifications within the Group Implementation of the RE Group policy 	 Prevent problemate Obtain and maintation of Implementation of at standard
Always Compliant	 Corruption & Money Laundering Prevention Data Protection Avoiding Abusive Product Consumption Supplier Responsibility Human rights Fair Competition & Public Affairs 	 NOVOMATIC implements systems that support compliance with legal requirements and acts in accordance with the standards set out in the Code of Conduct. Everyone at NOVOMATIC is required to make every effort to prevent any and all criminal behavior within the company. NOVOMATIC ensures that Group customers' and stakeholders' data protection rights are always taken care of. 	 Degree of implementation of training on Code of Conduct and corporate guidelines Reported violations of legal requirements, Code of Conduct and corporate policies 	 100% of Group su Code of Conduct Prevent corruption Protection of personal
Enjoy Working with Us	 Training and Further Education Occupational Safety & Employee Health Employee Diversity & Equality Innovation 	 NOVOMATIC supports employee development and offers training and continued education opportunities. NOVOMATIC considers its employees an important source of innovation to be specifically encouraged. NOVOMATIC values the diversity of its staff and stakeholders and treats all of them equally. NOVOMATIC creates safe and healthy working conditions in order to avoid accidents and illness. 	 Proportion of women overall and in management positions Proportion of employee terminations Sick leave rate Accident rate Training and further education hours per employee 	 Positioning in the Create a safe and innovation Continuous reduct
Going Green	 Energy & Emissions Resource Use & Waste Reduction 	 NOVOMATIC minimizes its environmental footprint through efficient handling of energy and resources, as well as by reducing the waste and emissions that it produces. NOVOMATIC strives to make positive contributions to environmental protection using both production and operational measures. 	 Energy consumption in MWh CO₂ equivalent emissions in tons Water consumption in m³ of waste in tons 	 Continuous reduct Scope 2 and Scope Continuous increa Continuous reduct generated Contribution to er operational segme Evaluation of the particular
Active in the Community	 Sponsorship Activities and Partnerships Donations and Volunteer Work 	 NOVOMATIC makes an important contribution to society through sponsorships, donations and volunteering. NOVOMATIC sees itself as an active and responsible member of society, investing in the community. NOVOMATIC fosters valuable partnerships and sustainable initiatives. 	 Social effect of sponsoring activities, donations, and volunteer work 	Sustainable contril donations, and voi

(R) GRI 2-23, 2-24, 3-2

- natic gaming and protect vulnerable groups ntain licenses using RE measures
- of RE Group policy in 100% of Group companies
- at least 70% of Group sales revenue to G4 player protection
- subsidiaries comply with legal requirements and the t
- ion and money laundering
- ersonal data belonging to customers and other stakeholders

he market as an attractive employer nd healthy work environment that supports diversity and

- uction of accident rate and 0 deaths
- uction of absolute and relative energy use as well as Scope 1,
- pe 3 CO₂ emissions
- ease in electricity from renewable sources
- uction of absolute and relative water consumption and waste
- environmental protection in the manufacturing and ments
- ne necessary measures according to EU taxonomy
- tribution to social responsibility via sponsorship activities, volunteer work.

The Business Model of the NOVOMATIC AG Group

STAKEHOLDERS

External stakeholders:

customers, business partners, political bodies and authorities, industry experts and representatives, trade associations, investors and financial institutions, media, sponsoring and donation partners, training institutions, player protection and therapy institutions, NGOs (not focused on player protection), experts in the area of social responsibility.

BUSINESS ASSETS USED EVERY DAY

WE CREATE GAMING GAMING Financial **OPERATIONS** TECHNOLOGY • Economic success for investors and owner Location selection Market analysis, • Local and international tax payments & management Design, Company value **B2B PRODUCTS B2C PRODUCTS** Development License partners Content Stationary • Employee wages applications Licensing (games, platforms, Gastronomy technical software, Lottery Non-financial access& casino Marketing (VLT/online) Production. • Entertainment value (products) Sports betting Assembly management systems) Jobs created Gaming Player • Trained employees Hardware • Cash Gaming protection Marketing (machines. region (sales, rentals) equipment) Online Service, Online Gaming Maintenance Furnishing Mobile Gaming volunteer work) Service, (casino furnishings, Social Gaming Security Maintenance furniture) • Fight against illegal gaming (facilities, IT) • Fair competition Refurbishment **ADDITIONAL INPUTS IMPACTS WE SEEK TO AVOID** Software and hardware Problematic player behavior • Resource consumption e.g.: water, Logistics services

Internal stakeholders:

Owners,

Management,

Employees

- Missuse of products
- Accidents at work
- Negative health effects
- Discrimination and unequal treatment
- Corruption and breach of legal provisions

energy, raw materials

- Waste e.g.: hazardous and non-hazardous waste
- Emissions e.g.: direct and indirect emissions caused by energy consumption and transport

OUR SUPPLY CHAIN:

- Long-term partnerships
- Follows code of conduct and laws
- Wares and services following international standards

POSITIVE OUTPUTS

- Income for suppliers and business
- Strengthening innovation in the
- Support for charitable initiatives (sponsoring activities, donations,
- Safety (for customers and employees)

- Infrastructure and locations
- Security services
- Catering products

(R) GRI 2-6, 2-29, 3-1

· Equity and debt, trust from investors

Production capital

INPUTS

WE NEED

Financial capital

• Infrastructure, systems, machines, semi-finished and finished parts, commodities (metal, wood, plastic, paint etc.)

Human capital

• Employee competence and performance, attractiveness as an employer

Intellectual capital

• Intellectual property rights (patents), software, innovative employees, organizational structures

Natural capital

• Energy, water, commodities

Social capital

• Customer trust, licenses provided by authorities, partnerships with business partners and suppliers, stakeholder support for business activities, image, brand value

Dialog with Stakeholders

The active involvement of stakeholders is of key importance for the company's success, meaning that having a transparent and open dialog with all company stakeholders is a central element of NOVOMATIC's CR and ESG activities. Stakeholders include any and all natural persons and legal entities who are affected in some way by the company's activities or who themselves exert an influence on NOVOMATIC.

A comprehensive evaluation process identified key stakeholders and then captured and assessed their perspectives, expectations and priorities as regards ESG issues. The results of this process were then used to identify and evaluate the most significant non-financial fields of action and visualized in the materiality matrix. The needs of the stakeholders are compared with the company's own activities as part of a regular dialog.

NOVOMATIC communicates with its stakeholders across a variety of channels, for example direct conversation, working groups, workshops, at events, through reports, the Intranet, via the website, and social media. Of course, every NOVOMATIC subsidiary is involved in direct dialog with its stakeholders.

NOVOMATIC is aware that not all stakeholders share its perspective, and that there are some critical elements. Transparency is therefore an important corporate value that helps maintain an open and constructive dialog.

GRI) GRI 2-12, 2-29

47

The following summary is a list of different types of information, dialog, and direct cooperation with the company's stakeholders:

Information	Dialogs	Participation
Create transparency, provide information	Open exchange, listening and learning	Active involvement, realization of projects
 Website: www.novomatic.com/cr Annual Group reporting: in accordance with the standards of the Global Reporting Initiative (GRI), the Austrian Sustainability and Diversity Improvement Act (NaDiVeG) and the EU Taxonomy Regulation Annual Communication on Progress (CoP) for UN Global Compact Additional local non-financial information and communication via subsidiaries Regular reporting to regulatory bodies and the Supervisory Board Intranet news for employees 	 Personal talks with relevant stakeholders and specialists Participation in international expert conferences Dialog on ESG issues with investors and banks NOVOMATIC Stakeholder Forum (planned again for 2023) Dialog on ESG issues with employ- ees as part of NOVOWelcome Days and the NOVOCompany Days. Online workshops with ESG experts from the subsidiaries Trade fair appearances, employee and customer events 	 Partnerships in the area of addiction prevention, science and research, social affairs, and long-term financial support for addiction therapy centers Proactive dialog and continued development with the industry in committees on CR, ESG, and in particular player protection issues as part of the industry associations EUROMAT (Europe) and AGA (USA). Active dialog and cooperation with local topic-specific platforms and interest groups CR Board meetings for ongoing coordination within the NOVOMATIC AG Group

NOVOMATIC is a member or supporter of numerous initiatives as well as interest groups and industry associations. The following memberships reflect NOVOMATIC's broad experience on a variety of issues, such as protection of players and minors, both within and outside of the industry, and allow the company to share its expertise with other corporations here.

NOVOMATIC Company	Interest groups (excerpt) Relevant local chambers of commerce, industry an CR, ESG and Responsible Entertainment association
Group-wide	American Gaming Association (AGA), Socia European Gaming and Amusement Federat United Nations Global Compact (UNGC)
Austria	FEEI, National Council on Problem Gamblin Public Relations Association Austria (PRVA), ment, C.I.R.A., Federation of Austrian Indus
Germany	Arbeitsgemeinschaft City e. V., Automaten- / Schleswig-Holstein, Berlin Partner für Wirt DAW, DOCV, DSWV, FORUM der Automaten Hessischer Münzautomaten-Verband e.V., II land e.V., VBKI, VDAI, ZIRP
Italy	Associazione Concessionari di Giochi Pubbli (AIAS), Assoziazione Italiana Coporate Trav (ASTRO), Astro4her, Confesercenti della Lor Comprensorio Cesenate, Confindustria, E.C Tabaccai Fit, Services Appliances for Public I
United Kingdom	British Amusement Catering Trade Associat The Bingo Association, Gambling Business G
Spain	Asociación de Empresarios de Salas de Jueg Empresarios de Salones de Juego y Recreati Club de Convergentes, Plataforma del Jueg
The Netherlands	CMK commission VAN, Gaming in Holland F Sectie exploitanten horeca (SEH)
Romania	ROMSLOT – Asociatia Organizatorilor de Sl
Serbia	Chamber of Commerce and Industry of Serl
North Macedonia	Association of organizers of games of chan Macedonian Economic Chamber (SKM)
Bosnia and Herzegovina	Union of organizers of games of chance of
Poland	Polish Committee for Standardization (Pols
Australia	Australia Hotels Association (AHA), Club Ma Gaming Technologies Association (GTA)
USA	Association of Gaming Equipment Manuface Illinois Gaming Machine Operators Associate North American Association of State and Pre Association (PAVGA)
Latvia	Latvian Association of Gaming Business (LSI Latvian Interactive Gambling Association (L
Estonia	Estonian Chamber of Commerce and Indust
Africa	South African Gaming Manufacturers Assoc
Lithuania	Asociacija EEPA, Association of Responsible
Online	FHRD, iGaming Idol, International Social Ga

GRI) GRI 2-28

and business associations, ions

al Responsibility Gaming Standard Association (GSA), tion (EUROMAT), Responsible Gambling Collaborative,

ng, Austrian Sports Betting Association (OSWV), Playfair code,), respACT – austrian business council for sustainable developistries, Chamber of Commerce

-Verband von Baden-Württemberg / Bayern / Rheinland-Pfalz tschaft und Technologie GmbH, BUPRIS, BVMW, DAGV, DAV, enunternehmer e.V., Hamburger Automaten Verband e.V., IHK, Verband der Automatenkaufleute Berlin und Ostdeutsch-

lici (ACADI), Associazione Italiana Ambiente e Sicurezza vel Mobility Manager (AITMM), Assotrattenimento 2007 mbardia, Confesercenti del Trentino, Confcommercio del CO.M.A.P, Exercisers Public Games (EGP), Federazione Italiana Recreational Attractions (SAPAR), Sustainability Managers

tion (BACTA), Betting & Gaming Council (BGC), Group (GBG)

go de Castilla y León (SAJUCAL), Asociación Española de tivos (ANESAR), Asociación Nacional de Casinos (AECJ), go Sostenible

Plattform, Sectie amusementscentra (SAC),

loturi

bia (CCIS)

nce (APIS), Macedonian Business Confederation (BCM),

f Republika Srpska

ski Komitet Normalizacyjny – PKN)

lanagers Association (CMAA), Clubs NSW, Clubs QLD,

acturers (AGEM), Canadian Gaming Association (CGA), ation (IGMOA), National Indian Gaming Association (NIGA), Provincial Lotteries (NASPL), Pennsylvania Video Gaming

BA), Latvian Chamber of Commerce and Industry (LTRK), LIAB)

stry, Estonian Gaming Operator Association (EGOA)

ciation (SAGMA)

e Gambling Business (ALVA)

ames Association (ISGA), Malta Employers Association (MEA)

ESG Ratings

The ESG is designed as a clear, measurable, and transparent evaluation, similar to corporate financial rating evaluations, and has therefore become an important criterion for investors and financial decision makers. External ESG evaluations are becoming increasingly important, and as such NOVOMATIC remains in close contact regarding these issues with its investors, banks, and insurance companies.

The following agencies have rated NOVOMATIC AG during the reporting period.



Sustainalytics ESG Risk Rating

The renowned international ESG ratings agency Sustainalytics evaluated NOVOMATIC AG's ESG profile in 2021, judging it to have a "Low risk of material financial impacts driven by ESG factors." NOVOMATIC received a specific ESG risk rating of 17.9 points, thus occupying sixth place among 89 international gaming companies rated by Sustainalytics. www.sustainalytics.com



ISS ESG Corporate Rating

In 2022 the rating agency ISS ESG gave NOVOMATIC AG a high transparency level and a "C-" rating.

www.issgovernance.com/esg



V.E ESG Rating

Moody's ESG Solutions (formerly Vigeo Eiris) sees the company in 2022 ranked 22nd out of 39 in the European technology hardware peer group comparison for the period. V.E awarded high scores in the areas of corruption prevention and health & safety, among others. https://esg.moodys.io/



Sustainable Brand Rating Austria

In the Sustainable Brand Rating Austria 2022 of the European Brand Institutes, NOVOMATIC achieved an excellent fourth place and a AAA rating, valuable recognition for its commitment to sustainability.

https://www.europeanbrandinstitute.com

NOVOMATIC was also evaluated by MSCI according to certain ESG aspects.

Material Topics

Within NOVOMATIC's five strategic pillars, there are numerous fields of action in which NOVOMATIC assumes responsibility. These fields of action are included and prioritized in the materiality matrix. The timeliness of the materiality matrix is regularly evaluated and confirmed.

Compilation of all potentially relevant issues and fields of action using:

- Previously identified issues
- Industry and peer group analysis
- Workshop carried out with all Group department heads
- Workshop carried out with CR representatives from subsidiaries

EVALUATION OF ISSUES

Relevance for Stakeholders

- Online stakeholder survey
- Stakeholder forum

Company Impact

- Structured interviews with
- Structured interviews

experts • Industry impact analysis

• Feedback from consultants

MATERIALITY MATRIX

Includes all material issues that are priority

REALIZATION

Further development in the fields of action using measures at both the Group level and within the subsidiaries.

IDENTIFICATION OF RELEVANT ISSUES

Relevance to company business • Evaluation by Group department heads and the management

51

The following image of the materiality matrix shows those issues that are relevant from the point of view of stakeholders, on which NOVOMATIC's business activities have an impact, and that are important for the company's success. All of the topics presented are part of ESG management.

The Y axis shows the relevance of the ESG subjects as deemed by NOVOMATIC's external stakeholders (e.g., authorities, customers, partners, interest groups, opinion leaders, experts, etc.) The X axis shows the degree of positive or negative impacts that business activities have on each issue. The size of the circle shows the relevance of the issue for NOVOMATIC's business activity. The evaluation goes from 0 (not relevant/no impact) to 5 (very relevant/very large impact). The higher the relevance for the company's stakeholders and the impact of business activities, the higher it prioritizes the structured further development and improvement of its ESG performance in these areas. The image should therefore be read from the top right to the bottom left.

This report deals with all ESG issues identified as material, based on their priority within the materiality matrix and the availability of the information. Due to the interdisciplinary issue of the topic, local responsibility can be found in numerous places.

A process to re-evaluate the materiality matrix was started in 2022.

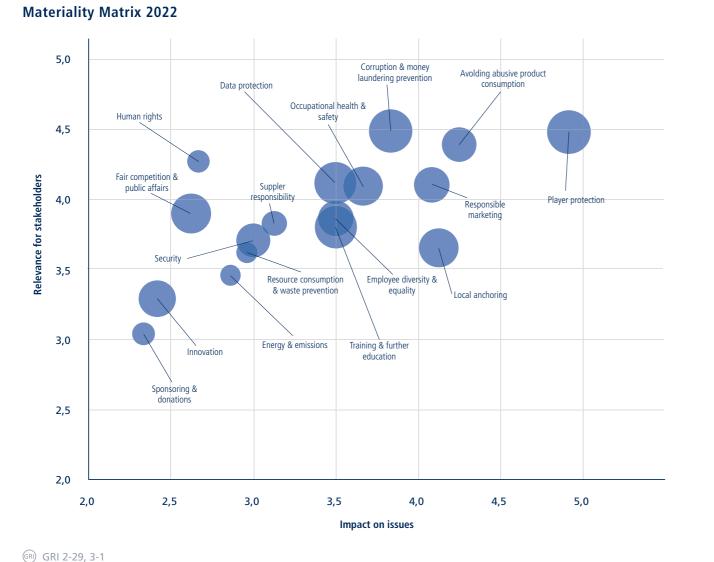
Anchoring Within the Organization

The **Group CR & Sustainability** department is responsible for strategic, structured and impact-oriented ESG management at NOVOMATIC, maintains regular dialog with stakeholders and reports directly to the Executive Board of NOVOMATIC AG.

The **CR Committee of the Supervisory Board** of NOVOMATIC AG, in which the Executive Board is also involved, meets several times a year. Their job is, in cooperation with Group CR & Sustainability Management, to identify strategic ESG issues, risks, and opportunities, and to present corresponding action proposals to the Executive Board.

In addition, the **Group CR Board**, consisting of representatives of the most important Group functions, operating units in Austria and internal experts on the respective ESG topics, also holds several meetings per year to support the further development and exchange on ESG-relevant topics in the Group.

CR-COMMITTEE



Consultation / monitoring implementation of guidelines / due diligence NOVOMATIC AG EXECUTIVE BOARD Reporting / Group guidelines / decision templates / active inclusion dealing with consequences Input from specialist Reporting / input from subsidiaries / implementation of CR guidelines departments GROUP CR-OFFICERS GROUP CR-BOARD (AT, DE, IT, UK, ES, NL, RO, RS, MK, AU, LV, US, PL, HU, ZA, BA, EE, LT, BG, ONLINE) Group department Contact partners for CR at subsidiaries representatives

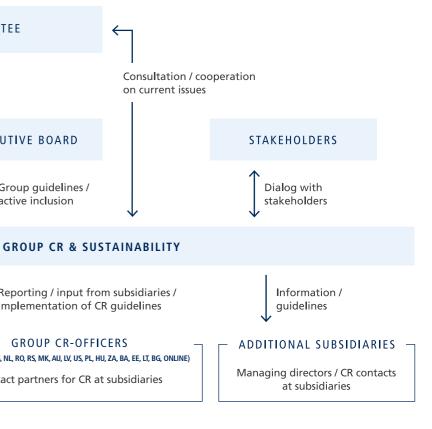
(R) GRI 2-9, 2-12, 2-13, 2-14, 2-17, 2-24, 2-29

52

The Board shares relevant information and presents and discusses suggestions on implementation. This ensures a high level of integration of ESG topics in all operative and supporting business units.

The major subsidiaries are integrated at the subsidiary level via international CR officers to achieve international coordination, control, and measurement of fields of action. Each officer within a subsidiary delivers ESG relevant information to headquarters, implements measures and projects, ensures guidelines are met, and maintains a dialog with local stakeholders. They engage regularly in team calls, international meetings, and a continuous exchange of information.

The members of the CR Committee and the Executive Board receive regular training on ESG topics.



Principles, Standards, Systems, and Certifications

In order to proactively manage performance progress and improvement on ESG subjects, as well as to proactively manage stakeholders, the company uses a series of relevant principles, standards, management systems, and certifications.

As a base for Group-wide ESG management, NOVOMATIC uses relevant standards and guidelines, such as the standards of the Global Reporting Initiative (GRI), the principles of the

UN Global Compact (UNGC), Sustainable Development Goals (SDG), the guidelines on non-financial reporting as published by the European Commission, the EU Taxonomy Regulation as well as the Austrian Sustainability and Diversity Improvement Act (NaDiVeG). The NOVOMATIC AG Group also uses a variety of standards and tools to manage ESG subjects across its numerous international production locations and operational subsidiaries.

💭 SDG 12.6

	ТооІ	Context	In use from
GRI	Global Reporting Initiative Standards (GRI)	Reporting standard with defined indicators to assess the environmental, economic and social performance of an organization.	2011
WE SUPPORT	United Nations Global Compact (UNGC) Principles	Company initiative founded in 2000 by UN General Secretary Kofi Annan, encompassing ten principles for responsible action.	2014
SUSTAINABLE DEVELOPMENT GOALS	United Nations Sustainable Development Goals (UN SDGs)	17 measurable sustainable goals adopted by the United Nations. NOVOMATIC uses these SDGs as a strategic guide, and provides information within the framework of this report.	2015
§	Austrian Law on the Improvement of Sustainability and Diversity (NaDiVeG)	Austrian law for implementing Directive 2014/95/EU on non-financial reporting within the European Union.	2017
ISO	Quality management standard ISO 9001	ISO 9001 is the globally recognized standard for the certification of quality management systems.	2005
ISO	Information security standard ISO 27001	ISO 27001 is a standard for managing information security within an organization.	2009
ISO	Environmental management standard ISO 14001	ISO 14001 is a standard for managing performance evaluations in regard to ecological aspects.	2014
ISO	Health and safety management standard ISO 45001	ISO 45001 is a standard for managing occupational health and safety within a company.	2014
G4	G4 player protection standard	G4 is the international standard for responsible gaming.	2019

United Nations Global Compact (UNGC) Principles

NOVOMATIC is committed to the ten United Nations Global Compact (UNGC) principles.

The NOVOMATIC AG Group Annual Report serves as Communication on Progress in line with the UNGC principles. This Communication on Progress is also available online on the United Nations Global Compact website.

(i) United Nations Global Compact – NOVOMATIC AG profile: www.unglobalcompact.org/what-is-gc/participants/36511



The EU Regulation on the Establishment of a Framework to Facilitate Sustainable Investment and Amending the Regulation (EU Taxonomy)

In June 2020, the Taxonomy Regulation (EU) 2020/852 was adopted at the European level. This stipulates that only economic activities that make a significant contribution to achieving environmental goals are classified as "green". At the same time, they must not significantly compromise other environmental goals. On April 21, 2021, the European Commission published the detailed requirements for economic activities that contribute to climate change mitigation and adaptation.

Sustainable Development Goals (SDGs):

NOVOMATIC AG supports the globally valid Sustainable Development Goals (SDGs) since their publication by the UN General Assembly in 2015. NOVOMATIC uses these SDGs as a strategic guide, and provides information within the framework of this report.

 United Nations Sustainable Development Goals: https://sdgs.un.org/

The following image shows in color the SDGs to which NOVOMATIC makes a contribution.

The following categories of activities can be assessed as taxonomy-compliant:

Sustainable activities:

• Activities that contribute to one of the six environmental goals, e.g., renewable energy production

Transitional activities:

 Activities for which there is no "sustainable alternative" but where GHG emissions are reduced as best as possible, thus contributing to the transition to a climate-neutral economy (only applicable for environmental goal "climate protection")

Enabling activities:

• Activities that support other economic activities in contributing to an environmental goal The regulation requires financial market players and large companies to disclose taxonomy-eligible revenues and investments as well as operating costs.

Companies that are required to provide non-financial reporting in accordance with EU Directive 2014/95/EU must in future include in their non-financial reports information on how and to what extent the company's activities are linked to environmentally sustainable economic activities. In order to meet the requirements of the Taxonomy Regulation, the integrative nature of the information to be disclosed, i.e. the combination of financial and non-financial information, requires processing by an interdisciplinary team from all the departments involved.

On the part of NOVOMATIC AG, this was carried out in coordination with the Group CR & Sustainability and Group Controlling departments and with the involvement of all corporate responsibility officers of the consolidated companies in the respective countries.

The process of classifying economic activity with regard to the EU taxonomy was first started in NOVOMATIC AG in 2021. A further analysis phase was conducted in 2022 to clarify which fields of activity are relevant to NOVOMATIC's business activities and what the specific business activities within them are. Another testing process related to the existence of materiality of the sales generated or investments made. The EU Taxonomy Regulation does not recognize the materiality approach, but this is unavoidable for reasons of practicability. In an initial assessment in 2021, NOVOMATIC drew up a list of ten possible economic activities, which were subsequently discussed in cooperation with Group Controlling and Group Consolidation.

Subsequently, all business activities were identified which are both relevant and material in terms of the existence of corresponding classifiable economic activities. This led to the conclusion that only activities under Items 7.6 and 7.7 were eligible in 2022.¹

The taxonomy-compliant activities under item 7.6 consist of the construction and installation of photovoltaic systems. (For country details see p. 95)

The minimum safeguards were taken into account in the conformity check and were deemed to have been met. Compliance with the minimum safeguards for the above-mentioned business activities can be ensured by means of internal Group guidelines. A climate risk analysis showed that there are no physical climate risks according to Annex A, Section II of the Taxonomy Regulation, which could affect the performance of the economic activity during its expected lifetime. The DNSH criteria have been assessed and are met.

See p. 110 – 111 (appendix after taxonomy table).

About the Report

The non-financial report is published annually. This report was published in April 2023 and is based on the standards of the Global Reporting Initiative (GRI), the Austrian Sustainability and Diversity Improvement Act (NaDiVeG) and the EU Taxonomy Regulation. Unless otherwise stated, all information and data refer to the 2022 fiscal year from January 1 to December 31. Figures are taken from the cut-off date of December 31.

GRI GRI 2-3

In the reporting period, the non-financial reporting 2021 was also comprehensively audited by the Austrian Financial Reporting Inspection Authority (OePR) for the first time. The authority gave NOVOMATIC top marks. Furthermore an extensive license review including a hearing by the UK Gambling Commission, which is responsible for the supervision and regulation of gambling in the UK, was completed with a positive result. In addition to compliance with the comprehensive UK Gambling Act, Group policies and processes in areas including research and development, operations, and marketing were reviewed and approved by the authority.

The report includes, unless otherwise stated, all those companies within the scope of consolidation, with information recorded via direct data collection or extrapolation. For the fiscal year 2022, this report includes data collected directly on companies making up over 95.5 percent of the NOVOMATIC AG Group revenue. The remaining amount is extrapolated to reach a total of 100%. You can find a summary in the Segment Analysis chapter included in the notes for this Consolidated Financial Statement. The report, including the integrated index and all non-financial key figures, can be accessed online. In addition to the information provided in the Annual Report, there are further GRI key figures in the figures notes. The print version indicates that these figures notes can be downloaded separately on the NOVOMATIC website, which is accessible to everyone.

i www.novomatic.com/cr

The following symbols are used in the report to give the reader guidance:

- Reference to an indicator according to the Global Reporting Initiative
- Reference to a statement relating to the United Nations Sustainable Development Goals (SDGs)
- (i) Reference to further information or cross-references in the report

The auditor has issued a report on the voluntary audit of the disclosure of the information required in the non-financial report for fiscal year 2022, which did not give rise to any objections. You can view the independent audit report at the end of this report.

Changes 2022

- The new GRI Standards 2021 were evaluated and taken into account in the report.
- A detailed review was carried out with regard to the extended requirements of the EU taxonomy.
- Expand directly integrated subsidiaries to include large corporations from Africa, Lithuania, and Bulgaria, among others.
- Expand G4 player protection efforts to Italy and Spain
- Expansion of the presentation of Responsible Entertainment measures.
- Re-evaluation and revision of ESG risks

GRI GRI 2-4

THE GROUP CR & SUSTAINABILITY DEPARTMENT WOULD BE PLEASED TO RECEIVE ANY FEEDBACK OR SUGGESTIONS.

Group CR & Sustainability Tel.: +43 2252 606 0 E-mail: cr@novomatic.com

GRI GRI 2-3



RESPONSIBLE ENTERTAINMENT

TAKING ON RESPONSIBILITY

- We offer responsible entertainment, and ensure that our products and services are used conscientiously.
- We ensure that our employees are well trained in player protection and pay close attention to identifying problematic behavior and act accordingly.
- We prevent minors and other vulnerable groups from using our products or services.

Responsible Entertainment

ļ	NOVOMAT	<u>IC</u>

17

A total of 17 important Group companies certified in accordance with the G4 player protection standard (represents 67.4 percent of Group

Responsible Technology



14

Introduction of the NOVOMATIC 14 countries of the Group

PRINCIPLES OF THE **RESPONSIBLE ENTERTAIN-**MENT GROUP POLICY

NOVOMATIC always acts in accordance with the law. NOVOMATIC represents strict protection of minors. Ш NOVOMATIC values informed customers. IV NOVOMATIC advertises its services responsibly. V NOVOMATIC employs competent employees.

RESPONSIBLE ENTERTAINMENT

The company acts as a welcoming and responsible host at its branches and gaming facilities. To ensure that the joy of gaming is maintained, we offer responsible gaming with appropriate framework conditions.

Responsible Entertainment is a fundamental element in NOVOMATIC's business activities and includes methods to prevent gaming addiction in all areas, from casinos and gaming facilities to sports betting and online gaming. The implementation of appropriate player protection measures and the promotion of personal responsibility on the part of players are important for responsible gaming.

NOVOMATIC continuously addresses the requirements and expectations of the authorities, customers, business partners and other stakeholders. The provision of gaming services is strictly regulated and monitored by the government in many countries. The criteria are defined very differently across Europe, and even within individual countries. The explicit definition of responsible gaming measures depends on the legal framework of the individual markets in which NOVOMATIC is active. Clear legal regulations are very much welcomed by NOVOMATIC and therefore the company is only active where these clear framework conditions and regulated gaming exist.

The Responsible Entertainment Group Policy defines the minimum standard applicable throughout the Group in the area of responsible gaming and betting. The Policy is the basis for internal training on the subject of player protection and is brought to the attention of every new employee. Other measures that go far beyond the legal requirements include the G4 player protection standard of the Global Gambling Guidance Group, many years of international cooperation with relevant experts and institutions, extensive employee

training on addiction prevention, biometric access restrictions, and responsible marketing practices. NOVOMATIC informs customers about the dangers of excessive use and may limit the duration of play, frequency of visits and amount of bets in accordance with local legal regulations. This plays a crucial role in preventing problematic gaming behavior.

The Group CR & Sustainability department brings together all the information on requirements and activities relating to this topic. Examples of good practice are regularly exchanged between the Group companies. The goal is to improve player protection and acquire and maintain licenses.

NOVOMATIC also lobbied for a proactive approach to the issue of responsibility within the core business at various trade associations. Together with the members of The European Gaming and Amusement Federation (EUROMAT), NOVOMATIC developed principles of social responsibility within the industry that were adopted in 2018.

The following sections describe Group management approaches for material issues. The figures and graphics presented in this chapter apply, unless otherwise indicated, to all NOVOMATIC AG companies.

(R) GRI 3-3, 416-1, 417-1

(i) Responsible Entertainment www.novomatic.com/cr

Responsible Entertainment Measures: a Summary

The overview shows the most important measures in the different countries as well as adherence thereto:

	Þ	AT DE IT							UK ES												
	ADMIRAL Casinos & Entertainment AG	ADMIRAL Sportwetten Gmbh	LÖWEN ENTERTAINMENT GmbH	ADMIRAL Spielhallen Gesellschaften	Novo Interactive GmbH	Spielbank Berlin GmbH & Co. KG	Kurhessische Spielbank Kassel	NOVOMATIC Italia S.p.A.	Allstar S.r.l.	Admiral Gaming Network S.r.l.	ALP S.r.I.	Luxury Leisure Ultd. & RAL Ltd.	NOVOMATIC Gaming UK Ltd.	Admiral Slots S.A.U.	Basque Gaming S.L.	Salones Macao S.L.	Verajuegos S.L.	Automáticos Surmatic S.L.	Comercial Txartel S.L.	Juegos Automaticos Nacidos para el Ocio S.L.	Recreativos del Este S.L.
Employee training	•	٠	٠	٠	٠	٠	•	•	٠	٠	•	•	•	•	•	•	•	•	•	•	•
Protection of minors	•	٠	٠	٠	٠	٠	٠	•	٠	٠	٠	٠	•	٠	٠	٠	٠	٠	٠	٠	٠
Information offering	•	•	٠	•	٠	٠	•	•	•	٠	•	•	٠	•	•	•	•	•	•	•	٠
Contacts	•	•	٠	•	٠	٠	•	•	•	٠	•	•		•	•	•	•	•	•	•	•
Cooperation with therapy & counseling institutions	•	•	•	•	•	•	•	•	•	•	•	•	•	•	•	•	•	•	•	•	•
Support for research institutions	•	•	•	•		•	•	•	•	•	•	•	•	•	•	•		•		•	
Helpline	٠	٠	٠	٠	٠	٠	٠	•		•	•	•	•	٠		•		•		•	
Access control system	•	٠	٠	٠	٠	٠	٠	•	٠	٠	٠	٠	•	٠		٠	٠	٠	٠	٠	٠
Access restrictions	•	٠	٠	٠	•	•	•	•	•	٠	•	•		•	•	•	•	٠	•	٠	٠
Technical prevention measures	•	•	•	•	•	•	•	•	•	•	•	•	•	•	•	•	•	•	•	•	•
Active Responsible Entertainment communication	•	•	•	•	•	•	•	•	•	•	•	•	•	•	•	•		•		•	
G4 certification	•	•	٠	٠	•	٠		•	•	٠	٠	•	•	٠	•	•	•	•		•	•
Age verification	•	٠	٠	٠	٠	٠	٠	•	٠		•	•		•	٠	٠	٠	٠	٠	٠	•
Player self-assessment	•	٠	•	٠	٠	٠	٠	•	٠	•	•	•	•	•	•	•	٠	•	•	•	•
Playerlimits	•	•	•	٠	•	•	•	•	•	•	•	•	•	•	•	•	•	•	•	•	•
Cooling off	•	•	•	٠	•	•	•	•	•	•	•	•	•	•	•	•	•	•	•	•	•
Self-exclusion	•	•	•	•	•	•	•	•	•	•	•	•	•	•	•	•	•	•	•	•	•

NL		RO			F	RS			N	к		В	A	PL	Ľ	v	Ľ	т	US	BG	ZA	EE	Online
Netherlands Operations	Admiral Leisure SRL (incl. Alea Leisure)	Novo VLTech Solutions SRL	Novo Investment RO SRL	Admira d.o.o	Millennium Bet d.o.o.	Novo Investment d.o.o	Zbet RS d.o.o.	Makoten DOOEL	MA Gaming DOOEL	Masterbet DOOEL	HTL Makedonija DOOEL	RSA Gaming d.o.o.	Amoniq d.o.o.	Estrada Polska Sp. z o.o.	Alfor SIA	Admiralu Klubs SIA	VSGA UAB	Novogaming Vilnius UAB	Novomatic America Sales	Villox Group EOOD	NOVOMATIC Africa (Pty) Ltd. – TK ALW	Novoloto OÜ	Online Operations
•	•	•	•	•	•	•	•	•	•	•	•	•	•	•	•	•	•	•	•	•	•	•	•
•	•	•	•	•	•	•	•	•	•	•	•	•	•	•	•	•	•	•	•	•	•	•	•
•	•	•	•	•	•	•	•	•	•	•	•	•	•	•	•	•	•	•	•	•	•	•	•
-	•	•	•	-	-			_			•	-		_	-	•	-		-		-	-	-
•	•	•	•	•	•	•	•	•	•	•	•	•	•	•	•	•	•	•	•	•	•	•	•
•	•		٠	•	٠		•	•	•	•	•	•	•	•	•	•	•		•	•	•	•	•
•	•	٠	٠	٠	٠	•	•	•	٠	•	٠	•	•	•	٠	٠	٠	•	٠	•	•	•	•
•	•	•	٠	•	٠		•	•	•	•	٠	٠	•	•	٠	•	٠	•	•	•	•	•	٠
•	٠	٠	٠	٠	٠		•	•	•	•	٠	٠	•	٠	٠	٠	٠	٠	٠	•	٠	•	•
•	•	•	•	•	•	•	•	•	•	•	•	•	•	•	•	•	•	•	•	•	•	•	•
•	•	•	•	•	•	•	•	•	•	•	•	•	•	•	•	•	•	•	•	•	•	•	•
•	•	•	٠	•	٠	•	•	•	•	•	•	•	•	•	•	•	•	•	•	•	•	•	•
•	•	•	٠	•	٠	•	•	•	•	•	•	•	•	•	•	•	•	•	٠	•	•	•	•
•	•	٠	٠	•	٠	•	•	•	•	•	٠	•	•	•	•	•	•	•	•	•	•	•	•
•	•	•	٠	•	٠	•	•	•	•	•	٠	•	•	•	•	٠	٠	•	٠	•	٠	•	•
•	•	•	٠	•	٠	•	•	•	•	•	٠	•	•	•	٠	•	•	•	٠	•	•	•	•
•	٠	٠	٠	•	٠		•	•	•	•	٠	٠	•	•	٠	٠	•		•	•	•	•	٠

• implemented • currently not implemented or not applicable

61

Player Protection and Gaming Addiction Prevention

Customers who enjoy playing responsibly are the foundation for lasting business success. This means that effective player protection and preventing gaming addiction are not only important for customers, but also for NOVOMATIC as the basis for lasting business success. The measures developed are intended to identify or prevent problematic gaming behavior and, if necessary, to ensure that help is available. This applies to gaming in casinos, electronic casinos, sports betting, lottery, and online gaming.

GOALS 2022*	HIGHLIGHTS 2022*	PLANNED 2023*
PLAYER PROTECTION AND GAMING ADDICTION PREVENTION	Principles: Prevent problematic gaming and protect vulnerable groups	
Austria: • Raise awareness among employees about the importance of player protection Germany: • Optimize processes and expand digitalization for lock file queries and device activation Spain: • Further develop the RE platform Plataforma para el Juego Sostenible and implementation of RE principles United Kingdom: • Participated in country-wide Safer Gambling Week The Netherlands: • Increased focus on reporting and recording on player protection issues Romania: • Assess a G4 certification Serbia: • Communicate responsible gaming training for all new employees	 Group: Expansion of G4 certification Austria: Creation of Responsible Advertising Code G4 Follow-Up Audit Introduction of Austria-wide monitoring of betting behavior Germany: Market launch of the myNOVO terminal Gastro in connection with the myNOVO gaming guest app Nationwide introduction of the OASIS player blocking system Italy: G4 Certification Group Complaints Management policy United Kingdom: License review and hearing by the UK Gambling Commission Safer Gambling training Introduction of a complaints management system Spain: G4 Certification Responsible gaming training FES project (awareness raising project regarding the risk of minors developing behavioral addictions) The Netherlands: Introduction of a comprehensive access control system for responsible gaming Serbia: Founding of AGOS (Association of Gaming Operators of Serbia) association 	 Group: Expansion of G4 certification Expansion of the NOVOVISION™ Casino Management Systems Austria: More ways for voluntary self-limitation Germany: Further development of player and minor protection Italy: Group Responsible Entertainment policy Employee training on the topic of responsible gaming United Kingdom: Roll-out of safer gaming training Roll-out of NOVOMATIC Biometric Systems™ The Netherlands: Focus on addiction prevention in the hospitality industry Responsible Gaming website Employee training
ing for all new employees		Employee training

on the topic of responsible gaminggaming addictionUSA:• Communication campaign on • Additional capacity for the gaming• More RE training for employees• Africa: • Introduction of the casino main • Extensive player protection mainLatvia: • Prepare for• Extensive player protection main		
 Expand employee training on the topic of responsible gaming Communication campaign on Communication campaign on Additional capacity for the gate of the casino mathematical casino m	GOALS 2022*	HIGHLIGHTS 2022*
 More RE training for employees Introduction of the casino main Introduction of the casino main online: Prepare for Extensive player protection main 	 Expand employee training on the topic of responsible gaming 	Training program on responsi
Prepare for Extensive player protection m	More RE training for	Africa: • Introduction of the casino ma
	Prepare for	Online:Extensive player protection m configuration of a betting lim

* Excerpt

G4 Certifications Within the Group

The Group is committed to improving player protection and gaming addiction prevention on an ongoing basis. The majority of Group sales to the main Group companies are certified in accordance with the international player protection standard of the Global Gambling Guidance Group (G4). This exceeds legal requirements and specialists consider it the most accepted player protection standard in the world.

Multiple concrete measures are checked before the certification is awarded. These include internal company Guidelines and Codes of Conduct, quality checks on training for personnel, proof of age, information for customers regarding the risks of gaming, or options for limiting playing time or banning a customer completely.

Recertification and initial certification is in planning for further corporations.

ible entertainment and

- n responsible gaming aming addiction helpline
- anagement system
- neasures such as nit in casino app

PLANNED 2023*

Australia:

• G4 Certification

Latvia:

• Development of a gaming addiction policy

Africa:

- Employee training on the topic of gaming addiction
- Roll-out of a gaming system with information on player protection

Online:

 Improvements of the system re player restrictions

Certification level according to G4 player protection standard

G4 Player Protection Certification Criteria Responsible Gaming Code of Practice: Code of conduct regarding player protection

Responsible Gaming Mission Statement:

Clear commitment to comprehensive player protection by company management

Corporate Standards:

Minimum standards for licensing, auditing, playing on credit, money laundering prevention, data protection, dealing with complaints, research, engaging stakeholders, guidelines

Operational Code of Practice:

Rules regarding age verification, information on player protection, advertising and marketing, rewards and incentives, employee training, free games, customer registration, taxes on gaming pools

Player Protection Tools:

Implementation of reality checks, information on the game, limits, self-suspension, suspension from specific products, identifying problematic player behavior

Staff and Problem Gambling:

Implementation of an employee assistance program

Player Protection Framework:

Documentation of all player protection measures

GRI GRI 416-1

Player Protection@NOVOMATIC



- COUNTRIESFOR FUTURE G4 CERTIFICATION
- COUNTRIES WITH NEWLY IMPLEMENTED RESPONSIBLE GAMING MEASURES



Seventeen G4 certificates in seven countries

Country	Company (Re-)certif	fied since
AT	NOVOMATIC AG	2021
	ADMIRAL Casinos & Entertainment AG	2021
	ADMIRAL Sportwetten GmbH	2021
	Greentube GmbH	2021
	Funstage GmbH	2021
DE	LÖWEN ENTERTAINMENT GmbH	2021
	ADMIRAL Entertainment GmbH	2021
	Spielbank Berlin GmbH & Co. KG	2021
NL	NOVOMATIC Netherlands	2021
GB	RAL Ltd.	2022
	Luxury Leisure Ultd.	2022
мт	Greentube Malta Ltd.	2021
ES	Admiral Slots, SAU	2022
п	NOVOMATIC Italia	2022
	Admiral Gaming Network	2022
	Allstar S.r.l.	2022
	Alp S.r.l.	2022

Responsible Gaming

As a pioneer in the field of player protection for the NOVOMATIC-subsidiary ADMIRAL Casinos & Entertainment AG (ACE) protecting minors and players and preventing gaming addiction are top priorities. ACE offers state-licensed gaming with gaming machines in 153 electronic casinos (status as of December 2022) in Lower Austria, Upper Austria, Carinthia, Burgenland, and in Styria. Together with experts in gaming addiction research, a top-level player protection and prevention program has been developed in recent years that is recognized nationally and internationally as a benchmark for the entire industry and has been confirmed by numerous awards and certifications (e.g., G4).

The player protection and prevention program includes the following topics, among others:

- Prevention and information: Prevention is a critical factor when it comes to the success of player protection measures. Different target groups require individually tailored measures, depending on their vulnerability. A responsible approach to gambling is promoted through a comprehensive range of information and personal education.
- Access control system: The electronic access control system enables customer data to be rapidly recorded and stored centrally, a uniquely identifiable player card (ADMIRAL Card) to be issued, a fingerprint to be registered for access control to the gaming area, if desired, and for subsequent authentication at the gaming machine.
- Warning system: A comprehensive warning system has been developed based on current scientific findings and in cooperation with gamer protection experts for the early detection of problematic behavior.
- Social monitoring: Employees are specially trained to look for behavioral characteristics of gaming participants that indicate problematic gaming behavior.
- Customer conversations: Specially trained prevention officers inform gaming participants in personal conversations about the dangers of gaming, counseling and assistance facilities, and possible threats to livelihoods.
- Restriction measures: Customer- and operator-side limits and blocks can be used to support controlled gaming participation or to exclude endangered gaming participants.
- Employee training: Knowledge about the nature of gaming addiction and competent handling of persons at risk of gaming addiction is an important prerequisite for ensuring player protection. This is why employees receive regular and comprehensive training on player protection and prevention topics.

(2) Germany

(3) Great Britain

(4) Netherlands

5 Malta

6 Italy

(7) Spain

(1) Austria

 Cooperation with player protection institutions: Cooperation with the support system established for the benefit of player protection, in particular with self-help groups, counseling facilities, and specialized medical facilities for treating gaming addiction, is a mainstay of the player protection and prevention program.

(i) Responsible Gaming: www.admiral.ag/verantwortung

Responsible Sports Betting

The NOVOMATIC AG Group also includes ADMIRAL Sportwetten GmbH, the number one in the Austrian branch betting business. Sports betting is offered in over 200 facilities, on betting terminals at more than 100 franchise partners, and online and mobile at www.admiral.at.

Just as in the gaming segment, the highest standards of customer protection are maintained in the sports betting sector. As a responsible betting provider, ADMIRAL Sportwetten focuses on addiction prevention and betting customer protection. The responsible use of sports betting is promoted through a comprehensive range of information (e.g., information brochure "Responsible Sports Betting") as well as education about the potential risks and dangers of participating in betting. In addition, customers have the option to regulate their betting participation at any time on their own responsibility with limits (e.g. betting limit, loss limit) and selfblocks. Potentially conspicuous betting behavior is systematically and seamlessly recorded with the aid of a warning system, enabling appropriate measures to be taken at an early stage, ranging from information to blocking. The combination of technical and social monitoring by the highly trained on-site employees ensures effective betting customer protection at all times.

(i) Responsible Betting: www.admiral.ag/verantwortung

In Germany, sports betting is offered on the online market by NOVO INTERACTIVE (previously ADMIRAL Sportwetten) under the ADMIRALBET brand name. The company met the strict requirements set out in the comprehensive licensing process, including requirements on protection of players and minors, IT security, payment methods, and sales concepts, and may now be offered sports betting throughout the country.

Online Gaming Responsibility

All around the world, the online gaming market is growing. However, in addition to new gaming options, it also presents challenges for preventing problematic gaming behavior. At the same time, technical possibilities open up new paths to player protection. One example of this is the player protection measures of the Greentube Group. The "Mentor" player protection tool uses artificial intelligence to recognize problematic player behavior in customers when using a range of different products and then communicates directly with them in order to facilitate a change in behavior. Employees use this information to carry out a detailed check of the player's profile from the point of view of gaming addiction prevention. In the event of behavior deemed problematic, the customers are contacted by experts so that additional measures can be taken.

As a developer of online gaming solutions, Greentube also equips its products with technical player protection solutions, such as time limits, betting limits, or self-suspension options. Implementation was carried out by an interdisciplinary team made up of experts for Responsible Gaming, Customer Service employees, Compliance employees, as well as Brand Management employees.

(i) Greentube Responsible Gaming: http://www.greentube.com/csr/

Responsible Technology

In addition to casino software and hardware components, NOVOMATIC also develops management systems for responsible gaming that cover all country-specific legal requirements. The NOVOVISION™ Casino Management System involves the use of biometrics, enabling (automated) unique identification and thus fulfills all requirements in place for protecting minors and players. Sophisticated algorithms are used to prevent money laundering.

Biometrics systems from NBS (NOVOMATIC Biometric Systems[™]) are already successfully in use in Austria, Czechia, Croatia, Germany, Italy, Malta, Netherlands, Spain, Bulgaria, Romania, Serbia, Macedonia, Slovakia and Ukraine.

Responsible Marketing

Another important aspect of Responsible Entertainment is the responsible promotion of NOVOMATIC's products and services. The guiding principles of responsible marketing are described in the Group Responsible Entertainment Group Policy and go above and beyond local laws or product specific requirements. The Code describes the following principles that are adhered to throughout the Group:

- No direct advertising to children or minors, to customers who are suspended from play or to those who do not wish to receive advertisements
- No implication that gaming and betting can be a source of income, and no exaggeration of the likelihood of winning
- No sponsoring activities or advertisements in daycares, elementary schools, child or youth organizations or at events aimed at children and minors

GOALS 2022*	HIGHLIGHTS 2022*	PLANNED 2023*
RESPONSIBLE MARKETING	Principles: Compliance with Group principles regarding responsible marketing	
 Group: Review and expand the communication and rollout new Group Responsible Entertainment Group Policy including Responsible Marketing Principles Implement Responsible Marketing Principles in Group communications and on social media 	 Group: Responsible marketing as the subject of information provided to Group management and subsidiaries Roll-out of new Responsible Entertainment Group Policy including Responsible Marketing principles 3rd International Marketing & Communications Summit Austria: Pro-Ethik seal of the Austrian Advertising Council 	 Group: Further roll-out of the new Responsible Entertainment Group Policy including Responsible Marketing principles Implement Responsible Marketing Principles in Group communications and on social media

*Excerpt

Not only that, the company takes care, when using communication channels such as social media, to comply with regulations designed for the protection of minors. 100% of products and services offered by the Group must comply with all relevant legal requirements. All subsidiaries must follow Group guidelines, such as the Code of Conduct, the Responsible Gaming Group Policy, etc.

Over and above the statutory requirements and group-wide guidelines, individual subsidiaries such as ADMIRAL Casinos & Entertainment AG have developed even more comprehensive policies (Responsible Advertising Code) on the responsible design of advertising and marketing activities. In addition, ADMIRAL Casinos & Entertainment AG is a member of the Austrian Advertising Council and has been awarded the Pro-Ethik seal. This is an award for responsible advertising in Austria and stands for compliance with ethical principles in all advertising activities.

GRI GRI 417-1



TAKING ON RESPONSIBILITY

- NOVOMATIC implements systems that support compliance with legal requirements and acts in accordance with the standards set out in the Code of Conduct.
- Everyone at NOVOMATIC is required to make every effort to identify and prevent any and all fraudulent and criminal behavior within the company.
- NOVOMATIC ensures that Group customers' and stakeholders' data protection rights are always taken care of.

MATERIAL TOPICS

- Corruption prevention & Anti-money laundering
- Data protection
- Avoiding abusive product consumption
- Supplier responsibility
- Human rights
- Fair competition & Public affairs



18,350

anti-corruption

CODE OF CONDUCT -CONTENTS

- Basic rules of conduct
- Responsibility towards customers
- Treatment of business partners and other third parties
- Ways to do business
- Company property, confidentiality, and property rights
- Dealing with conflicts of interest
- Correct reporting and data protection
- Money laundering
- Environmental protection
- Contact via NOVOTRUST / Compliance Manager
- Outlook and consequences in the event of violations

ALWAYS COMPLIANT

The Group Legal, Group Legal Compliance, Group Risk Management, and Group Internal Audit departments ensure that all legal and Group requirements requirements are complied and met.

The Group Legal, Group Legal Compliance, Group Risk Management, and Group Internal Audit departments are responsible for providing legal certainty. To ensure compliance with statutory requirements and framework conditions, the company identifies all significant financial and non-financial risks at an early stage, evaluates them, and minimizes them using suitable measures.

Group Legal & Group Legal Compliance

The Group Legal team (Group Legal department) is the central point of contact for all specialist departments of the Group and the point of contact for legal issues of all kinds. The focus is on contract review and drafting as well as legal support for projects and proceedings. This applies in particular to the areas of mergers and acquisitions, finance, capital measures, or even business development. In addition, Group Legal is responsible for industrial property rights. This covers all legal tasks, including enforcement measures related to technical and non-technical trademarks.

The focus of Group Legal Compliance is on preventative measures, with the goal of avoiding the risk of breaching legal provisions, in particular in the areas of anti-corruption, data protection, money laundering prevention, as well as capital market law. To achieve this goal, the team translates legal requirements into preventative measures. These include, for example, Group-wide binding guidelines, guidelines on instruction manuals, implementation of in-person training sessions, and Group-wide e-learning programs.

Every company subsidiary has local compliance officers, one per country and region. The relevant duties for local compliance managers are defined in binding Group guidelines. All local measures are documented via regular reports. In addition, Compliance Committees make suggestions for improving the Compliance Management System (CMS).

The goal of the NOVOMATIC CMS is to guarantee compliance with legal regulations and company values. This is part of the Code of Conduct, which is binding for all NOVOMATIC AG Group employees (including the Executive Board and the Supervisory Board). Binding Group regulations are created to solidify the Code of Conduct, taking into account the legal framework and a risk-based approach (one example is the Group anti-corruption guidelines). Every employee, upon beginning their employment, receives a copy of all important guidelines and documents, such as the Code of Conduct, the Responsible Entertainment Group policy, or the safety guidelines for their location. A key component is the delivery of classroom training and the creation of e-learning. The CMS is based on the seven core elements laid out in the German audit standard for compliance management systems IDW PS 980, which is considered a good practice approach.

NOVOTRUST Whistleblowing Platform

NOVOTRUST is a Group-wide whistleblowing platform in compliance with legal requirements to report breaches of legal provisions (for example from the area corruption, money laundering, data protection, competition antitrust law), violations of the Code of Conduct or human rights in general. This enables any employee or business partner to report suspicious cases (also anonymously). Following a plausibility check by Group Legal Compliance, material cases are dealt with by the Compliance Committee and recommendations for further action are agreed on a risk-based basis with the Executive Board or Supervisory Board of NOVOMATIC AG. Local whistleblowing officers were trained on the practical handling of whistleblowing cases using case studies.

(i) https://novomatic.com/novotrust

GRI 2-15, 2-16, 2-25, 2-26

Group Risk Management

Group Risk Management controls and organizes the risk management system of NOVOMATIC AG in consultation with the company's governing bodies and risk officers. The structure of the risk management system was selected in accordance with the individual requirements of the company and on the basis of international approaches. The system comprises both company-wide risk management (Enterprise Risk Management/ERM) and operational risk management via the very broadly defined Internal Control System (ICS). The ERM is based on a classic best-practice risk management process for identifying and evaluating Group risks, as well as controlling and monitoring them. Keeping documentation in a centrally managed risk management software helps maintain an overview and monitoring, as well as the reporting of risks and measures or controls.

Discussion and analysis of uncertainties regarding operative and strategic issues within the Group is designed to increase awareness of threats to corporate objectives, as well as increase transparency surrounding processes and value streams. The centrally controlled risk management approach identifies and analyzes different types of risk for the company at an early stage and attempts to act in a sensible and efficient manner to reduce risk.

Risk management encompasses not just those financial, operational, or strategic risks listed in the Notes to this Annual Report, but also non-financial aspects, i.e., ESG risks, such as comprehensive player protection concepts or environmentally conscious use of resources. These types of risks were identified by experts from all relevant departments on a Group level. They were then evaluated by CR officers in each subsidiary. In many cases, there are correlations and interdependencies between the risk topics, which can also overlap in terms of content, which is why the aim is to have a holistic and integrated risk management system.

Managers in the business areas and Group companies are responsible for the ongoing monitoring of risk situations and active management by means of measures and controls. The risk situation must be kept up to date, i.e., at least once a year the documented risks are scrutinized and revised with regard to their validity and assessment approach, or status of the measures. The central Risk Management team takes on a consulting and coordinating role while ensuring continued development of the risk management system. Web-based risk management software supports Management and helps monitor corporate risks in a careful and structured way.

Once measures for mitigating the risks in each area have been put into place, then these risks can turn into opportunities. For example, proactive player protection can help ensure better conditions for attaining licenses. A very low accident, illness, or energy consumption rate as compared to the rest of the industry improves cost efficiency and leads to better environmental, social, and governance ratings.

A detailed presentation of ESG risks can be found on page 104 – 109.

GRI GRI 2-25

Group Internal Audit

The internal audit department checks compliance with Group rules and regulations (e.g. Group policies, Code of Conduct, data protection, responsible gaming), as well as the internal control and risk management system. The aim is to identify deficits and risks at an early stage and to suggest improvements to eliminate or avoid the cause of the risk or to reduce the probability of occurrence of the identified risk. Individual audits are carried out based on audit plans approved by the Executive Board and the Supervisory board, and supplemented by special audits and consulting projects. The audit reports include agreed measures, the implementation of which is followed up and reviewed on an ongoing basis. The following sections describe Group management approaches for material issues.

GRI GRI 3-3

Corruption & Money Laundering Prevention

NOVOMATIC is dedicated to always acting fairly, honestly, and respectably in all business and social activities.

The Anti-Corruption Group Policy defines strict requirements and applies to all group companies majority-owned by NOVOMATIC AG and their supervisory boards, management boards, managing directors, persons holding commercial power of attorney, and employees. The aim of this policy is to prevent corruption at an early stage. That is why the Anti-Corruption Group Guideline contains specific conduct obligations and value limits for certain business activities (for example offering or accepting gifts, invitations to events). For example, the allocation of donations in cash or in kind to political and non-political organizations is subject to very strict conditions in terms of transparency and documentation, or is prohibited. A regulation concerning this is stipulated in the binding Group policy on auditing contracting partners and reporting. This policy was expanded in 2022 to include reporting facts for donations and sponsorships. Not only that, exceeding certain value thresholds requires a recommendation from the Compliance Committee as well as approval from the NOVOMATIC AG Executive Board.

Adherence to the Group guidelines is to be confirmed by means of semi-annual reports from the Group subsidiaries and is regularly evaluated as part of the compliance management assessment. Any situations that are criminal or require reporting must be reported as they are discovered to Group Legal Compliance. Based on the available reports, there were no court-confirmed incidents of corruption throughout the Group in 2022. Official inquiries are currently being conducted in Austria regarding allegations of corruption in connection with the Ibiza video that became public in May 2019 (see NOVOMATIC's statement on the following page).

The members of the controlling bodies (Supervisory Board and – Management Board of NOVOMATIC AG) are informed on a yearly basis about the results of the Group-wide compliance reports and procedures as part of the regular compliance reports, and specific measures to improve the Groupwide compliance management system were agreed. Local implementation of the requirements is verified by Group Internal Audit.

Newly hired employees receive basic training on relevant compliance issues. An anti-corruption e-learning offer was rolled out Group-wide in 2022. Some 18,350 people have successfully undergone training here so far. The entire Supervisory Board was also required to take this training. The issue of anti-corruption is also part of the Group's mandatory Code of Conduct and forms an important segment in the Groupwide e-learning program, primarily aimed at management, which focuses on the NOVOMATIC AG Code of Conduct. Business partners are required to comply with the requirements of the Code of Conduct. There is a separate code of conduct for suppliers.

As regards money laundering prevention, risk-based requirements are constantly being further specified, audit processes expanded, and Group-wide reporting obligations standardized. During the reporting period, a Group-wide AML (Anti-Money Laundering) survey was conducted on the current local regulations for gaming service providers with regard to the planned new AML regulatory regime at EU level in order to derive preparatory measures for the Group in good time. The topic of AML was also the focus of the 5th Group-wide Compliance Manager Day, which was held with the active participation of local compliance managers.

The Group Legal Compliance department provides Groupwide tools to ensure risk-based contractual partner review (B2B). Specially developed due diligence questionnaires help to ensure sufficient transparency regarding the identity and integrity of potential contract partners. Online screening tools that were rolled out across the Group aid in ensuring defined standards are maintained when complying with legal audit obligations, in particular international economic sanctions.

(R) GRI 205-2, -3

HIGHLIGHTS 2022*	PLANNED 2023*	
Principles:		
Prevent corruption and money laundering		
Group:	Group:	
Online whistleblowing platform "NOVOTRUST"	• Expanded regular report-	
Expansion of the Group policy, contracting partner	ing obligations in the area	
review and reporting	of AML	
Group-wide AML survey	Awareness-raising	
• Group-wide roll-out of corruption prevention e-learning	measures for compliance	
course	with the Group's Anti-Cor-	
5th Group-wide Compliance Manager Day	ruption Policy	
	Roll-out and operation of	
	the NOVOTRUST whistle-	
	blowing platform	
	• 6th Group-wide Compli-	
	ance Manager Day	
	 Principles: Prevent corruption and money laundering Group: Online whistleblowing platform "NOVOTRUST" Expansion of the Group policy, contracting partner review and reporting Group-wide AML survey Group-wide roll-out of corruption prevention e-learning course 	

* Excerpt

NOVOMATIC statement on the official inquiries in connection with allegations of corruption:

In the aftermath of the Ibiza video, which became public in May 2019, anonymous complaints were filed, on the basis of which official inquiries were initiated in Austria to investigate allegations of corruption. NOVOMATIC is only affected by a part of these allegations, namely those in which the suspicion of possible undue influence on the federal government in connection with gaming regulations is being investigated. The company would like to make the following statement in this regard: To the extent that NOVOMATIC is at all affected by the allegations made, they are and were expressly denied by NOVOMATIC and by all affected parties, publicly and immediately after the allegations were made. NOVOMATIC has been and will continue to be transparent and cooperative in regard to the clarification of the situation together with the investigative authorities.

It is noted that gaming licenses or permits in Austria are only awarded through an international, transparent and public invitation to tender or search for interested parties under the law, with unsuccessful bidders being able to seek judicial, and thus independent, review thereof. All permits acquired by NOVOMATIC in Austria have been obtained transparently and legally based solely on NOVOMATIC's many years of experience and extensive know-how.

NOVOMATIC holds that no donations have been made or offered to any political party in Austria. By the same token, there have been no interventions relating to foreign tax proceedings, meaning that the allegations made in this context are also incorrect.

Data Protection

At a Group level, the Data Protection Advisory Board is tasked with managing the rules and obligations arising out of the General Data Protection Regulation (GDPR) and defines measures to improve the Group-wide data protection management system (DMS) on the basis of regular data protection reports. This Advisory Board is made up of the NOVOMATIC AG Executive Board. In addition, it is responsible for setting key strategies for Group-wide compliance with requirements under the GDPR.

The Data Protection Committee, consisting of the Chief Information Security Officer and the Head of Data Protection, develops risk-based recommendations that support the local data protection managers in the NOVOMATIC AG Group.

To ensure ongoing compliance with the GDPR requirements, local data protection officers are provided with various guides such as the Data Breach Notification Policy, process

GOALS 2022*	HIGHLIGHTS 2022*	PLANNED 2023*
DATA PROTECTION	Principles: Guarantee protection for personal data from customers, employees, and partners	
Group:	Group:	Group:
 Stipulate data protection measures for Group-wide GDPR compliance Derive preventive measures for GDPR compliance Design and roll out new data protection e-learning course across the Group (update) Include further topics and finalize the audit (HQ) 	 Privacy e-learning refresher Successful data protection audit Create action plans to minimize identified risks Group-wide Data Protection Day 2022 Group-wide data protection guide for legally compliant online gaming and online sports betting 	 Regular awareness-raising measures for GDPR com- pliance Continuously evaluate Group-wide semi-annual report Derive preventive measures (action plans) Data Protection Day 2023

* Excerpt

descriptions, and sample contracts. A set of e-learning courses have been rolled out for Group-wide training for employees involved in data processing, and must be completed by employees.

In the reporting period, there were three precautionary and timely potential personal data breach notifications across the Group. The locally competent data protection authorities either did not initiate any proceedings here or discontinued the proceedings without imposing any sanctions. In 2022, there were no sanctions implemented from regulatory complaints proceedings and no legal action was taken as regards the violation of customer personal data protection.

Since the company was founded, NOVOMATIC has had an information security management system (ISMS) certified in accordance with the international ISO standard ISO/IEC 27001.

GRI) GRI 418-1

Avoiding Abusive Product Consumption

The often imprecise media opinions regarding the division between legal and illegal gaming options present a particular challenge. They mean that the negative effects of illegal gaming are mostly rarely compared objectively to the advantages and necessity of legal and regulated gaming services.

NOVOMATIC clearly and firmly distances itself from any and all illegal and unregulated gaming services. The company believes that gaming is a delicate service that requires clear

legal framework conditions. Therefore NOVOMATIC, as a responsible company, is playing a major role in the fight against illegal gaming, especially in the form of private enforcement. This refers to enforcement under private law of requirements based on the laws against unfair competition and the Markenschutzgesetz (Law on Protection of Trade Marks). The goal is to prevent unfair market practices and abusive use of NOVOMATIC products and services. These claims provide support for authorities in implementing current law; not only that, NOVOMATIC thereby makes a major contribution to protection of players and minors.

GOALS 2022	HIGHLIGHTS 2022	SCHEDULED 2023
AVOIDING ABUSIVE PRODUCT CONSUMPTION	Principles: Contribute to avoiding abusive product consumption	
Group:Continue working well with authorities	 Group: Worked together with authorities regarding requirements related to unfair competition and trademark violations 	Group:Continue working well with authorities

Supplier Responsibility

NOVOMATIC as a Group has multiple regional and international suppliers for raw materials, goods, and services. The 2022 fiscal year was also influenced by the effects of the COVID-19 pandemic in all core regions of the NOVOMATIC AG Group and presented additional challenges for supplier management. This did not, however, lead to any significant restructuring or defaults.

Customers, government authorities and financial markets increasingly expect to see good ESG practices along company supply chains. In order to minimize ESG risks in the supply chain, NOVOMATIC requires all business partners to commit to compliance with the law and, beyond that, to compliance with the NOVOMATIC Supplier Code of Conduct. This covers all material environmental, social, and governance risks in the supply chain and was comprehensively overhauled in 2022. All NOVOMATIC AG suppliers must obey this Code of Conduct. If a violation comes to light, NOVOMATIC reaches out to the supplier in order to ensure that the Code is implemented as quickly as possible. The ultimate consequence for violations is an end to the business relationship.

The Supplier Code of Conduct covers the following issues:

Environment/Quality:

- Quality and environmental protection regulations
- Quality requirements
- Product safety
- Environmental protection
- Resource and climate protection

GOALS 2022	HIGHLIGHTS 2022	PLANNED 2023
SUPPLIER RESPONSIBILITY	Principles: Prevention of misconduct in the supply chain	
Group: • Extension of the Supplier Code of Conduct	Group: Expansion of Supplier Code of Conduct 	 Group: Stipulation that all subsidiaries take ecological and social aspects into account when purchasing materials and services

Social:

- Ban on child labor
- Equal opportunities and ban on discrimination
- Humane treatment
- Working conditions
- Occupational health and safety
- Free choice of employment
- Working hours, wages and other benefits
- Freedom of association

Governance:

- Compliance with laws and regulations
- Integrity in business dealings
- Avoidance of conflicts of interest
- Fair competition
- Money laundering
- Protection of confidential information and intellectual property rights
- Responsible procurement of raw materials / avoidance of conflict resources
- REACH/RoHS conformity
- Compliance with export restrictions

Business partners worldwide deliver supplies to NOVOMATIC's headquarters in Gumpoldskirchen. European law applies to the majority of suppliers, which requires that minimum standards are met in the areas of environmental protection, employment law, and safety.

In 2022, 90 percent of the suppliers of the producing NOVOMATIC subsidiaries were audited according to environmental criteria (e.g., environmental standard ISO 14001) and social criteria (e.g., occupational health and safety standard ISO 45001). The level of certification at all companies with significant suppliers was recorded and weighted for the total Group value according to the proportion of FTE.

(R) GRI 2-6, 308-1, 414-1

Human Rights

NOVOMATIC and its subsidiaries are committed to complying with all legal regulations as well as safeguarding human rights. The Group-wide Code of Conduct and the NOVOMATIC Supplier Code of Conduct also refer to topics relevant to human rights and must be observed by all employees and suppliers.

United Nations Global Compact Principles

NOVOMATIC is a member of the world-wide company platform United Nations Global Compact (UNGC), and supports its ten principles and the SDGs Principles 1 and 2, regarding implementation of international human rights standards and avoiding violating human rights, are particularly relevant.

OECD Guidelines for Multinational Companies

In accordance with OECD guidelines for multinational companies, NOVOMATIC supports the following:

- Compliance with the United Nations Charter of Human Rights
- Implementation of international human rights without contradicting applicable national laws
- Implementation of work and social standards set out by the International Labor Organization (ILO)
- Reduction of any negative effects on human rights as much as possible within the company's activities, and campaigning for improvements
- Addressing misconduct in the area of human rights within its business relationships, and using its influence to improve the situation

• Clear commitment to maintaining human rights from the Managing Directors

- Human rights due diligence by including human rights in the materiality process and risk management assessments
- Implementation of due diligence, by having the Internal Audit department check (e.g., via whistleblowing platform) for any potential violations of local laws, international norms, or the internal audit department

All subsidiaries are required to implement the Group-wide guidelines on compliance with human rights and have been informed about the NOVOTRUST whistleblowing portal and the Equal Opportunities contact point.

The NOVOTRUST whistleblowing platform enables all employees, business partners and stakeholders to report any violations of human rights, also anonymously.

(i) https://novomatic.com/novotrust

An additional tool for ensuring that human rights are upheld, particularly with regard to equality, is the Equal Opportunities point of contact. This serves to implement the Group guidelines on equal opportunities. Any violations of human rights in relation to equal opportunities can be reported here.

(i) Equal Opportunities e-mail: equalopportunities@novomatic.com

GRI 2-15, 2-23, 2-25, 2-26 SDG 8.5, 16.3

GOALS 2022	HIGHLIGHTS 2022	PLANNED 2023
HUMAN RIGHTS	Principles: Ensure business activities comply with human rights	
 Group: Continued implementation of human rights in Group policies, training, etc. Random checks in the subsidiaries 	Group: Group-wide whistleblowing platform NOVOTRUST 	 Group: Continued implementation of human rights in Group policies, training, etc. Random checks in the subsidiaries

Fair Competition & Public Affairs

The NOVOMATIC AG Group Code of Conduct and the NOVOMATIC Supplier Code of Conduct clearly states the company's commitment to fair competition.

NOVOMATIC does not enter into any agreements with competitors that could lead to distortion of competition, division of markets or price fixing. The relevant Group policy on legally compliant behavior in antitrust law sets out specific behavioral obligations in this regard, which are trained throughout the Group via an up-to-date e-learning program. No legal procedures were instituted last year due to anticompetitive conduct.

NOVOMATIC pledges conscientious and transparent dealing with all national authorities, and has even created a binding Code of Conduct for NOVOMATIC AG Public Affairs activities, which can be accessed on the company's website. Representation of interests and exchange of interests take place exclusively in compliance with all legal requirements and in observance of all Group-internal guidelines, in particular the

GOALS 2022	HIGHLIGHTS 2022
FAIR COMPETITION & PUBLIC AFFAIRS	Principles: Clear commitment to fair compe Promote regulated and legal gar
Group:	Group:
Finalize Group-wide roll out of the corruption prevention e-learning program	 Gradual roll-out of a Group-w on complying with antitrust a
 Awareness-raising measures to maintain fair competition and transparency 	

NOVOMATIC Anti-Corruption Group Guideline, which is binding for all companies of the NOVOMATIC AG Group, and the NOVOMATIC Code of Conduct. This particularly applies to commitments to transparency. The persons responsible for public affairs on behalf of the company are, for example, registered with the Austrian Public Affairs and Interest Group Register.

When providing information to stakeholders, the company engages in a fact-based dialog. This particularly applies to the sensitive issue of player protection and gaming addiction prevention. This fact-based discussion, which relies on scientific knowledge, is the foundation for continued effective development and implementation of player protection measures.

(i) www.novomatic.com/verhaltenskodex-fuer-public-affairs-taetigkeiten-der-novomatic-ag-gemaess-ss-7-lobbyg

GRI GRI 206-1

PLANNED 2023

etition aming

wide e-learning program and competition laws

Group:

 Awareness-raising measures to maintain fair competition and transparency



ENJOY WORKING WITH US

TAKING ON RESPONSIBILITY

- NOVOMATIC supports employee development and offers training and continued education opportunities.
- NOVOMATIC considers its employees an important source of innovation to be encouraged.
- NOVOMATIC values the diversity of its staff and stakeholders and treats all of them equally.
- NOVOMATIC creates safe and healthy working conditions in order to avoid accidents and illness.

Employees



23,859 on day of reporting December 31, 2022

18% Staff turnover rate (employee resignations)

Percentage of women



54%

39% In management positions

Training and Further Education





LTIFR (Lost Time Injury Frequency Rate)



IP trademark rights



Awards for Employers



ENJOY WORKING WITH US

Our employees are the foundation of the NOVOMATIC Group's long-term success. Only healthy, motivated employees working under safe conditions create innovation and ensure customer satisfaction.

The figures and graphics presented in this chapter apply, unless otherwise indicated, to all NOVOMATIC AG companies for the reporting period 1.1. to 31.12. or as of the reporting date 31.12. Changes in the data compared with the previous year are explained in the relevant paragraph in this chapter.

Summary of Major Indicators

	2018	2019	2020	2021	2022	Goal
Proportion of women*1	54%	56%	56%	55%	54%	Maintain balance
Of which Gaming Technology	32%	33%	34%	34%	34%	
Of which Gaming Operations	61%	63%	62%	62%	60%	
Of which NOVOMATIC AG	32%	31%	31%	31%	31%	
Women in leadership positions	44%	40%	39%	39%	39%	Maintain diversity
Of which Gaming Technology	22%	21%	21%	20%	25%	
Of which Gaming Operations	52%	49%	48%	48%	47%	
Of which NOVOMATIC AG	13%	17%	19%	11%	12%	
Turnover rate (employee resignations)	18%	17%	12%	18%	18%	Stabilisation despite the dynamic labor market
Of which NOVOMATIC AG	4%	4%	4%	7%	4%	
Sick leave rate ²	54%	57%	51%	51%	64%	Reduction to value before COVID-19 pandemic
Of which Gaming Technology	61%	64%	54%	50%	63%	
Of which Gaming Operations	51%	55%	50%	52%	64%	
Of which NOVOMATIC AG	73%	71%	57%	64%	74%	
Accident rate ³	4.6	4.2	3.8	4.2	3.7	
Of which Gaming Technology	3.9	3.1	2.6	2.7	2.4	
Of which Gaming Operations	4.8	4.6	4.3	4.8	4.2	
Of which NOVOMATIC AG	4.6	2.5	2.7	2.7	2.6	
Training and further education hours per employee ⁴	12.4	10.7	6.8	10.4	14.0	Stabilization at current level
Of which Gaming Technology	10.8	12.0	7.1	10.1	11.1	
Of which Gaming Operations	12.9	10.4	6.7	10.4	14.8	
Of which NOVOMATIC AG	16.5	19.3	6.5	10.3	11.2	

* Total values represent the sum of directly recorded data and the extrapolation for companies not directly recorded in accordance to the NOVOMATIC AG consolidated group.

¹ Share of female employees in total workforce.

² Percentage of employees who were on sick leave for at least one day.

³ Lost Time Injury Frequency Rate (LTIFR) – Number of reportable accidents per million hours worked...

⁴ Average total number of hours per employee.

Our employees are the company's most valuable capital. Talented people who want to help shape the future in an innovative way are always welcome. Employees profit from a creative working environment, exciting tasks, and the potential to apply and further develop their knowledge and skills.

Employees are offered the best possible framework conditions for a healthy, secure, and motivating work environment. This includes wide-ranging offers and activities related to education and training, health, occupational safety, worklife balance, equal opportunities, and diversity. Regardless of their type of employment, all employees have access to the same company offers and social services.

The NOVOMATIC AG Group has roughly 23,859 employees in the scope of consolidation. Of these employees, approximately 3,200 are employed in the Austrian home market including the Greentube Group, and around 1,000 of those at the company's headquarters in Gumpoldskirchen. Almost half of those work in the manufacturing or research and development segments.

All employee-related activities are planned and implemented by the Human Resources (HR) managers at the headquarters and subsidiaries of the NOVOMATIC AG Group. In order to ensure Group-wide coordination and the best possible exchange of information, the Group HR Department maintains an ongoing exchange with the HR managers of the NOVOMATIC subsidiaries, among other things in the context of the regularly held HR Executive Committees and the HR Circle.

In fiscal year 2022, the HR Circle was held twice virtually due to COVID. During the June 2022 Circle, there was a comprehensive discussion of how successful HR management can look in uncertain times beyond the ability to plan ("How can HR deal with uncertainty"). The HR Circle in November 2022 took an in-depth look at the central role of HR in the context of future ESG reporting requirements under the guiding theme of "Sustainable Human Resources Management". The successful virtual format of the HR Circle will be maintained in 2023 in addition to a planned in-person meeting.

As an international group with locations in around 50 countries, NOVOMATIC is also active in Ukraine. Many employees have lost their homes as a result of the war in Ukraine. NOVOMATIC sees it as its duty to provide support to affected colleagues and their families, which is why NOVOMATIC took immediate action in spring 2022. In addition to concrete financial support within the framework of a donation program, Ukrainian employees were taken on in Austria and the surrounding countries. They are now being integrated and supported in the best possible way.

NOVOMATIC is proud to be an attractive employer. This is underlined by the following awards and certificates.

(i) More information on NOVOMATIC as an employer in Austria: www.novomatic.com/karriere.

GRI GRI 2-7

The following sections describe the management approach and some highlights of the HR Department's activities over the last year. These are just a few examples of the numerous measures taken across the entire NOVOMATIC AG Group.

GRI) GRI 3-3

Awards: a Summary

CCA BEST RECRUITERS 22 23 aut	BEST RECRUITERS Gold 22/23 www.bestrecruiters.at	Gold sea electrica
LEADING EM PLOYER OSTEREICH 2022 Exclosely reader in the construction for	LEADING EMPLOYERS Austria 2022 www.leading-employers.org	NOVOM employe compani
BESTER ARBEITGEBER TEST SteteceR 2022 MARKETINISTITUT	BEST EMPLOYER 2022 www.market.at	Best emp regional conditio company
KUNUNS DEN COMPANY WIR LEBEN OFFENHEIT	kununu "TOP Company" & "OPEN Company" www.kununu.com/at/novomatic	The ratin employe speaking ongoing
LEITBETRIEBE AUSTRIA	Recognized as a leading company in Austria www.leitbetriebe.at	NOVOM Entertain Sportwe honored 2022.
beruf und familie	Full certificate berufundfamilie (career and family) Audit www.familieundberuf.at	Renewee addition
BCF BOOL	Seal of Quality in Corporate Health Promotion www.netzwerk-bgf.at	The curr the end period, t submitte
BRAND	Austria Brand Value Study www.europeanbrandinstitute.com	Second p most val



d seal for 2022/2023 and industry win in trical/electronics manufacturing.	since 2017 Gold 2022/2023
/OMATIC is one of the top one percent oloyers in Austria among 40,000 panies.	2019 and 2022
employer in Lower Austria in terms of onal relevance as an employer, working ditions and future fitness of the pany.	2022
rating of "kununu", the largest oloyer rating platform in German- aking countries, is evaluated on an oing basis.	since 2017
/OMATIC AG, ADMIRAL Casinos & ertainment AG and ADMIRAL rtwetten GmbH were once again ored as Austrian Leading Companies in 2.	since 2021 (NAG since 2015)
ewed full certification in 2022 incl. the itional certificate "Mobile Working".	since 2015
current BGF seal of quality is valid until end of 2022. During the reporting od, the seal of quality was successfully nitted for recertification.	since 2017
ond place in the ranking of Austria's t valuable brands.	since 2021

Training and Further Education

The promotion and further development of the high level of competence of NOVOMATIC employees is an essential element in maintaining innovative strength and thus ensuring the sustainable success of the company.

The Learning and Development team continuously develops and implements learning strategies and programs, designs elearnings on current topics, and addresses the training objectives in the various departments and business units as well as the individual training needs of each employee. Blended learning concepts (a combination of face-to-face teaching and e-learning) or new digital formats have also proven their worth in 2022.

The focus of training and development measures is on the acquisition of new skills in the area of digitalization, tailored manager development programs, and talent management.

NOVOTalent is a high potential program that aims to identify and promote talented individuals within NOVOMATIC and to keep them loyal to the company over the long term. The program lasts 24 months and each talent group works on a specific issue or project topic (e.g., "The Paperless Office" as the last completed project topic in the reporting period). In 2022, after a pandemic-related hiatus, the 5th NOVOTalent round was successfully launched with 11 participants.

An increasingly central role in the design of learning programs is being played by awareness measures and training courses to raise awareness of all aspects of cyber security. In 2022, an awareness campaign was launched at the headquarters in Austria and the Netherlands (focus: "building the human firewall"). Comprehensive awareness-raising measures are now being implemented internationally in the Group.

GRI GRI 404-1, -2

O SDG 5.1, 8.2

TRAINING AND FURTHER EDUCATION HOURS PER EMPLOYEE



Average education and training hours in 2022 returned to pre-COVID-19 pandemic levels. The focus was on measures to promote cyber security and on leadership programs

GOALS 2022*	HIGHLIGHTS 2022*	PLANNED 2023*
TRAINING AND FURTHER EDUCATION	Principles: Maintaining and expansion of the high level of employee competence	
 Group and Austria, respectively: Ongoing expansion of tailored internal training and development programs (focus: "internal training versus shortage of skilled workers") Continued development of technical and leadership skills, development of digital and social skills Group-wide competence development regarding system conversion to SAP-HCM Increased loyalty to the company through further training and thus 	 Group and Austria, respectively: Talent recruitment at job and career fairs, conferences, and festivals – in 2022 many of these events were online and a growing number in-person again Design and roll-out of own learning formats concerning cyber security Continued the NOVO-Talent program Implemented specialist management development training with a focus on digital leadership E-learning on a variety of topics (e.g., new data protection regulations, antitrust, corruption, social media, etc.) Redesigned NOVOWelcome Day at NOVOMATIC AG (Austria) – Implemented welcome day for new employees in an in-person event and in a new format 	 Group and Austria, respectively: Continued customized management development programs NOVOManager and NOVOTalent Design of an international NOVOManager program Operational implementa- tion of a further round of the International Casino Management Program (ICMP) Further expansion of learning formats concern- ing awareness raising and prevention of cyber crime
strengthening the employer brand		

* Excerpt

Work Safety and Employee Health

The greatest success factor of our company is motivated, welltrained, but above all healthy employees. Health, safety and security beyond the legally required standard are an integral part of our commitment and responsibility. Long-term business success depends not least on our ability to protect our employees from health and safety risks. Especially in times of a global pandemic, the resilience of our company depends on our health initiatives and the measures we put in place to improve the well-being of our employees across the board.

The international ISO 45001 occupational health and safety standard brings about a systematization of all safety activities, strengthens awareness of (occupational) safety risks and brings about continuous improvement in occupational health and safety. This ensures that the physical and mental health of our employees is guaranteed and proactively protected. Involving employees at all levels in occupational safety and 85

health issues also increases motivation and willingness to perform. Certification in accordance with ISO 45001 is carried out in the Group subsidiaries at various levels.

In 2022, the number of work-related accidents at the head office was again kept at the extremely low level of four accidents with minor consequences (measured in terms of the number of employees and the risks involved in the various trades). These were hand and finger injuries (cuts, bruises, burns) and a bruised rib. Accident cause analyses were carried out for all accidents together with the employee concerned, the manager and the safety specialist, and appropriate measures were taken to prevent a recurrence. The focus is always on creating understanding and awareness through focused instruction.

Measures to improve occupational health and safety include, for example, the appointment of responsible officers in all relevant areas, workplace evaluations and inspections, instruction, the regular inspection and maintenance of all masubstitution of hazardous substances, evacuation and fire extinguishing drills, optimization of workplaces and workflows, training and continuing education for employees, and the use of professionally trained staff.

Occupational Safety and Employee Health

ACCIDENT RATE



The chart represents data that is directly available. As these numbers represent a ratio, extrapolation for the companies not directly recorded in the scope of consolidation is not necessary. There were no fatalities last year.

GRI 403-1, -2, -3, -4, -5, 6, -7, -9

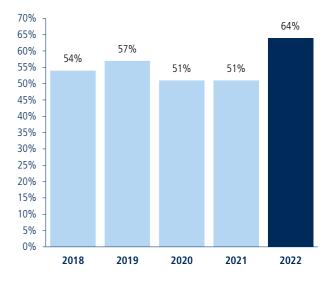
GOALS 2022	HIGHLIGHTS 2022	PLANNED 2023
HEALTH & SAFETY	Principles: The top priority is avoiding accidents and illness and ensuring safety	
 Austria: Further optimize prevention processes in accordance with ISO 45001 Recertification BGF seal of quality Germany: Expand occupational health management Italy: Expand ISO 45001 certification to additional companies 	 Group: Group-wide internal benchmarking of safety performance and exchange of good practices between Group companies Austria: Implementation of a health portal and realization of a Company Day on health topics Germany: Digital health days and introduction of a bicycle lease offer Italy: ISO 45001 certification for Admiral Gaming Network S.r.l. 	 Group: Group-wide internal bench marking of safety perfor- mance and exchange of good practices between Group companies Austria: Recertification audit ISO 45001 Positioning and roll-out of the addiction and burnout prevention programs Evaluation of mental stress
Australia: • Expand current offer of external health services	 United Kingdom: "Mental Health Awareness Week" and "Health and Wellbeing Week" 	The Netherlands:Establishment of a social sustainability program
for employees Latvia: • Annual health checks	 Spain: Introduction of private health insurance for all employees Bosnia: 	Bosnia:Health checks and workshops
Africa: • Continue Safety, Health, Environment and Quality (SHEQ) management training Online:	 Corporate Volunteering for the International Forest Day Poland: Fitness offerings for employees and their families USA: Virtual seminars for a healthier lifestyle 	Latvia: • Development and implementation of an employee well-being program Africa:
Continue and expand the extensive health program	 Australia: Town hall meetings as a forum for open exchange Latvia: Employee survey as the basis for an employee usell basis account 	 Roll-out of a medical screening program Online: Expansion of health and fitness offerings
	 well-being program Online: "Great Place to Work" certification for Greentube GmbH Awarapass raising for montal health in cooperation with 	Recertification as "Great Place to Work" for Greentube GmbH

• Awareness raising for mental health in cooperation with

company psychologists

* Excerpt





The chart includes the directly available data and, in the case of non-available data, the projections of all consolidated companies according to the scope of consolidation. Due to the decline in various COVID-19-related measures (short-time work, home office, official segregation) and the uncertain social conditions (e.g. inflation), a moderate increase in the sickness absence rate is apparent.

(GRI) GRI 403-6

Employee Health

The key to a competitive and successful company is having healthy employees. It is NOVOMATIC's top priority to protect and support employee health as much as possible. This also reduces the number of days lost due to accidents and illness, which cause direct and indirect costs. All employees have access to health-promoting measures, with a dedicated health portal having been implemented in which employees can independently register for various offers.

Across the Group, a large number of health measures are managed in the subsidiaries under the NOVOHealth initiative. As a result of an exchange of good practice at the Group level, improvements in health measures are emerging that in many places go beyond legal requirements.

Ergonomics at the Work Station

Employees are supported with individual consultations, workshops, articles in NOVONET (intranet) and a folder on the topics of ergonomics, exercise and routines for conscious health behavior.

Healthy apprentices – as individuals requiring an extra level of care – are close to NOVOMATIC's heart, which is why it attaches great importance to early information on workplace health and ergonomics. In interactive workshops, our apprentices gained insights into the health-promoting offers at NOVOMATIC and worked through the advantages of an ergonomically optimized working environment.

All employees can communicate on health issues via novohealth@novomatic.com.

🜔 SDG 3.9, 8.8

COVID-19 Employee Protective Measures

A variety of measures in 2022 again ensured that employees and customers were protected as best as possible against a COVID-19 infection.

Group-wide:

- Implementation of a Group Coronavirus Crisis Unit with members from all relevant Group departments, reporting directly to the Executive Board
- Information provided to and communication with subsidiaries regarding COVID-19 preventative measures, organization of crisis units, securing business continuity, etc.
- Strategic purchasing of personal protective equipment for the Group (e.g. masks, disinfectant, gloves)

Austria:

- COVID-19 prevention concepts and COVID-19 prevention representative
- Interdisciplinary team to implement measures to protect against the coronavirus, provide information to employees, etc., and a tracing team to test and track suspected COVID-19 cases (free antigen and PCR testing services available on site)
- Extensive information provided to managers and employees by Group HR and NOVOHealth, as well as regular Board calls
- Ongoing situational adaptation of hygiene and COVID-19 protection measures for employees and customers
- Weekly COVID-19 news to all employees and communication on coronavirus measures, rules of conduct and information via various communication channels, as well as dedicated e-mail hotline for COVID-19-specific issues
- Free distribution of FFP2 and MNS masks, provision of disinfection dispensers and terminals for measuring temperatures
- Option of teleworking and provision of the necessary technical equipment
- Perspex screens for work areas and customer areas

Employee Diversity & Equality

In the NOVOMATIC AG Group, people from four generations, from the most diverse cultural backgrounds and religious faiths work together. With this comes a wide variety of values, beliefs, competencies and skills. Embracing diversity, integration, and equal opportunities is a basic principle of the corporate culture. Doing so also provides a decisive competitive edge and a key factor for sustainable corporate success. In the home market in Austria alone, more than 60 different nationalities work for NOVOMATIC. The Group-wide employer branding campaign "WE ARE NOVOMATIC", launched in 2022, in which employees from different business units introduce themselves in personal interviews, brings to life just how much the company lives and breathes diversity.

NOVOMATIC acknowledges that it is responsible throughout the entire employee life cycle for creating fair working conditions, for example when hiring and selecting personnel, during career development, as part of the compatibility of family and career, and as part of generation management. For years, the Code of Conduct, valid and mandatory for the entire Group, and the Group Equal Opportunities policy, have stated that any type of discrimination within the company or towards third parties (e.g. customers, suppliers) has no place at NOVOMATIC. The commitment to promoting equal opportunities and fairness in the workplace has been enshrined in the Group Equal Opportunities policy, in which NOVOMATIC pledges not to discriminate against anyone on the basis of gender, age, ethnic origin, religion, nationality, physical or mental ability, or sexual orientation.

During the onboarding process and the virtual onboarding videos, the Group's equal opportunity policy is a fixed part of the agenda, along with many other topics.

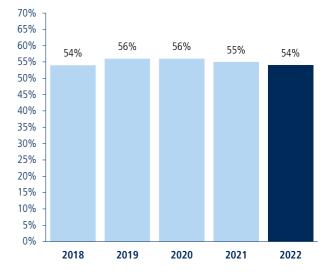
A team headed by the Director Group HR ensures the implementation of the Group Equal Opportunities policy. In the event that employees experience discrimination, or notice that a co-worker is subjected to discrimination, they are able to report the incident via the digital whistleblowing platform NOVOTRUST safely and anonymously.

(i) https://novomatic.com/novotrust

(i) equalopportunities@novomatic.com

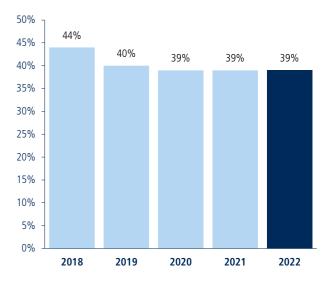
O SDG 5.1, 8.5

89



PROPORTION OF WOMEN ON ALL LEVELS

PROPORTION OF WOMEN IN LEADERSHIP POSITIONS



GRI GRI 2-26, 405-1

HIGHLIGHTS 2022*	PLANNED 2023*	GOALS 2022*	HIGHLIGHTS 2022*
Principles: Promoting diversity and equality for all groups, regardless of ethnicity, religion, gender, sexual orientation, etc.		INNOVATION	Principles: Actively contribute to securing the fut company's success through innovation
 Group: Introduction of flexible working time models where sensible and possible Regular awareness-raising on the topic of diversity within the framework of training courses and events Family-friendly offers Support with personal challenges with a free external confidential counseling hotline ("NOVOHELP") Austria: Continuation of NOVOSilver Family and NOVOMoms & Dads (again face-to-face) Further optimization of the onboarding process 	 Group: Establishment of further diversity measures within the framework of targeted diversity management Continue to design personnel processes in a diversity-friendly manner Further roll out of the "Fair Play" blended learning program on diversity and 	Group and Austria, respectively: • Further expand the digital HR landscape while ensuring absolute data protection and data security	 Group and Austria, respectively: Implementation of HR Master Data in selected Group companies NEW time management system Digital organization management Continuation of the Digital Champ (DCN) Complete redesign of an applicant NOVOMATIC headquarters for virture well as on-site interviews Launch of new recruiting software
 including the welcome website for new employees with a focus on diversity and equal opportunities Introduction of a teleworking policy that allows employees to work more flexibly in terms of space and, in some cases, time, where this makes sense and is feasible 	 Austria: Continuation of the employee loyalty programs "NOVOSilver Family" and "NOVOMoms & Dads" 	* Excerpt	
	 Principles: Promoting diversity and equality for all groups, regardless of ethnicity, religion, gender, sexual orientation, etc. Group: Introduction of flexible working time models where sensible and possible Regular awareness-raising on the topic of diversity within the framework of training courses and events Family-friendly offers Support with personal challenges with a free external confidential counseling hotline ("NOVOHELP") Austria: Continuation of NOVOSilver Family and NOVOMoms & Dads (again face-to-face) Further optimization of the onboarding process including the welcome website for new employees with a focus on diversity and equal opportunities Introduction of a teleworking policy that allows employees to work more flexibly in terms of space and, in some cases, time, where this makes sense and is 	Principles: Promoting diversity and equality for all groups, regardless of ethnicity, religion, gender, sexual orientation, etc.Group:Introduction of flexible working time models where sensible and possibleGroup: • Establishment of further diversity measures within the framework of training courses and events • Family-friendly offersGroup: • Establishment of further diversity measures within the framework of targeted diversity management• Support with personal challenges with a free external confidential counseling hotline ("NOVOHELP")• Continue to design personnel processes in a diversity-friendly manner• Continuation of NOVOSilver Family and NOVOMoms & Dads (again face-to-face)• Further roll out of the "Fair Play" blended learning program on discrimination and bullying• Introduction of a teleworking policy that allows employees to work more flexibly in terms of space and, in some cases, time, where this makes sense and is feasible• Continuation of the em- ployee loyalty programs "NOVOSilver Family" and	Principles: Promoting diversity and equality for all groups, regardless of ethnicity, religion, gender, sexual orientation, etc. INNOVATION Group: • Introduction of flexible working time models where sensible and possible • Establishment of further diversity measures within the framework of training courses and events • Establishment of further diversity measures within the framework of training courses and events • Family-friendly offers • Further expand the digital HR landscape while ensuring absolute management • Continue to design personnel processes in a diversity-friendly manner • Continue to design personnel processes in a diversity-friendly manner • Further roll out of the "Fair Play" blended learning program on discrimination and bullying * Excerpt • Introduction of a teleworking policy that allows employees to work more flexibly in terms of space and, in some cases, time, where this makes sense and is feasible • Continuation of the employee loyalty programs "NOVOSINER Family" and "NOVOMoms & Dads"

• Financial support for yearround child care services

* Excerpt

Innovation

In addition to its high-quality products and services, a great deal of NOVOMATIC's success is based on company and employee innovation. As a top international gaming technology company, it is crucial that NOVOMATIC not only recognize trends early on, but also trigger and drive new trends.

HR Innovation, i.e. innovative thinking and action in day-today HR work while safeguarding data protection and data security, plays a central role in this and is firmly anchored in all HR departments of the NOVOMATIC Group.

Innovation and Research & Development

Innovation and research and development (R&D) are inextricably linked. Investments in R&D are the prerequisite for remaining globally competitive and securing NOVOMATIC's unique business model.

NOVOMATIC runs 27 research & development competence centers in 15 countries. 5,014 intellectual property rights prove that the company is extremely innovative. In addition, NOVOMATIC is committed to partnerships in the areas of technology and innovation.

	PLANNED 2023*
e future and to the ation	
Data Management	Group and Austria, respectively:Further expansion of the digital HR landscape
n Ient ampions Network	 Connection of further Group companies in the course of HR Master Data Management (MDM)
cant lounge at virtual hearings as vare at the head office	 Implementation of use cases as part of participation in the Digi- tal Champions Network (DCN) research cluster

NOVOMATIC AG Annual Report 2022



TAKING ON RESPONSIBILITY

- NOVOMATIC minimizes its environmental footprint through efficient handling of energy and resources, as well as by reducing the waste and emissions that it produces.
- NOVOMATIC strives to make positive contributions to environmental protection using both production and operational measures

Total energy consumption





CO₂ emissions



663,260

Waste



GOING GREEN

The way in which a company handles energy consumption, CO2 emissions, waste and water consumption has a major impact on the environment. The primary goal is to keep the consumption of resources in production operations and the running of gaming facilities as low as possible.

The figures and graphics presented in this chapter apply, unless otherwise indicated, to all NOVOMATIC AG companies for the reporting period 1.1. to 31.12. or as of the reporting date 31.12. Changes in the data compared with the previous year are explained in the relevant paragraph in this chapter.

Summary of Major Indicators

	2018	2019	2020	2021	2022	Goal
Energy consumption in MWh total*1	346,344	389,277	323,329	295,345	385,499	Reduction
Of which Gaming Technology				58,502	67,387	
Of which Gaming Operations				236,842	318,111	
Of which NOVOMATIC AG	21,093	21,393	18,182	20,054	18,271	
CO ₂ emissions in tons total ²	170,888	171,105	137,192	125,740	146,588	Reduction
Of which Gaming Technology				12,944	16,893	
Of which Gaming Operations				112,796	129,695	
Of which NOVOMATIC AG	3,927	3,486	2,179	2,709	2,694	
Scope 1 CO ₂ emissions in tons total	26,811	28,693	22,572	21,908	24,776	Reduction
Of which NOVOMATIC AG	2,614	2,473	2,006	2,297	1,946	
Scope 2 CO ₂ emissions in tons total ³	76,630	85,431	68,287	55,564	81,582	Reduction
Of which NOVOMATIC AG	0	0	0	0	0	
Scope 3 CO ₂ emissions in tons total	67,446	56,981	46,333	48,267	40,230	Reduction
Of which NOVOMATIC AG	1,313	1,012	173	412	749	
Water use in m³ total ⁴	605,440	635,381	492,556	506,618	663,260	Reduction
Of which Gaming Technology				75,134	79,861	
Of which Gaming Operations				431,484	583,399	
Of which NOVOMATIC AG	22,362	20,280	13,461	11,781	13,165	
Waste in tons total ⁵	3,569	9,021	3,458	2,971	2,794	Reduction
Of which NOVOMATIC AG	1,484	1,380	922	574	679	

* Total values represent the sum of directly recorded data and the extrapolation for companies not directly recorded in accordance with the NOVOMATIC AG Group scope of consolidation. Due to better comparability, the values for Gaming Technology and Gaming Operations have been newly included in the summary.

¹ Energy consumption includes electricity, natural gas, transport fuels such as diesel and petrol, heating oil and self-generated energy (photovoltaics). Energy sold was deducted from this value.

² CO₂ emissions consist of CO₂ equivalents (CO₂e) of direct Scope 1 emissions from fuel consumption, indirect Scope 2 emissions from energy consumption and Scope 3 emissions from the operation of sold and rented equipment and air travel. The CO₂ emissions of the rented and sold equipment are included in Gaming Operations.

³ NOVOMATIC AG had no Scope 2 emissions due to the purchase of green electricity.

⁴ Water consumption refers to water used for production, cleaning, sanitation or irrigation. No removal from areas of water stress occurs. ⁵ Waste consists of non-hazardous and hazardous waste. This value is only recorded for the Gaming Technology companies.

Source of conversion factors: German Environment Agency or DEFRA, data as of 2022.

NOVOMATIC is one of the world's leading gaming technology producers. Major work steps are carried out in-house at the Austrian production site in Gumpoldskirchen, where, for example, gaming terminals are produced and refurbished for the Group. The company achieves an unparalleled vertical integration of over 50 percent with its own metal working shop, joinery, printing shop, circuit board assembly, and plastics technology as well as internal assembly and shipping logistics.

Numerous operating resources are processed during the manufacturing stage, ranging from precursors and materials to technology components and electronic parts. Companyowned trucks are available to supplement our suppliers' fleets. In doing so, we consider low-emission transport options and prefer rail transport whenever possible.

Resources such as electricity, water and thermal energy are used in the manufacturing process and in logistics. The majority of environmentally harmful substances are generated during production as a result of waste and waste water as well as by greenhouse gas emissions from energy generation and the combustion of fuels, which are used for the fleets.

In addition to producing high-tech gaming equipment, NOVOMATIC acts as an operator of international gaming facilities such as casinos, electronic casinos or sports betting venues, and provides comprehensive solutions in the field of online, mobile and social gaming as well as lotteries and sports betting. The greatest impact that gaming operations have on the environment is due to the electricity consumed for operating gaming and betting terminals, heating and cooling, and lighting. Water consumption is comparatively low during gaming operations. Using vehicles results in significant emissions from fuel consumption.

NOVOMATIC is aware of the ecological footprint as well as the principle of using resources responsibly, sparingly and efficiently, and pursues the goal of minimizing negative impacts of production operations on the environment, continuously optimizing environmental and resource management, and thus protecting the environment. In accordance with the respective local requirements, the subsidiaries take measures to reduce their ecological footprint, apply appropriate environmental management and share good practice examples of new and successful environmental protection measures. To this end, dedicated environmental management officers are positioned in manufacturing Group companies to implement the necessary steps for operational environmental protection.

Some companies may be in possession of certification for environmental management standard ISO 14001. This certification, together with the requirements of the European Energy Efficiency Act, sets specific targets, which are then monitored by external agencies. In the case of subsidiaries that manage gaming operations, environmental management is sometimes handled by the respective property management company, because most buildings containing gaming operations are not owned by NOVOMATIC or its subsidiaries.

The following sections are intended to provide examples of the highlights of the projects already implemented in the Group and to illustrate the approach taken by management.

GRI GRI 3-3

Energy & Emissions

GOALS 2022*

EMISSIONS

the Group

Branches revitalized

Austria:

Germany:

electricity

• Expand e-mobility

• Expand photovoltaics

• Expand e-mobility and

photovoltaics

Group:

Reduction of energy consumption and the associated CO₂e emissions is of key importance in light of climate change. The gaming industry is not subject to the same challenges as more energy intensive industries but there is still a great deal of energy consumed by manufacture and in particular by gaming operations. NOVOMATIC is determined to continue to reduce this CO₂e footprint in the future.

NOVOMATIC has been securing energy from renewable sources for years and is committed to using clean energy. At locations in Spain, Italy, Romania, North Macedonia. Poland, Australia and Germany solar energy was used in the reporting period. With 320 solar panels, NOVOMATIC Spain's headquarters generates more than half of its required energy, and

HIGHLIGHTS 2022*

ENERGY CONSUMPTION & Principles: Reduce energy consumption and emissions Group: Detailed feedback to com-Report to Executive Board and Supervisory Board on environmental footprint, Group-internal and competitor panies on environmental footprint, recommendabenchmarking, proposed improvement measures tions for improvement and Detailed feedback to companies on environmental sharing of good practices in footprint, recommendations for improvement and sharing of good practices in the Group • Conversion to LED lighting Austria: • ISO 14001 monitoring audit • Expansion of the existing environmental emergency plan • Expand the use of green for emergency preparedness and risk mitigation

- Germany:
- Spain:

fleet

Romania:

Poland:

Italy:

- Increased share of electric-
- Turning off outdoor lighting ity from renewable sources • Expanded e-mobility in the

Italy:

ISO 50001 certification for Allstar S.r.l.

ADMIRAL slot arcades

- Implementation of a policy for saving energy
- Expansion of vehicle fleet to include low-emission vehicles

United Kingdom:

• Installation of charging stations for electric and hybrid vehicles

411 panels installed on the warehouses in Romania offset the total annual energy consumption of the Romanian headquarters. In Germany, a total of 1,430 panels were installed over an area of approximately 3,000 m². NOVOMATIC is also focusing on the expansion of renewable energy in Australia. The company's own photovoltaic plant generates over 306 MWh of green electricity annually. With the construction of a new plant in North Macedonia, an additional 75 MWh was contributed in 2022.

In the future, photovoltaic systems are to be implemented at the Gumpoldskirchen site and in central core markets in order to generate a significant share of the electricity required from solar energy without emissions. The project start for the Gumpoldskirchen site was in 2022.

PLANNED 2023*

- Reduction of lighting times in the branches
- Changeover to motion detectors for outdoor lighting
- Conversion to more energy-efficient coffee machines in

Group and Austria, respectively:

- Large scale installation of photovoltaic
- Further conversion to LED lighting

Germany:

• Group-wide task force "Reduction of fossil energy sources, expansion of renewable energy sources"

Italy:

- Installation of solar panels
- CO₂ compensation for car and air travel

United Kingdom:

• Increase in the number of e-charging stations

The Netherlands:

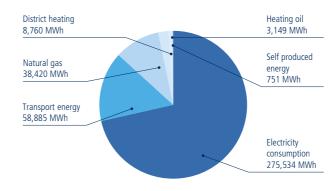
- Installation of solar panels
- Sourcing 100% green energy

Romania:

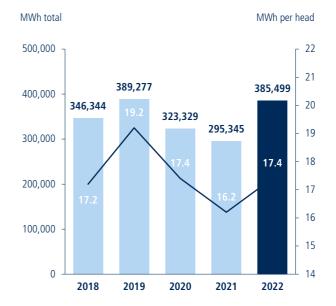
 Environmentally friendly lighting system, e-charging stations, solar panels

GOALS 2022*	HIGHLIGHTS 2022*	PLANNED 2023*
 Serbia: Expand energy conservation measures Green Teams planned to construct and enlarge green spaces 	 Spain: Installation of electric charging stations powered by solar energy Expansion of vehicle fleet to include low-emission vehicles Romania: 	 Serbia: Planting green spaces (corporate volunteering) Bosnia: Minimization of fuel consumption
 North Macedonia: Expand water and energy conservation measures Latvia: Energy-saving measures 	 Expansion of vehicle fleet to include electric vehicles and installation of charging stations Hungary: Exterior lighting optimization 	 Installation of solar panels USA: Move to more energy-efficient headquarters
Australia: • Energy reduced through improved electronic control or renewed consumption sources USA:	 Africa: Move to more energy-efficient headquarters Online: Retrofitting of the building air conditioning system with more energy-efficient equipment Expansion of vehicle fleet to include vehicles with alternative drives and purchase of bikes/e-bikes 	 Africa: Evaluation and installation of solar panels incl. battery at headquarters
Energy-saving measures	•	

TOTAL ENERGY CONSUMPTION BY TYPE



ENERGY CONSUMPTION IN COMPARISON



Energy intensity is calculated based on the respective listed energy consumption for each respective type of energy and as a quotient of the full-time employee equivalents of salaried and other employees excluding absences (e.g., parental leave, long-term sick leave).

Energy Consumption

During production of entertainment equipment, care is taken right from the development stage to ensure that energy-efficient components are selected. Measures to increase the energy efficiency of the devices are also taken on an ongoing basis in the further process in order to keep the burden on resources as low as possible. The majority of NOVOMATIC's electricity consumption, however, comes from gaming facilities which run gaming and betting terminals, as well as other electronic devices. A smaller amount of energy is used for lighting, heating, and air conditioning of the space. NOVOMATIC also consumes fuel in the form of gasoline and diesel for its fleet of vehicles, which is used for technical maintenance work, for example.

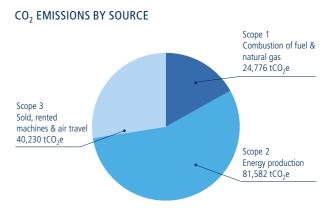
The goal is to continue to reduce total and relative energy consumption in the future.

Emissions

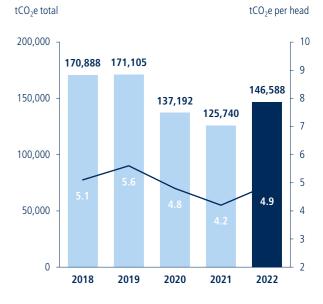
NOVOMATIC is responsible for directly produced CO₂e emissions caused by fuel consumption (Scope 1 emissions). Consumption of electricity and district heating is responsible for CO2e from energy providers (Scope 2 emissions). A further portion of the emissions is caused by air travel required for business and leased or sold gaming terminals (Scope 3 emissions).

The goal is to continue to reduce total and relative CO₂e emissions in the future.

*excerpt



There are no biogenic emissions from biomass combustion or biodegradation.



CO₂ EMISSIONS IN COMPARISON

Scope 3 CO₂e emissions from leased or sold equipment are included in total emissions, but not in per capita emissions. The information per head includes full-time employee equivalents for employees and workers not including absences (e.g., parental leave, long-term sick leave).

GRI 302-1, 3, 305-1, -2, -3, -4

O SDG 7.2, 7.3, 8.4, 13.1

Resource Consumption and Waste Prevention

In terms of NOVOMATIC business activities, it is production of gaming technology, in particular, that consumes various resources. This includes plastics, metals, electronic components, screens, cables, paints and varnish, up to and including timber products and various primary products. Due to the use of numerous different commodities, materials, and primary products in production, the conservation of resources is more than just about complying with local environmental laws, but is in fact a significant cost factor across all measures.

NOVOMATIC is careful to achieve a better yield from the (raw) materials used in production and thus produce less waste. Raw materials used should be fully recyclable and reusable. Resource management is strictly regulated in all production locations and adjusted to match local requirements and conditions.

Water

Water is used as a resource for cleaning and sanitation as well as for watering green areas at the sites. The majority of water consumption occurs in Gaming Operations. The goal is to continue reducing total and relative water consumption on an ongoing basis.

In business operations, care is taken to comply with the regionally applicable minimum standards at all sites.

(R) GRI 303-1,-2,-3

Waste

Production, in particular, produces non-hazardous and hazardous waste.

The analyses carried out in previous years make it clear that the majority of waste produced is non-hazardous. This includes, for example, cardboard, metal, plastic, wood, glass, etc. The smaller amount is taken up by hazardous waste such as varnish, paint, and other hazardous materials. The goal is to continue to reduce total and relative waste volume in the future. Waste that cannot be avoided is separated into various categories, collected, and disposed of in an environmentally compatible way in accordance with the law. In addition to environmental protection, reduction of waste results in fewer costs for waste removal.

GRI 306-1,-2,-3

WATER CONSUMPTION IN COMPARISON



Water from the public water mains is included under water consumption. The information per head includes full-time employee equivalents for employees and workers not including absences (e.g., parental leave, long-term sick leave). The increase is due to the increased resumption of business activities.

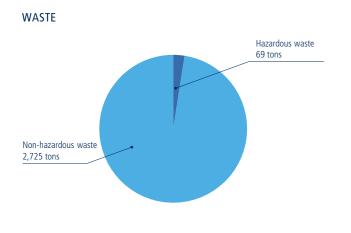
	HIGHLIGHTS 2022*
RESOURCE CONSUMPTION & WASTE	 Principles: Resource conservation and h recyclability and lifespan for
 Group: Detailed feedback to companies on environmental footprint, recommendations for improvement and sharing of good practices in the Group Austria: Improve waste separation and reduction via awareness campaigns Italy: Improve processes for waste management Spain: Measures for waste reduction and improved recycling United Kingdom: Reduce plastic waste at the headquarters Online: Supplier audit on environmental aspects 	 Group: Detailed feedback to compare print, recommendations for good practices in the Group Austria: Increase in the recycling rate Increased refurbishment of properties Germany: Digitalization project to sign with the financial supervisor Italy: Distribution of reusable glass offices and removal of plast coffee machines Donation of used computers United Kingdom: General waste recycling rate Replacement of the previou bags Bosnia: Cooperation with other comproper disposal of electronic packaging materials

 Minimization of hazardous su manufacture of products

* excerpt

PL/	ANI	NE	2 (023	*

ghest possible degree of products	
ies on environmental foot- mprovement and sharing of of recyclable materials roducts and product	 Group: Detailed feedback to companies on environmental footprint, recommendations for improvement and sharing of good practices in the Group
ficantly save paper together authority	 United Kingdom: Increase in the recycling rate of general waste to 100 percent Paperless customer registration
bottles for water in the cups and spoons in the to charitable associations	 Bosnia: Cooperation with suppliers regarding the proper disposal of electronic waste Plastic waste reduction
of 93 percent bags with branded cotton	Estonia: • Switch to e-invoices Online: • Refurbishment of
panies regarding the waste as well as	electronic devices
ubstances in the design and	



Non-hazardous waste includes: Aluminum, glass, paper, cardboard, residual waste, plastic, metal, wood, etc. Hazardous waste includes: batteries, spray cans, paints, oils, etc.

WASTE IN COMPARISON



The information per head includes full-time employee equivalents for employees and workers not including absences (e.g., parental leave, long-term sick leave). Changes compared with the previous year are mainly due to measures to reduce the volume of waste and improve waste separation.

The above-average amount of waste in 2019 was due to the one-off effect of the statutory equipment changeover in Germany.

Recyclability

A large part of NOVOMATIC's equipment is refurbished and reused on the market. Technical updates and statutory requirements mean that used devices are sent to NOVOMATIC to be updated. During this refurbishment process and following an in-depth technical inspection, various components, from monitors to circuit boards, can be replaced in working machines. Functioning components from old machines are removed and refurbished. This means that refurbished components are available at all times. In addition and in some cases, entire used devices can be repaired so that they meet customer requirements. Due to requirements that change from year to year based on customer requests and country-specific regulations, it is not possible to determine a set refurbishment rate. If it is reasonable and the customer requests it, NOVOMATIC aims for a very high refurbishment rate for its

products. Badly damaged devices are removed and the pieces that cannot be recycled are sent to waste disposal in accordance with the law. Some of the devices are refurbished in the country in question and then used again in the market.

A Group-wide circular economy tool was implemented in the reporting period. The application SHEGY enables the international subsidiaries of Novomatic AG to view the stock levels in the group and to buy equipment directly from stock or to sell their own inventories.

In 2022, the Group produced or installed around 40,000 gaming terminals and repaired around 19,000 terminals in the same time period. This represents a refurbishment rate of almost 48 percent.

(GRI) GRI 301-3

ACTIVE IN THE COMMUNITY

- NOVOMATIC makes an important contribution to society through sponsorships, donations and volunteering.
- NOVOMATIC sees itself as active and responsible citizens, investing in the community.
- NOVOMATIC fosters valuable partnerships and sustainable initiatives.

DONATION FOCUS

- Urgent help
- Helping people to help themselves
- Regionality

Selection criteria

- Certification with a donation seal of quality
- Transparency concerning the use of funds
- Long-term nature and scope of the effect

SPONSORSHIP FOCUS

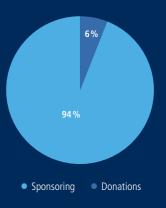
- Sports and competition
- Prevention and player protection
- Arts and culture
- Strengthening the economy

Selection criteria

- International and regional connection
- Promotion of education and talent
- Long-term cooperation before short-term activism

TAKING ON RESPONSIBILITY

Sponsorship and donation expenses in %



ACTIVE IN THE COMMUNITY

NOVOMATIC assumes responsibility as an active participant in society, and supports selected initiatives from the fields of sports, culture, science, and business. Through sponsorships, donations and volunteer work in these areas, we aim to make a lasting and valuable contribution to the community.

NOVOMATIC makes an important contribution to society through social and community involvement in the form of sponsorships, donations and volunteer work.

In addition to the economic and regional importance of the company for the economy, the labor market and tax revenue, it is an integral part of NOVOMATIC's corporate strategy as a leading Austrian and international company to assume social responsibility. The areas in which the company wishes to be active with sponsorships and donations are precisely defined and are evaluated on an ongoing basis. Precisely defined donation and sponsorship criteria and binding corporate guide-lines provide a clear framework for decision-making and action, meaning that external stakeholders have a better idea of exactly which initiatives, donation requests or collaborations in volunteering are supported.

Sponsorship Activities and Partnerships

Sponsorship is indispensable when it comes to existence and diversity of associations and initiatives worthy of support, and at the same time also makes a significant contribution to building and maintaining the great brand awareness and high brand value of NOVOMATIC. Long-term partnerships and transparency in implementation ensure a sustainable positive impact.

Sponsorship focus

- Sports and competition
- Prevention and player protection
- Art & culture
- Strengthening the Economy

Selection criteria

- International and regional connection
- Promotion of education and talent
- Long-term cooperation before short-term activism

NOVOMATIC is continuously approached with a large number of sponsorship requests, which is why the company consistently follows these guidelines when selecting suitable projects. Each inquiry will be reviewed to determine whether it is eligible for sponsorship, and will be answered as quickly as possible.

GRI GRI 3-3

Sports and Competition

NOVOMATIC supports sports associations and clubs, both in competitive and recreational sports. There is a long-standing cooperation with a top athlete in paracycling, for example. Sports and athletic competitions have a special role to play in the gaming industry, yet the defined sponsorship criteria are also applied.

Prevention and Player Protection

Player protection is not just important on-site at gaming facilities, it also takes on central importance in connection with sustainable funding. NOVOMATIC uses long-term partnerships to support initiatives that deliver important scientific information and help to improve prevention options.

The following applies in accordance with the Group-wide Responsible Entertainment policy: "The company does not enter into sponsorship collaborations with organizations such as daycares, elementary schools, youth organizations or at events primarily aimed at children and minors."

Art & Culture

Regional anchoring and international networking are central when it comes to promoting art and culture. For many years, the Group has fostered partnerships for sponsoring cultural institutions, events, as well as associations, both at the regional and international level.

Strengthening the Economy

As an internationally active company, NOVOMATIC sets store by having an open exchange with industry and the economy, Only together can the business location, the labor market and tax revenue be boosted accordingly.

Special emphasis is again placed on regionality here. During the reporting period, there was for example also a cooperation with a Lower Austrian apiary that has been dedicated to sustainable and bee-friendly honey production for over ten years.

🜔 SDG 8.1

Donations and Volunteer Work

NOVOMATIC also supports charitable organizations within the framework of its social commitment. The company always ensures that all donations and grants are used as intended, and that the funds it donates have the greatest possible impact.

Donation focus

- Urgent help
- Helping people to help themselves
- Regionality

103

Selection criteria

- Certification with a donation seal of quality
- Transparency concerning the use of funds
- Long-term nature and scope of the effect

Every year, NOVOMATIC receives a large number of requests for donations, which are evaluated in line with clearly defined priorities and criteria. Suitable initiatives and projects are selected and supported in compliance with binding corporate guidelines. Every request received is considered and answered in a timely manner.

The "Help for Ukraine" campaign was launched during the reporting period at the headquarter in Gumpoldskirchen. Every monetary donation made by NOVOMATIC employees to an aid organization with the Austrian donation seal of quality was doubled by NOVOMATIC.

Another pillar of social commitment at NOVOMATIC is the donation of time and resources. Corporate Volunteering is an initiative through which the company supports socially beneficial projects by making use of the energy, expertise, and time of employees.

As part of the social project "LÖWEN apprentices help", regional institutions with a social, ecological or charitable mission have been supported every year since 2013. A Benjes hedge was erected in the forest and nature kindergarten of the city of Bingen on the Rochusberg during the reporting period. This serves both as a visual screen and also makes a valuable contribution to nature and species conservation, because the wood provides a natural habitat, shelter and food for small animals, such as hedgehogs, birds and insects.

GRI GRI 3-3

ESG Risks

Strategic fields of action	Material topics	Risks	Opportunities	Effect on NOVOMATIC	Effect on non-financial matters
Responsible Entertainment	 Player protection and gaming addiction prevention 	 Player protection violations Loss of customers due to player suspensions 	 Securing and receiving new licenses based on excellent player protection standards Avoiding lawsuits Winning and retaining customers long-term 	 Market limitation / protection Possible fines Lawsuits brought forward by players Improvement / worsening of customer base 	 Problematic player behavior Abuse of products
	Responsible Marketing	Reputational risk	 Additional market opportunities by improving image Stakeholder trust 	 Drop in revenue due to poor image among customers Failure in licensing tenders and bidding processes Lack of qualified applicants 	Reputational loss
Always Compliant	Corruption and money laundering prevention	 Noncompliance with laws Violation of anti-corruption regulations Violations of anti-money laundering (AML) regula- tions Violation of the Code of Conduct (CoC) or other Group policies 	 Proactive fulfillment beyond what is required by law Support in the fight against corruption 	 Possible fines Negative impact on licenses 	• Loss of trust and reputation
	Data Protection	• Violations of the GDPR	• Strengthening customer confidence in the company, products and services	 Complaints Supervisory proceedings and high fines 	Violations of the lawReputational loss
	Avoiding abusive product consumption	Reputational risk	 Additional market opportunities by improving image 	 Drop in revenue due to poor image among customers Failure in licensing tenders and bidding processes 	Reputational loss

105

Risk reduction measures – taking advantage of opportunities

- Compliance, licensing, and responsible entertainment management
- Group wide player protection policy
- Internal audits regarding compliance with the law, with licensing criteria and with internal guidelines
- Employee sensitivity training and other training
- External certification (e.g. G4, TÜV)
- Cooperation with regulatory authorities
- Cooperation with therapy and counseling institutions
- Player suspension systems and biometric concepts
- Helpline
- Personal education and counseling sessions
- Voluntary bans
- Limitation of losses and stakes
- Reputation management
- Coordination of international marketing activities with headquarters
- Binding Code of Conduct for all employees
- Communication campaigns
- Online monitoring
- Binding Code of Conduct for all NOVOMATIC
 employees
- Group-wide compliance management system
- Semi-annual reporting obligations, face-to-face training courses, e-learning courses, AML workshops
- Binding Group policies (e.g. on anti-corruption, KYC contract partner audits, AML)
- Internal audits regarding compliance with the law, licensing criteria, internal guidelines, and binding Group policies
- Due diligence process for contract partner review and KYC measures
- Group-wide whistleblowing platform NOVOTRUST
- Binding Group data protection policy, Group-wide data protection organization with local contacts
- Semi-annual data protection reports
- Data Protection Days and Group-wide e-learning courses
- Training courses and employee sensitization
- Reputation management
- Communication campaigns
- Online monitoring

Strategic fields of action	Material topics	Risks	Opportunities	Effect on NOVOMATIC	Effect on non-financial matters	Risk reduction measures – taking advantage of opportunities
Always Compliant	Supplier Responsibility	 Transgressions along the supply chain 	 Long-term security through stable supply chains Increased security of supply and against failure 	 Supply chain interruptions Negative environmental impacts Potential future regulatory violations 	 Human and labor rights violations Negative environmental impacts 	 Binding code of conduct for all suppliers with ESG criteria Regular supplier checks
	• Human rights	Human rights violations	 Protection of employee rights Improvement of the working environment 	Employee complaintsLegal consequences	• Violation of human rights	 Human resources, equal opportunities and diversity management Internal audits regarding compliance with the law, with licensing criteria and with internal guidelines External certification (e.g. HR requirements) Whistleblowing platform NOVOTRUST UN Global Compact membership
	• Fair competition and public affairs	Noncompliance with laws	 Proactive fulfillment beyond what is required by law 	Possible finesLoss of license	• Violations of the law	 Binding Group directive on legally compliant conduct in competition and antitrust law Guidelines with instructions for action and practical examples Special e-learning course on legally compliant conduct in antitrust law
Enjoy Working with Us	• Training and further education	High employee turnover	Employee retentionSecuring know-howSecuring the future	 Unoccupied positions/functions Loss of know-how Potential bottlenecks in essential activities Recruitment and training costs 	Loss of trust and falling customer satisfaction	 Employer branding and personal marketing Exit interviews Targeted communication vis-à-vis employees Job grading system Employee benefits HR KPI management
	Occupational safety and employee health	 Increased occurrences of sick leave and / or accidents at work Limited occupational safety and health-related incidents 	 Protection of employee health and safety 	 Employee complaints Legal consequences Production downtime/uninter- rupted production Additional costs due to rising number of sick leave days Colleagues overworked and dissatisfied Important know-how (at least temporarily) not available 	 Accidents at work Negative health effects 	 Work safety and health management Internal audits regarding compliance with the law, with licensing criteria and with internal guidelines NAG health management KPI management for improving measures Accident cause analysis External certification (e.g. ISO 45001) Cooperation with an external security team
	Employee diversity and equality	• Any kind of discrimination in the workplace	Protection of employee rights	Lawsuits and legal consequences	 Discrimination and une- qual treatment Violation of human rights Reputational loss 	 Steadfast implementation of the Code of Conduct Equal opportunities policy NOVOTRUST whistleblowing platform and equal opportunities contact point
	Innovation	 Lack of innovation due to lack of employee participa- tion opportunities 	Employee motivation through participation opportunities	 Stagnating organizational development Few employee development opportunities More staff required due to lack of automation and digitalization 	 Non-utilization of employee potential and know-how Loss of innovation 	 Incentive/inventor compensation program and employee suggestion program

Strategic fields of action	Material topics	Risks	Opportunities	Effect on NOVOMATIC	Effect on non-financial matters
Going Green	Energy & Emissions	 Use of environmental re- sources (water, energy, etc.) 	 Reduction of operative costs Reduction of environmental footprint 	 Shortages of water, gas, electricity and raw materials Legal consequences Costs for higher emissions 	 Greenhouse gas emissions Resource consumption Waste
	Resource use and waste reduction	 Physical and transitory climate risks Pollution and large environmental footprint 	 Reduction of operative costs Reduction of environmental footprint 	 Legal consequences Future costs for emissions 	 Greenhouse gas emissions Resource consumption Waste
Active in the Community	 Sponsorship activities and partnerships 	Non-compliance with regulations on donations	Positive effects on researchTreatment and support for player	Legal consequences	Support for player protection research
	 Donations and volunteer work 	and sponsorship	 Positive effect on charitable causes		 Support for charitable initiatives

* ESG ratings and image deterioration / improvement is a potential effect for all ESG risks

GRI GRI 2-25

109

Risk reduction measures – taking advantage of opportunities

- Preventive KPI monitoring
- Expansion of renewable energies
- External certification (e.g. ISO 14001)
- Creation of a sustainability management function
- Measures to adapt to climate change
- Involvement of the Supervisory Board in strategic ESG issues
- Creation of an adequate ESG data basis
- Implementation of a Group-wide sustainability strategy
- ESG training courses
- Preventive KPI monitoring
- Employee awareness raising
- Donation and sponsorship management
- Group policy on contract partner auditing and reporting
- Internal audits regarding compliance with the law, with licensing criteria and with internal guidelines

Table CapEx

						DNSH criteria (Does Not Significantly Harm)													
Code(s) (2)	Absolute CapEx (3)	Proportion of CapEx (4)	Climate change mitigation (5)	Climate change adaption (6)	Water and marine resources (7)	Circular economy (8)	Pollution (9)	Biodiversity and ecosystems (10)	Climate change mitigation (11)	Climate change adaption (12)	Water and marine resources (13)	Circular economy (14)	Pollution (15)	Biodiversity and ecosystems (16)	Minimum safeguards (17)	Taxonomy-aligned proportion of CapEx, year 2022 (18)	Taxonomy-aligned proportion of CapEx, N-1 (19)	Category (enabling activity) (20)	Category (transitional activity) (21)
	Currency EUR	%	%	%	%	%	%	%	Y/N	Y/N	Y/N	Y/N	Y/N	Y/N	Y/N	%	%	E	т

A. TAXONOMY-ELIGIBLE ACTIVITIES

A.1 Environmentally sustainable activities (Taxonomy-aligned)																		
Installation, maintenance and repair of renewable energy technologies	7.6	2,713,322	0.85%	100	0	N/A	N/A	N/A	N/A	Y	Y	Y	Ý	Y	Y	2,713,322	N/A	
CapEx of environmetally sustainable activities (Taxonomy-aligned) (A.1)		2,713,322	0.85%															
A.2 Taxonomy-Eligible but not environmentally sustainable activities (not Taxonomy- aligned activities)																		
Acquisition and ownership of buildings	7.7	95,003	0.03%															
CapEx of Taxonomy-eligible but not environmentally sustainable activities (not Taxonomy- aligned activities) (A.2)		95,003	0.03%															
Total (A.1 + A.2)		2,808,325	0.88%															

B. TAXONOMY-NON-ELIGIBLE ACTIVITIES

Turnover of Taxonomy-non-	244 050 600 74	00.42%
eligible activities (B)	314,950,609.74	99.12%
Total (A + B)	317,758,934.55	100%

The EU Regulation on the Establishment of a Framework to Facilitate Sustainable Investment and Amending the Regulation (EU Taxonomy)

Reporting on taxonomy-compliant and taxonomy-aligned shares of environmentally sustainable economic activities.

In the following, the shares of revenues, capital expenditures and operating expenses related to ecologically sustainable business activities are presented for NOVOMATIC AG.

The individual revenues, investments and operating expenses are each assigned to exactly one economic activity and one environmental goal. Double counting is therefore precluded.

The calculation of the key performance indicators is based on the consolidated financial statements prepared in accordance with International Financial Reporting Standards (IFRS) (see notes to the consolidated financial statements page 158). In the previous year, only the shares of taxonomy-compliant economic activities were mandatory due to a simplification rule. In the reporting year, the disclosure of comparative information is not yet required by law.

For the year 2022, no taxonomy-aligned revenues (total revenues EUR 2,859.932 million) and operating expenses (total operating expenses EUR 2,316.614 million) were identified. 111

Taxonomy-alignment of the investments

For the share of taxonomy-aligned investments (see under A in the CAPEX table), the taxonomy-aligned investments are set in relation to the relevant total investments of the Group.

The denominator of the indicator for capital expenditures includes all additions to intangible assets, property, plant and equipment, and leased assets, as well as additions to rights of use in accordance with IFRS 16, including additions to the aforementioned assets as part of business acquisitions. The relevant additions to the assets to be included came to a total of EUR 2.713 million in the reporting year 2022. The total amount of investments in 2022 was \in 317.759 million, of which 0.85% was taxonomy compliant.

For the determination of the taxonomy-compliant share of economic activities (see under A1 in the CAPEX table), for the assessment of a significant contribution to climate mitigation, investments were analyzed to determine whether they are related to low-carbon activities. Furthermore, compliance with DNSH criteria was checked.

Activities under item 7.7 (Acquisition and ownership of buildings) were deemed taxonomy-aligned, but not taxonomycompliant, as it was not possible to demonstrate the necessary energy efficiency and EPC rating here.

In addition, there were a small number of activities relating to items 4.1, 7.4 and 8.1, which are not reported further due to their lack of materiality.

STATEMENT BY THE **EXECUTIVE BOARD**

The auditor has issued a report on the voluntary audit of the disclosure of the information required in the non-financial report for 2022, which did not give rise to any objections. The information presented in the non-financial report has been prepared in accordance with the GRI Standards issued by the Global Sustainability Standards Board (GSSB), the requirements of sections 243b and 267a of the Austrian Commercial Code (Austrian Sustainability and Diversity Improvement Act, NaDiVeG), as well as Regulation (EU) 2020/852 (Taxonomy Regulation) and the supplementary Delegated Regulations (EU)2021/2178 and (EU) 2021/2139.

We confirm that to the best of our knowledge, this report was written in compliance with Sections 243b and 267a of the Austrian Commercial Code and provides a true and fair view of the non-financial interests of the company.

Gumpoldskirchen, March 27, 2023

The Executive Board of NOVOMATIC AG

Ryszard Presch Executive Board



Johannes Gratz Executive Board

GRI, SDG, UNGC, AND NADIVEG INDEX

The following index provides a summary of the application of relevant Environmental Social Governance and standards implemented by NOVOMATIC.

The following chart presents, in integrated form, the GRI Index as well as references to information regarding the SDG goals, UNGC Principles and the NaDiVeG requirements (see p. 54).

The material issues are listed based on their priority within the materiality matrix. In addition to a GRI label per material issue, the name used in the Annual Report is listed in brackets.

The index shows the applied guidelines and standards in each column. The rows contain the SDG Goals, the UNGC Principles, GRI Indicators, and NaDiVeG requirements. The order of the contents is based on the GRI standards' standard information, and the priority of those issues identified as material.

GRI standard	GRI information	Page numbers and references	Explanation regarding information required by GRI, SDGs, UNGC, NaDiVeG and omissions in accordance with GRI
GRI 1: 2021 B			
GRI 1	Novomatic AG has reported in accordance with the GRI standards for the period 2022.		
GRI 2: Genera	al Disclosures 2021		
GRI 2-1	Organizational details	Pages 6 – 7, 12 – 13	NOVOMATIC AG, Wiener Strasse 158, 2352 Gumpoldskirchen, Austria See "NOVOMATIC AG Group Organization Chart", "NOVOMATIC Worldwide Activities"
GRI 2-2	Entities included in the organization's sustainability reporting	Pages 220 – 225	See "Other disclosures". Non-financial disclosures and data in the non-financial report we directly or extrapolated to the NOVOMATIC AG group of consolidated companies.
GRI 2-3	Reporting period, frequency and contact point	Pages 56 – 57	
GRI 2-4	Restatement of information	Page 57	Explanations within the text, as well as in footnotes in the case of key figures and graphi
GRI 2-5	External audit	Pages 122– 124, 235	This non-financial report was audited by the certified public accounting firm Deloitte Aud GmbH in regard to selected information and fulfillment of the requirements in the Austr Improvement of Sustainability and Diversity. For details see "Audit Report on the Indeper Non-Financial Reporting" as well as "Report of the Supervisory Board of Novomatic AG".
GRI 2-6	Activities, value chain and other business relationships	Pages 6 – 7, 12 – 13, 14 – 15, 24 – 39, 46 - 47, 77, 126 – 235	See "NOVOMATIC AG Group Organizational Chart", "NOVOMATIC Worldwide Activities" NOVOMATIC AG Group", "NOVOMATIC in Detail", "NOVOMATIC Consolidated Financial
GRI 2-7	Employees	Page 82, See key figures appendix to the non-financial report	
GRI 2-8	Workers who are not employees		The information is currently not available to the extent required for publication. Steps will be taken in the future to establish a corresponding database and to ensure dat.
GRI 2-9	Governance structure and composition	Pages 53, 228	
GRI 2-10	Nomination and selection of the highest governance body		The information is currently not available to the extent required for publication. Steps will be taken in the future to establish a corresponding database and to ensure dat.
GRI 2-11	Chairman of the highest governing body		The chairperson of the highest governance body is not an executive officer in the organiz
GRI 2-12	Role of the highest governance body in overseeing the management of impacts	Pages 46 – 47, 53	
GRI 2-13	Delegation of responsibilities for managing impacts	Page 53	
GRI 2-14	Role of the highest governance body in sustainability reporting	Page 53	
GRI 2-15	Conflicts of interest	Pages 71 – 72, 78	No conflicts of interest known or reported in the reporting period.
GRI 2-16	Communication of critical concerns	Pages 71 – 72	Investigations were commissioned by Group Audit in two cases in 2022 following consulta Chairman of the Compliance Committee and the NAG Executive Board.
GRI 2-17	Collective knowledge of the highest governance body	Page 53	
GRI 2-18	Evaluation of the performance of the highest governance body		Not applicable as no measurable sustainability goals.
GRI 2-19	Remuneration policies		Information not available. This information is currently not available at the head office in view of the fact that indiv companies have autonomous salary policies. As regards the future, steps for building up a database and ensuring data quality are being developed.
GRI 2-20	Process to determine remuneration		Information not available. This information is currently not available at the head office in view of the fact that indiv companies have autonomous salary policies. As regards the future, steps for building up a database and ensuring data quality are being developed.
GRI 2-21	Annual total compensation ratio		Information not available. This information is currently not available at the head office in view of the fact that indiv companies have autonomous salary policies. As regards the future, steps for building up a database and ensuring data quality are being developed.
GRI 2-22	Statement on sustainable development strategy	Page 23	See "Foreword by the Executive Board"
GRI 2-23	Policy commitments	Pages 43, 44 – 45, 78	
GRI 2-24	Embedding policy commitments	Pages 44 – 45, 53	
GRI 2-25	Processes to remediate negative impacts	Pages 71 – 72, 78, 104 – 109	
GRI 2-26	Mechanisms for seeking advice and raising concerns	Pages 71 – 72, 78 – 89	
GRI 2-27	Compliance with laws and regulations	Page 73	It is our understanding that material breaches constitute violations of substantive criminal legally established by the courts, such as convictions of persons authorized to represent the directors, authorized signatories) and Group companies (by way of association responsibility property crimes (such as fraud, theft, embezzlement, etc.), money laundering, terrorist fir violations. Following the mandatory semi-annual reports for all over 200 active Group computed to us for the current reporting period.
GRI 2-28	Memberships in associations and interest groups	Page 49	
GRI 2-29	Approach to stakeholder engagement	Pages 43, 46 – 47, 52 – 53	
GRI 2-30	Collective bargaining agreements		In countries in which there are corresponding provisions for collective bargaining, these a employment contracts. For employees not covered by collective bargaining agreements, t currently not available to the extent required for publication. As regards the future, proce corresponding database and ensuring the related data quality will be developed.

ns	SDG Goals UN Global Compact Principles NaDiVeG Requirements
	Matter days have been discharged to a discharged for a second
	National, union-based and international frameworks
,	Business model
were recorded	Business model
hics.	
nics. udit Wirtschaftsprüfungs trian Law on the endent Assurance on ".	
s", "Development of the al Statement"	Business model
	Business model
ata quality.	Business model
ata quality.	
nization.	
ltation with the	
lividual countries and o an appropriate	
lividual countries and o an appropriate	
lividual countries and o an appropriate	
	UNGC: Principles 1 & 7 SDG 16 Peace, Justice and Strong Institutions,
	Target 16.3
nal law that have been the company (managing bility) for corruption, financing, or antitrust ompanies, no such	
e apply to the	
, the information is ocesses for establishing a	

			Explanation regarding information required by GRI, SDGs, UNGC, NaDiVeG and omissions	SDG Goals UN Global Compact Principles
GRI standard	GRI information	Page numbers and references	in accordance with GRI	NaDiVeG Requirements
GRI 3: Materia	l topics 2021			
GRI 3-1	Process to determine material topics	Pages 46 – 47, 52	The identification and delimitation of material fields of action is provided by the materiality matrix and the description provided in each section (for material issues, see the headings in this index). The impact of business activities, as well as participation of the organization in same, are displayed in the representation of the value-added chain, as well as per issue in the relevant chapters. Limitations and exclusions are covered in the GRI, SDG, UNGC, and NaDiVeG Index.	
GRI 3-2	List of material topics	Pages 44 – 45		
GRI 3-3	Management of material topics	Pages 59, 72, 82, 94, 102, 103	The management approach to strategic ESG fields of action is explained in the CR & ESG Management chapter. The management approach for the material issues in these fields of action is explained at the beginning of each chapter on the issue, and a short description is given for each section on the issue. In addition, the summary pages at the beginning of each chapter provide information on goals, measures taken in previous years, and measures for the coming year. The CR & ESG Management chapter describes in detail how the effectiveness of the management approach is audited and improved for each issue. The chapter Always Compliant describes the mechanism for auditing the management approach.	Applied due diligence processes
Player Protect	on (no GRI Standards)			
No GRI Indicator	Information on dealing with player protection	Pages 58 – 69	No GRI, SDG, UNGC, and NaDiVeG equivalents	
GRI 416: Custo	mer Health and Safety (2016)			
GRI 416-1	Assessment of the health and safety impacts of product and service categories	Pages 58 – 69	100 percent of material product and service categories are evaluated both in terms of effect on the health and safety of customers and in regard to how they might be improved upon.	Industry-specific issues
GRI 417: Mark	eting and Labeling 2016 (Responsible Marketing)			
GRI 417-1	Requirements for product and service information and labeling	Page 59, 69	100 percent of products and services offered by the Group must comply with all relevant legal requirements. Not only that, the social, ecological, and governance aspects listed in the Group Guidelines apply to all subsidiaries.	Industry-specific issues
GRI 205: Anti-	corruption 2016 (Corruption & Money Laundering Prevention)			
GRI 205-2 GRI 205-3	Communication and training about anti-corruption policies and procedures Confirmed incidents of corruption and actions taken	Pages 73 Page 73	18,350 employees trained in anti-corruption	SDG 16 Peace, Justice and Strong Institutions, Target 16.5 UNGC: Principle 10 NaDiVeG: Fighting corruption and bribery SDG 16 Peace, Justice and Strong Institutions,
				Target 16.5 UNGC: Principle 10 NaDiVeG: Fighting corruption and bribery
GRI 201: Econ	omic Performance 2016 (Local Anchoring)			
GRI 201-1	Direct economic value generated and distributed	Pages 126 – 235, 242	"Consolidated Financial Statement", "Financial Performance", "Important Key Figures", and "Segment Analysis"	SDG 8 Decent Work and Economic Growth, Targets 8.1, 8.2
GRI 401: Empl	pyment (2016)			
GRI 401-1	New employee hires and employee turnover Further information on age groups, gender, etc. is not reported due to data availability.	See key figures appendix to the non-financial report	Further data on age groups, gender, etc. are not reported due to the data situation.	SDG 3 Good Health and Wellbeing, Target 3.9 NaDiVeG: Social and employee issues
	pational Health and Safety 2018 (Occupational Safety & Employee Health)			
GRI 403-1	Occupational health and safety management system	Pages 85 – 87		SDG 3 Good Health and Wellbeing, Target 3.9 NaDiVeG: Social and employee issues
GRI 403-2	Hazard identification, risk assessment, and incident investigation	Pages 85 – 87		SDG 3 Good Health and Wellbeing, Target 3.9 NaDiVeG: Social and employee issues
GRI 403-3	Occupational health services	Pages 85 – 87		SDG 3 Good Health and Wellbeing, Target 3.9 NaDiVeG: Social and employee issues
GRI 403-4	Worker participation, consultation, and communication on occupational health and safety	Pages 85 – 87		SDG 3 Good Health and Wellbeing, Target 3.9 NaDiVeG: Social and employee issues
GRI 403-5	Worker training on occupational safety and health	Pages 85 – 87		SDG 3 Good Health and Wellbeing, Target 3.9 NaDiVeG: Social and employee issues
GRI 403-6	Promotion of worker health	Pages 85 – 87		SDG 3 Good Health and Wellbeing, Target 3.9 NaDiVeG: Social and employee issues
GRI 403-7	Prevention and mitigation of occupational health and safety impacts directly linked by business relationships	Pages 85 – 87		SDG 3 Good Health and Wellbeing, Target 3.9 NaDiVeG: Social and employee issues
GRI 403-9	Work-related injuries	Pages 85 – 87, see key figures appendix to the non-financial report	Information on non-employees and a detailed breakdown of work-related injuries with serious consequences are not reported due to limitations on data.	SDG 8 Decent Work and Economic Growth, Target 8.8 NaDiVeG: Social and employee issues
GRI 418: Custo	mer Privacy 2016 (Data Protection)			
GRI 418-1	Substantiated complaints concerning breaches of customer privacy and losses of customer data	Page 75		SDG 16 Peace, Justice and Strong Institutions, Target 16.3 NaDiVeG: Industry-specific issues

GRI standard	tandard GRI information Page numbers and references in accordance with GRI		Explanation regarding information required by GRI, SDGs, UNGC, NaDiVeG and omissions in accordance with GRI	SDG Goals UN Global Compact Principles NaDiVeG Requirements
GRI 405: Divers	ity and Equal Opportunity 2016 (Employee Diversity & Equality)			
GRI 405-1	Diversity of governance bodies and employees	Page 89, see key figures appendix to the non-financial report	The percentage of salaried employees per category of salaried employee was not reported due to the data situation.	SDG 5 Gender Equality, Target 5.1 SDG 8 Decent work and Economic Growth, Target 8.5 UNGC: Principle 6 NaDiVeG: Social and employee issues
GRI 404: Traini	ng and Education 2016			
GRI 404-1	Average hours of training per year per employee	Page 84, see key figures appendix to the non-financial report	Division based on gender and category of salaried employee was not reported due to the data situation.	SDG 4 Quality Education, Target 4.5 SDG 5 Gender Equality, Target 5.1 SDG 8 Decent Work and Economic Growth, Targets 8.2, 8.5 NaDiVeG: Social and employee issues
GRI 404-2	Programs for upgrading employee skills and transition assistance programs	Pages 84-85	"Enjoy Working with Us", "Training and Further Education", "Employee Diversity & Equality"	SDG 4 Quality Education SDG 8 Decent Work and Economic Growth, Target 8.5 NaDiVeG: Social and employee issues
GRI 308: Suppl	er Environmental Analysis 2016 (Supplier Responsibility)			
GRI 308-1	New suppliers that were screened using environmental criteria	Page 77		UNGC: Principles 8 & 9 NaDiVeG: Environmental concerns
GRI 414: Suppl	er Social Assessment 2016 (Supplier Responsibility)			
GRI 414-1	New suppliers that were screened using social criteria	Page 77		SDG 8 Decent Work and Economic Growth, Target 8.8 NaDiVeG: Social and employee issues
GRI 306: Waste	2020 (Waste)			
GRI 306-1	Waste generation and significant waste-related impacts	Pages 98 – 100		SDG 3 Good Health and Wellbeing, Target 3.9 SDG 12 Responsible Consumption and Production, Target 12.5 UNGC: Principles 7 & 8 NaDiVeG: Environmental concerns
GRI 306-2	Waste according to type and removal procedure	Pages 98 – 100, see key figures appendix to the non-financial report	The breakdown of removal procedures and waste removal methods was not reported due to the data situation.	SDG 3 Good Health and Wellbeing, Target 3.9 SDG 12 Responsible Consumption and Production, Target 12.5 UNGC: Principles 7 & 8 NaDiVeG: Environmental concerns
GRI 306-3	Waste generated	Page 98 – 100		SDG 3 Good Health and Wellbeing, Target 3.9 SDG 12 Responsible Consumption and Production, Target 12.5 UNGC: Principles 7 & 8 NaDiVeG: Environmental concerns
GRI 301: Mater	ials (Resource Consumption, Recyclability) 2016			
GRI 301-3	Recycled products and their packaging materials	Page 100	Packaging materials were not included in the report due to the data situation.	UNGC: Principles 7 & 8 NaDiVeG: Environmental concerns
GRI 302: Energ	y 2016 (Energy Consumption & Emissions)			
GRI 302-1	Energy consumption within the organization	Page 97, see key figures appendix to the non-financial report	The share of fuel consumption from renewable sources is currently not available to the extent required for publication. Steps will be taken in the future to establish a corresponding database and to ensure data quality.	SDG 7 Affordable and Clean Energy, Targets 7.2, 7.3 SDG 8 Decent Work and Economic Growth, Target 8.4 SDG 12 Responsible Consumption and Production, Target 12.5 SDG 13 Climate Action, Target 13.1 UNGC: Principles 7 & 8 NaDiVeG: Environmental concerns
GRI 302-3	Energy intensity	Page 97, see key figures appendix to the non-financial report		SDG 7 Affordable and Clean Energy, Targets 7.2, 7.3 SDG 8 Decent Work and Economic Growth, Target 8.4 SDG 12 Responsible Consumption and Production, Target 12.5 SDG 13 Climate Action, Target 13.1 UNGC: Principles 7 & 8 NaDiVeG: Environmental concerns
GRI 305: Emissi	ons 2016 (Energy Consumption & Emissions, Emissions From Transport & Logi	istics)		
GRI 305-1	Direct greenhouse gas emissions (scope 1)	Page 97, see key figures appendix to the non-financial report		SDG 3 Good Health and Wellbeing, Target 3.9 SDG 13 Climate Action, Target 13.1 UNGC: Principles 7 & 8 NaDiVeG: Environmental concerns
GRI 305-2	Indirect greenhouse gas emissions (scope 2)	Page 97, see key figures appendix to the non-financial report	Only market-based emissions are reported.	SDG 3 Good Health and Wellbeing, Target 3.9 SDG 13 Climate Action, Target 13.1 UNGC: Principles 7 & 8 NaDiVeG: Environmental concerns

GRI standard	GRI information	Page numbers and references	Explanation regarding information required by GRI, SDGs, UNGC, NaDiVeG and omissions in accordance with GRI	SDG Goals UN Global Compact Principles NaDiVeG Requirements
GRI 305-3	Other indirect (Scope 3) greenhouse gas emissions	Page 97, see key figures appendix to the non-financial report		SDG 3 Good Health and Wellbeing, Target 3.9 SDG 13 Climate Action, Target 13.1 UNGC: Principles 7 & 8 NaDiVeG: Environmental concerns
GRI 305-4	Intensity of greenhouse gas emissions	Page 97, see key figures appendix to the non-financial report		SDG 3 Good Health and Wellbeing, Target 3.9 SDG 13 Climate Action, Target 13.1 UNGC: Principles 7 & 8 NaDiVeG: Environmental concerns
GRI 206: Ant	i-competitive Conduct 2016 (Fair Competition)			
	Legal procedures due to anti-competitive conduct, anti-trust and monopoly activities	Page 79		SDG 16 Peace, Justice and Strong Institutions, Target 16.3
Public Affairs	s (no GRI Standards)			
	Information on public affairs activities	Page 79	No GRI or UNGC equivalents.	NaDiVeG: Industry-specific issues
GRI 303: Wat	er and Effluents 2018 (Resource Consumption)			
GRI 303-1	Interactions with water as a shared resource	Page 98		UNGC: Principles 7 & 8 NaDiVeG: Environmental concerns
GRI 303-2	Management of water discharge-related impacts	Page 98		UNGC: Principles 7 & 8 NaDiVeG: Environmental concerns
GRI 303-3	Water withdrawal	Pages 98, see key figures appendix to the non-financial report		UNGC: Principles 7 & 8 NaDiVeG: Environmental concerns
Innovation (I	no GRI Standards)			
	Innovation data	Page 90 – 91	No GRI or UNGC equivalents.	UNGC: Principle 9 NaDiVeG: Industry-specific issues
Sponsoring A	Activities & Donations (no GRI Standards)			
	Information on sponsoring activities, donations, and volunteer work	Pages 101 – 103	No GRI or UNGC equivalents.	NaDiVeG: Industry-specific issues

AUDIT REPORT OF THE INDEPENDENT ASSURANCE

on Non-Financial Reporting

Introduction

We have performed procedures to obtain limited assurance as to whether any matters have come to our attention that cause us to believe that the (consolidated) non-financial report as of December 31, 2022 has not been prepared, in all material respects, in accordance with the reporting criteria. The reporting criteria consist of the GRI-Standards issued by the Global Sustainability Standards Board (GSSB) and the reporting requirements mentioned in §§ 243b and 267a UGB (NaDiVeG).

Furthermore, we have performed procedures to obtain limited assurance as to whether any matters have come to our attention that cause us to believe that the EU taxonomy information disclosed is not prepared, in all material respects, in accordance with Art. 8 of Regulation (EU) 2020/852 (Taxonomy Regulation).

Responsibility of the management

The legal representatives of NOVOMATIC AG are responsible for the preparation of the report content in accordance with the reporting criteria and for the selection of the disclosures to be verified. The reporting criteria consist of the GRI-Standards issued by the Global Sustainability Standards Board (GSSB) and the reporting requirements mentioned in §§ 243b and 267a UGB (NaDiVeG). Furthermore, they are responsible for reporting the disclosed information on the EU taxonomy in accordance with Art. 8 of Regulation (EU) 2020/852 (Taxonomy Regulation). This responsibility includes the selection and application of appropriate methods for preparing the report, making assumptions and estimates of individual non-financial disclosures that are plausible under the given circumstances. The responsibility further includes the internal controls, which have been determined as necessary by the management to enable the preparation of a (consolidated) non-financial report that is free from misstatement, whether due to fraud or error.

Responsibility of the Auditor

Our responsibility is to express a limited assurance opinion as to whether any matters have come to our attention that cause us to believe that the (consolidated) non-financial report as of December 31, 2022 has not been prepared, in all material respects, in accordance with the reporting criteria. The reporting criteria consist of the GRI-Standards issued by the Global Sustainability Standards Board (GSSB) and the reporting requirements mentioned in §§ 243b and 267a UGB (NaDiVeG).

Furthermore, it is our responsibility to express a limited assurance opinion as to whether any matters have come to our attention that cause us to believe that the EU taxonomy information disclosed is not prepared, in all material respects, in accordance with Art. 8 of Regulation (EU) 2020/852 (Taxonomy Regulation).

We conducted our engagement in accordance with the International Standard on Assurance Engagements ISAE 3000 (Revised), "Assurance Engagements Other Than Audits or Reviews of Historical Financial Information" issued by the International Auditing and Assurance Standards Board (IAASB) in order to obtain limited assurance on the subject matters. ISAE 3000 (Revised) requires us to plan and perform the engagement in a way that enables us to obtain limited assurance that nothing has come to our attention that causes us to believe that the (consolidated) non-financial report has not, in any material aspect, been prepared in accordance with the GRI-Standards and §§ 243b and 267a UGB (NaDiVeG), and that the disclosed information on the EU taxonomy has not been prepared in accordance with Art. 8 of Regulation (EU) 2020/852 (Taxonomy Regulation).

In a limited assurance engagement, the evidence-gathering procedures are more limited than in a reasonable assurance engagement and therefore, less assurance can be obtained. The choice of audit procedures lies in the due discretion of the auditor.

As part of our audit, we have performed, inter alia, the following audit procedures and other activities as far as they are relevant to the limited assurance engagement:

- Interview of the employees named by NOVOMATIC AG regarding the sustainability strategy, the sustainability principles and the sustainability management
- Interviews of employees of NOVOMATIC AG to assess the methods of data collection, data processing and internal controls
- Matching the non-financial disclosures shown in the (consolidated) non-financial report with the documents provided
- Video conference with the people responsible for the nonfinancial indicators of British subsidiaries
- Conducting a media analysis
- Review of the disclosed information according to §§ 243b and 267a UGB and GRI-Standards
- Review of the disclosed information on the EU taxonomy for compliance with Art. 8 of Regulation (EU) 2020/852 (Taxonomy Regulation)

We believe that the audit evidence we have obtained is sufficient and appropriate to serve as a basis for our assessment.

The objective of our engagement is neither an audit of financial statements nor an auditor's review of financial statements. Likewise, neither the detection and clarification of criminal offences, such as embezzlement or other acts of breach of trust and administrative offenses, nor the assessment of the effectiveness and efficiency of the management is the object of our engagement.

Summarized Conclusion

Based on our work, nothing has come to our attention that causes us to believe that the (consolidated) non-financial report of NOVOMATIC AG as of December 31, 2022, has not, in any material aspects, been prepared in accordance with GRI-Standards.

Furthermore, nothing has come to our attention that causes us to believe that the reporting requirements of §§ 243b and 267a UGB (NaDiVeG) are not met by the (consolidated) nonfinancial report.

Additionally, based on our audit procedures, nothing has come to our attention that causes us to believe that the disclosed information on the EU taxonomy has not been prepared in accordance with Art. 8 of Regulation (EU) 2020/852 (Taxonomy Regulation).

Conditions of Engagement

The basis for this engagement are the "General Conditions of Contract for the Public Accounting Professions", as issued by the Chamber of Tax Advisers and Auditors in Austria (according to appendix). In accordance with chapter 7 of these terms and conditions, our liability shall be limited to intent and gross negligence. In cases of gross negligence, the maximum liability is limited to a maximum of five times the fee. This amount constitutes a total maximum liability cap, which may only be utilized once up to this maximum amount, even if there is more than one claimant or more than one claim has been asserted.

Vienna, March 27, 2023

Deloitte Audit Wirtschaftsprüfungs GmbH

Gerhard Marterbauer Certified Public Accountant


*) **Attention:** This report has been translated from German to English for referencing purposes only. Please refer to the officially legally binding version as written and signed in German. Only the German version is the legally binding version.

TEAMWORK

We are united. We are NOVOMATIC.

NOVOMATIC CONSOLIDATED FINANCIAL STATEMENT

- 128 Management Report on the Consolidated Financial Statement
- 154 Consolidated Balance Sheet
- 155 Consolidated Income Statement
- 158 Notes to the Consolidated Financial Statement
- 229 Statement by the Executive Board
- 230 Auditor's Report on the Consolidated Financial Statement
- 235 Supervisory Board Report



NOVOMATIC AG MANAGEMENT REPORT

for the 2022 Consolidated Financial Statement, NOVOMATIC AG, Gumpoldskirchen

(1) Purpose of the Business and Strategy

NOVOMATIC¹ is a globally operating, integrated gaming technology and entertainment group with over 40 years of experience as a producer of innovative high-tech gaming equipment. The Group develops, manufactures and sells gaming products, lottery technologies and networked system solutions for domestic and international gaming and betting markets. NOVOMATIC furthermore operates around 2,100 gaming facilities, which include casinos, slot arcades, sports betting outlets and bingo facilities.

In addition to the development of terrestrial gaming equipment, the NOVOMATIC AG Group's business activity also covers the development of game content for licensed online and offline suppliers as well as the operation of online gaming and sports betting platforms.

NOVOMATIC pursues a strategy of vertical integration within the gaming industry, meaning it acts as a manufacturer of state-ofthe-art gaming equipment as well as an operator of gaming facilities. In the years since its establishment, this has contributed significantly to the success of the Company. With this integrated approach, the Group is able to introduce newly developed products into the marketplace very quickly, gain insights into their potential success and subsequently influence the development of new technologies in a goal-oriented manner.

(2) Economic Conditions

Macroeconomic Development

Macroeconomic development in 2022 was strongly influenced by several factors. The conflict between Russia and Ukraine that broke out in February 2022 led to an energy crisis, particularly in Europe, which caused the cost of living to soar and hampered economic activity. Renewed COVID-19 outbreaks in the first half of 2022 in China, accompanied by strict lockdown regulations, some of which continued until December, also caused bottlenecks in global supply chains. Rising inflation rates worldwide represented a third far-reaching factor behind declining global economic growth in 2022. The second half of the year in particular saw a steady rise in headline inflation across all markets. While higher private consumption, rising investment and extensive fiscal policy measures ensured stronger-than-expected growth in the third quarter, the final months of 2022 again saw a downward trend in global economic output.

The increase in global GDP in 2022 is forecast to come in at 3.4 percent², while the euro area is predicted to see an increase of 3.5 percent³.

¹ In this management report, the terms "NOVOMATIC", "Group" and "NOVOMATIC AG Group" refer to the group of consolidated companies included in the consolidated financial statement for NOVOMATIC AG. ² According to the World Economic Outlook Update dated January 2023 provided by the International Monetary Fund (IMF)

³ According to the European Economic Forecast Winter 2023.

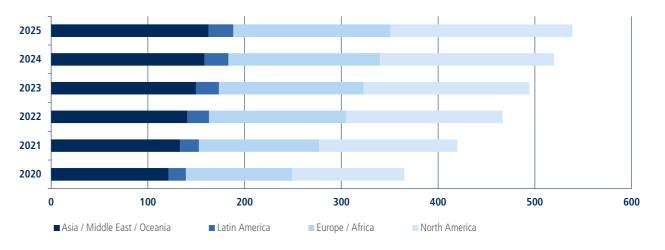
Economic growth in %*	2023f	2022	2021
Austria	0.5	4.8	4.6
Germany	0.2	1.8	2.6
Italy	0.8	3.9	6.7
United Kingdom	-0.6	4.1	7.6
Spain	1.4	5.5	5.5
Netherlands	0.9	4.4	4.9
Central and Eastern Europe	1.5	0.7	6.9
USA	1.4	2.0	5.9
Latin America	1.8	3.9	7.0
World	2.9	3.4	6.2

⁶ Growth in Austria, Germany, Italy, Spain and the Netherlands are taken from the Winter 2023 economic forecast of the European Union. Growth in the UK, Central and Eastern Europe, the United States, Latin America and the world is taken from the International Monetary Fund's January 2023 World Economic Outlook Update. The previous year's data were updated on the basis of the available reports.

Development of the Gaming Market

WORLDWIDE GAMING REVENUES

in billion USD (source: GBGC)

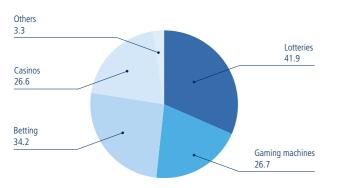


Global gaming revenues came to USD 466.7 billion in 2022, according to the Global Gambling Report by Global Betting and Gaming Consultants (GBGC), exceeding 2019 levels before the outbreak of the COVID-19 pandemic. The year-on-year increase amounts to 11.2 percent. The highest increase was recorded in the betting sector, which generated around 16.6 percent higher revenues in 2022 than in 2021, growth that is due in part to the steadily expanding digital infrastructure and mobile access options. GBGC experts forecast global gaming revenues of USD 494.3 billion for 2023.

In Europe, NOVOMATIC's most important gaming market, gaming revenues amounted to USD 132.7 billion in 2022, 31.6 percent of which are attributable to the lottery sector, which is the largest sector in Europe with a total revenue of USD 41.9 billion and which grew by 4.0 percent over 2021. The second-largest sector in terms of revenue in 2022 is the horse and sports betting market, which grew by 17.0 percent, partly due to the aforementioned growth in digital infrastructure. Gaming terminals, which are part of NOVOMATIC's core business, posted the highest growth of 18.4 percent. Overall, the European market recorded a year-on-year increase in revenue of 12.0 percent. The GBGC experts forecast average growth of around 4.1 percent in Europe for the following years up to 2025.

-	0
	ч
-	~

GAMING REVENUES IN EUROPE, USD BILLIONS



Revenues in the North American gaming market amounted to USD 162.0 billion in 2022, representing growth of 13.5 percent over the previous year. The largest gaming market, the casino sector, recorded a 16.0 percent increase in revenue due in part to lower restrictions. The largest percentage increase was achieved by gaming terminals outside casinos, at 28.5 percent. Average growth of 5.1 percent is forecast for the North American gaming market between 2023 and 2025.

The Latin American gaming market recorded a 13.2 percent increase in revenue compared to 2021, meaning that revenue came in at USD 22.3 billion in 2022, accounting for 4.8 percent of global gaming revenue. The majority of this region's revenues are generated in the casino and lottery sector. The average annual growth rate is 5.1 percent.

Global online gaming revenue increased by 9.5 percent compared to 2021 and stood at USD 97.4 billion in the year under review. The largest sub-segment of this market continued to be online betting, which accounted for around 53.9 percent of total revenue in 2022.

(3) Business Performance

General business development in the reporting period

NOVOMATIC was able to continue its international growth course in the reporting period. As a result of the acquisition of several smaller companies in various markets and due to the majority acquisition of the Italian HBG Group, one of the largest acquisitions in NOVOMATIC's history, the number of consolidated companies in the Group grew to a total of 215 companies and the number of self-operated venues to around 2,100 gaming facilities.

Compared to previous years, the restrictions of the COVID-19 pandemic had a significantly lower impact on the NOVOMATIC AG Group in 2022. Temporary closures were largely lifted in the first quarter and only affected individual markets such as Germany, the Netherlands and Latvia. Further restrictive measures were successively lifted, which had a positive impact on all of the Group's business areas.

In addition to the reduced number and duration of restrictions in connection with the COVID-19 pandemic, the product performance of NOVOMATIC devices also contributed to a positive development. The number of gaming terminals operated increased to 74,527 (+8,411 compared to the previous year), while the number of gaming terminals sold in 2022 was 31,858 (+6,103 compared to the previous year).

Group revenue (before gaming taxes and betting fees) increased from EUR 1,842.3 million in the previous year to EUR 2,859.9 million in 2022, representing an increase of EUR 1,017.7 million (+55.2 percent). Both the Gaming Technology segment and the Gaming Operations segment recorded the highest revenues in the Group's history.

Positive developments were evident in all regions. The attractiveness of the new products and their performance led to increased demand in both the rental and sale of gaming terminals. Despite a shrinking overall market, rental and management revenues in Germany increased. In Austria, the United Kingdom, Spain and the Other Markets region, the positive developments were reflected in particular in sales revenues. In the Gaming Operations segment, fewer restrictive measures and the growth strategy being pursued by the NOVOMATIC AG Group translated into a positive development of the Group's profit. The Online division continues to show an upward trend in both the Gaming Technology segment and the Gaming Operations segment on the back of the expansion strategy.

The NOVOMATIC AG Group was affected by the global rise in inflation rates in all markets. There was high price volatility in some expense items during the year, such as energy costs. This development was countered by hedging contracts, investments in sustainable energy sources and measures aimed at improving cost efficiency.

Earnings before interest, tax, depreciation and amortization (EBITDA) came in at EUR 758.9 million in 2022. Operating profit (EBIT) increased from EUR 170.3 million in the previous year by EUR 148.1 million to EUR 318.4 million. Net profit for the year came in at EUR 214.3 million, EUR 149.3 million higher than in 2021.

Important Events

The conflict between Russia and Ukraine that broke out in the first half of 2022 did not have a significant direct impact on the net assets, financial position and results of operations of the NOVOMATIC AG Group due to the low overall level of exposure in these markets. Indirect influences on the NOVOMATIC AG Group result from the resulting impact on the global economy. Major price volatility was seen in energy costs in particular during the reporting period.

In November 2022, one of the largest transactions in NOVOMATIC's history was completed with the acquisition of a majority stake in the Italian HBG Group. HBG Gaming is one of the leading operators on the Italian market and is active both as a concessionaire of VLTs and AWPs, as well as in the divisions of online gaming, sports betting and the operation of bingo sites. This acquisition makes NOVOMATIC one of the largest concessionaires in one of the most important gaming markets in Europe.

The acquisition of a majority stake in the Grand Casino d.o.o., one of a total of two live gaming casinos in Belgrade, Serbia, was completed in the fourth quarter. This is the first time that the NOVOMATIC AG Group is offering live gaming in Serbia and can further increase its presence and market share in the South-East European market.

As part of the company's focus on international growth, smaller acquisitions of arcade operators were also made in 2022, including in Spain, Italy, the Netherlands, and the United Kingdom. These ensure an increased presence in terrestrial electronic gaming. The Greentube Group's international online business was consistently expanded, among other things, by the acquisition of a software development studio in the USA.

In February 2022, NOVOMATIC AG made a buyback offer (buyback against cash payment) to the holders of the bond 2016-2023 (EUR 500 million, ISIN AT0000A1LHT0). The company has accepted all valid offers of the bonds for purchase. The result of the buyback offer led to the tendering of bonds with a total nominal amount of EUR 262.4 million. After the settlement, bonds with a nominal amount of EUR 237.6 million remain outstanding.

Furthermore, the short-term bilateral financing in the amount of EUR 140.0 million was repaid as agreed in the first half of 2022. Promissory note bonds in the amount of EUR 140.0 million were taken out in June 2022.

The syndicated revolving usable credit line of EUR 1.0 billion maturing on March 1, 2024 was refinanced early at the end of October 2022 with a reduced total volume of EUR 800.0 million and a term until 2027, with options to extend for two further years. As at December 31, 2022, the credit line was utilized in the amount of EUR 570.0 million.

NOVOMATIC AG receives a rating on an ongoing basis from the ratings agency Standard & Poor's (S&P) and consistently held an investment grade rating until June 2019. On June 29, 2022 (last rating change), S&P adjusted NOVOMATIC AG's rating from BB with negative outlook to BB with positive outlook. The main reason given by S&P for the rating change was the improvement in the financial key figures (higher profitability as well as lower indebtedness).

Consolidated Financial Statement for NOVOMATIC

Earnings Position

EUR m	2022	2021	Difference absolute	Difference in %
Revenues	2,859.9	1,842.3	1,017.7	55.2%
Gaming taxes and betting fees	-355.9	-208.3	-147.6	70.8%
Revenues less gaming taxes and betting fees	2,504.0	1,633.9	870.1	53.3%
Changes in inventories of finished goods and work in progress	22.6	-28.0	50.6	-
Own work capitalized	81.3	73.8	7.5	10.2%
Other operating income	111.7	247.6	-135.9	-54.9%
Cost of material and other purchased services	-330.4	-189.5	-140.8	74.3%
Personnel costs	-855.6	-608.2	-247.4	40.7%
Other operating expenses	-774.8	-542.1	-232.7	42.9%
EBITDA	758.9	587.5	171.3	29.2%
EBITDA margin	26.5%	31.9%	-5.4 PP	-
Depreciation and amortization, impairment and reversal of impairment	-440.5	-417.2	-23.2	5.6%
EBIT	318.4	170.3	148.1	87.0%
EBIT margin	11.1%	9.2%	1.9 PP	-
Financial result	-13.4	-41.3	27.9	-67.6%
Earnings before taxes	305.0	129.0	176.0	136.4%
Income Taxes	-90.7	-64.1	-26.7	41.6%
Result for the year	214.3	64.9	149.3	230.0%

Key figures from earnings position	2022	2021
EBITDA (in EUR m)	758.9	587.5
Operating Result (EBIT) (in EUR m)	318.4	170.3
Earnings before interest expense and tax (in EUR m)	349.5	184.5
Profit margin	12.2%	10.0%
Return on equity	22.8%	11.0%
Return on total capital	8.1%	4.7%
Interest coverage ratio	716.5%	306.6%
Effective tax rate	29.7%	49.7%

EBITDA and EBIT constitute key performance indicators that are not defined in the International Financial Reporting Standards (IFRS). They serve as a way for the management of NOVOMATIC to measure and control the Group's economic success and profitability. The EBITDA key performance indicator is calculated by taking the operating profit and adjusting it for depreciation, amortization, impairment losses and reversals of impairment losses. At NOVOMATIC, the EBIT key performance indicator refers to the operating profit as presented in the consolidated income statement. The EBITDA margin or EBIT margin is defined as being the ratio of EBITDA or EBIT to revenue. Earnings before interest and tax are the result of an adjustment of interest expenses on earnings before taxes. Profit margin describes the ratio of earnings before interest and taxes to revenues. Return on equity is calculated as the ratio of profit before taxes to equity. Return on total capital describes the ratio of earnings before interest and

1	2	2	
	-	-	

taxes to total capital. The interest coverage ratio is derived from EBIT in relation to interest expenses. The effective tax rate is the ratio of income tax to profit before taxes.

In the 2022 fiscal year, the NOVOMATIC AG Group generated EUR 2,859.9 million in revenues, compared to EUR 1,842.3 million in the same period of 2021. The increase in revenues by EUR 1,017.7 million (+55.2 percent) was due to reduced COVID-19 measures as well as the good performance of and demand for NOVOMATIC products. The increase in Group revenues was attributable to all markets: Germany (EUR +221.8 million), Italy (EUR +158.0 million), Austria (EUR +151.6 million), Eastern Europe (EUR +138.1 million), United Kingdom (EUR +132.0 million), the Other Markets region (EUR +86.3 million), the Online division (EUR +59.8 million), Spain (EUR +35.5 million) and the Netherlands (EUR +34.4 million).

Year-on-year increases were recorded in all revenue items due to the lengthy duration of restrictive measures and lockdowns in 2021. In absolute terms, the largest increase in revenues was attributable to the item Operation of slot machines, which rose by EUR 634.3 million (+91.9 percent). Here, the markets of Germany (EUR +182.7 million), the United Kingdom (EUR +117.5 million) and Eastern Europe (EUR +116.2 million) recorded the most significant advances.

Sales revenues went up by EUR 98.2 million (+32.3 percent) to EUR 402.5 million. The highest growth came from the Other Markets region and was mainly attributable to the Ainsworth Group (EUR +23.3 million) and the group companies in the US-American market (EUR +13.6 million).

With an increase in revenues of EUR 92.2 million (+55.4 percent) to EUR 258.6 million, betting income also developed positively. The increase was driven in particular by the Austrian companies (EUR +77.2 million), not least as a result of their increased presence in the online sports betting market.

Income from rent and management services went up by EUR 91.4 million (+22.0 percent) to EUR 507.1 million. The positive development of this item can be seen in all markets, with Italy (EUR +33.4 million) and Germany (EUR +25.8 million) recording the highest increases.

The items Other sales (EUR +47.9 million), Live game (EUR +36.3 million), Income from food and beverage (EUR +19.3 million) and eBusiness income (EUR +15.3 million) also benefited from the gradual recovery of business operations in all markets. Due to the higher number of units sold, Sales reductions increased by EUR 17.2 million year-on-year to EUR 87.5 million (+24.4 percent) in the reporting period.

The revenues of the individual regions are discussed in detail in the segment analysis.

Gaming taxes and betting fees, which depend largely on slot machine and betting revenues, increased from EUR 208.3 million to EUR 355.9 million (+70.8 percent) in the reporting period as a result of the positive business development.

Due to the increase in business activity and the higher number of units sold the cost of material and other purchased services rose by EUR 140.8 million to EUR 330.4 million in 2022. Increased demand and production resulted in an increase in inventories of EUR 22.6 million, while in the previous year the change in inventories had been negative (EUR -28.0 million). Own work capitalized amounted to EUR 81.3 million (+10.2 percent).

Personnel costs increased by EUR 247.4 million to EUR 855.6 million (+40.7 percent) compared to the previous year. The increase was due both to higher capacity utilization attributable to the positive business performance and to wage increases resulting from rising inflation rates worldwide in the reporting period.

Other operating expenses increased by EUR 232.7 million, from EUR 542.1 million in the previous year to EUR 774.8 million in 2022. The highest increase was recorded in the energy costs item (EUR +39.0 million), due to price volatility on the energy markets. The items other taxes, fees and charges (EUR +34.5 million) and advertising costs (EUR +22.1 million) also saw significant year-on-year increases.

Earnings before interest, taxes, depreciation and amortization (EBITDA) amounted to EUR 758.9 million at the end of the year. The increase of EUR 171.3 million (+29.2 percent) compared with the previous year's period (EUR 587.5 million) was mainly due to higher business activity, offset by lower other operating income and higher personnel costs. The EBITDA margin in 2022 was 26.5 percent, 5.4 percentage points under the previous year's level. Amortization, depreciation, impairment losses and reversals of impairment losses increased from EUR 417.2 million in the previous year by EUR 23.2 million (+5.6 percent) and amounted to EUR 440.5 million in the reporting period. Depreciation and amortization of property, plant and equipment, intangible assets and right-of-use assets decreased by EUR 29.4 million (-7.2 percent) to EUR 379.5 million, while impairment losses, net of impairment reversals, increased from EUR -8.4 million to EUR -61.0 million.

Operating profit (EBIT) increased from EUR 170.3 million in 2021 by EUR 148.1 million to EUR 318.4 million in 2022.

The financial result improved from EUR -41.3 million to EUR -13.4 million. The increase (EUR +27.9 million) was mainly due to lower interest expenses as a result of the repayment and refinancing of current and non-current financial liabilities, as well as to higher yields from shareholdings.

Earnings before taxes improved to EUR 305.0 million during the reporting period. This corresponds to an increase by EUR 176.0 million. After taking income tax amounting to EUR -90.7 million as well as the result from discontinued operations into consideration, the Group was able to record a net result for the year of EUR 214.3 million, compared to EUR 64.9 million for the previous year.

Important Key Figures

Leased Gaming Devices⁴

	Group	Austria	Germany	Italy	United Kingdom	Spain	The Netherlands	Eastern Europe	Other markets	Online
2022	139,510 ⁵	1,754	75,192	32,727 ⁵	0	4,698 ⁵	61	12,962	11,634	482
2021	145,877	1,862	75,305	38,479	156	5,999	59	14,283	9,456	278

Operated Gaming Devices⁶

	Group	Austria	Germany	Italy	United Kingdom	Spain	The Netherlands	Eastern Europe	Other markets	Online
2022	74,527 ⁵	2,256	9,824	15,674 ⁵	20,681	6,023 ⁵	4,074	15,551	444	-
2021	66,116	2,256	10,681	8,954	19,873	3,743	4,266	15,944	399	-

Sold Gaming Devices⁷

	Group	Austria	Germany	Italy	United Kingdom	Spain	The Netherlands	Eastern Europe	Other markets	Online
2022	31,858	2,014	-	198	1,391	8,567	532	7,259	11,897	-
2021	25,755	3,434	-	120	610	7,634	464	5,305	8,188	-

Segment Analysis

EUR m	2022	Austria	Germany	Italy	United Kingdom	Spain	The Netherlands	Eastern Europe	Other markets	Online
Revenues	2,859.9	372.7	687.5	356.5	288.7	153.1	78.5	408.3	249.9	264.7
Gaming Technology	1,072.4	58.6	286.9	159.2	28.1	57.0	7.0	104.3	248.7	122.6
Gaming Operations	1,785.5	314.1	400.1	197.4	260.3	96.0	71.5	304.0	0.0	142.1
Other	2.1	0.0	0.5	0.0	0.4	0.0	0.0	0.0	1.2	0.0

EUR m	2021	Austria	Germany	Italy	United Kingdom	Spain	The Netherlands	Eastern Europe	Other markets	Online
Revenues	1,842.3	221.1	465.7	198.5	156.7	117.5	44.0	270.1	163.6	204.9
Gaming Technology	806.2	41.0	261.4	78.2	14.2	43.6	5.3	93.8	163.0	105.8
Gaming Operations	1,034.1	180.2	203.4	120.3	142.1	73.9	38.7	176.4	0.0	99.1
Other	1.9	0.0	0.9	0.0	0.4	0.0	0.0	0.0	0.6	0.0

EUR m	Change	Austria	Germany	Italy	United Kingdom	Spain	The Netherlands	Eastern Europe	Other markets	Online
Revenues	1,017.7	151.6	221.8	158.0	132.0	35.5	34.4	138.1	86.3	59.8
Gaming Technology	266.1	17.7	25.5	81.0	13.9	13.4	1.6	10.5	85.7	16.8
Gaming Operations	751.4	133.9	196.7	77.0	118.1	22.1	32.8	127.6	0.0	43.0
Other	0.2	0.0	-0.4	0.0	0.0	0.0	0.0	0.0	0.6	0.0

⁴ Number to third parties at the end of the period, irrespective of lockdowns, as at the end of the year

⁵ Shift of devices from Leased gaming devices to Operated gaming devices (IT: 5,551; ES: 2,201)

⁶ Number at the end of the period, irrespective of lockdowns, as at the end of the year

⁷ Number to third parties during the period

Segment Reporting Contents

The NOVOMATIC AG Group's segment reporting follows the Group's integrated market strategy.

The Gaming Technology segment comprises the business segment focusing on the development, production, leasing, and sale of gaming equipment, gaming content, and gaming technology. The Gaming Technology segment also includes Group activities in the areas of online and mobile gaming, sports betting, and lottery technology solutions, to the extent this relates to the B2B area.

The Gaming Operations segment comprises the self-operated locations, covering slot arcades, casinos, sports betting outlets, and bingo halls. The Gaming Operations segment also includes Group activities in the areas of online and mobile gaming as well as sports betting, to the extent this relates to the B2C area.

The Other segment includes all activities not included in the Group's core business areas. This segment mainly comprises holding companies.

Revenues of the NOVOMATIC AG Group increased from EUR 1,842.3 million to EUR 2,859.9 million in 2022 due to the positive business development. In the reporting period, the Gaming Technology segment generated revenues of EUR 1,072.4 million, the Gaming Operations segment EUR 1,785.5 million, and the Other segment EUR 2.1 million.



External revenues in the Gaming Technology segment amounted to EUR 1,072.4 million in the reporting period, representing an increase of EUR 266.1 million (+33.0 percent) over the previous year. The year-on-year increase is due in particular to the good performance of NOVOMATIC devices and reduction in the number of restrictive measures in connection with the COVID-19 pandemic. In the Italian market in particular, where the rental model is most prevalent, revenues increased significantly to EUR 159.2 million, some EUR 81.0 million up on the previous year. The Ainsworth Group also posted a sharp increase in the year under review, with revenues rising from EUR 118.3 million in the previous year to EUR 160.6 million.

External revenues in the Gaming Operations segment amounted to EUR 1,785.5 million in 2022. This corresponds to an increase of EUR 751.4 million (+72.7 percent) compared to the previous year (EUR 1,034.1 million). The bulk of the increase was the result of measures to contain the spread of COVID-19 that had largely been in place in 2021. In 2022, such restrictive measures were only still in force in individual markets such as Germany, the Netherlands and Latvia at the beginning of the year. After gradually picking up in the first half of 2022, business activity started normalizing during the year and the revenues exceeded those of 2019, the last year before the COVID-19 pandemic. The largest increases in revenue in the Gaming Operations segment were attributable to the regions Germany (EUR +196.7 million), Austria (EUR +133.9 million), Eastern Europe (EUR +127.6 million), United Kingdom (EUR +118.1 million) and Italy (EUR +77.0 million).

External revenues in the Other segment amounted to EUR 2.1 million in 2022, representing a year-on-year increase of EUR 0.2 million (+8.5 percent).

Austria

Gaming Technology

The focus of the companies in Austria allocated to the Gaming Technology segment is on the production and distribution of gaming devices.

Due to the lower level of restrictive measures in the respective sales markets, demand for gaming machines increased in the reporting period compared to the first half of 2021 and led to higher production utilization and higher sales revenues. Amounting to EUR 29.2 million in the previous year, these came to EUR 42.5 million in 2022 (+45.6 percent). Overall, revenues in the Gaming Technology segment in Austria amounted to EUR 58.6 million, up EUR 17.7 million (+43.1 percent) on the previous year (EUR 41.0 million).

Gaming Operations

Most of the revenue generated by the companies active in Austria in the operating segment is derived from the sports betting market and terrestrial electronic gaming.

The fact that there are fewer restrictive measures compared with the previous year is particularly noticeable in the operating segment. Both the sports betting business (EUR +77.2 million) and terrestrial electronic gaming (EUR +68.1 million) posted high revenue growth. The revenues of all Austrian gaming and betting companies of the NOVOMATIC AG Group amounted to EUR 314.1 million, up EUR 133.9 million (+74.3 percent) from the previous year's level (EUR 180.2 million).

Germany

Gaming Technology

LÖWEN ENTERTAINMENT GmbH, a Group company headquartered in Germany and part of the Gaming Technology segment, focuses on the production and rental of gaming machines.

Despite a shrinking overall market, rental and management revenues in Germany increased. Total revenues of the subsidiaries operating in the Gaming Technology segment amounted to EUR 286.9 million in 2022, an increase of EUR 25.5 million (+9.8 percent) over the previous year.

Gaming Operations

The major part of the revenues in the German market is generated in the area of commercial electronic gaming. On July 1, 2021, the new State Treaty on Gaming came into force, which set out a new regulatory framework for gaming, in particular in regards to the awarding of licenses.

As in the majority of NOVOMATIC's markets, the German market gradually recovered once the restrictions put in place in response to the COVID-19 pandemic were lifted. The introduction of certain regulatory measures, such as new non-smoker protection laws and shorter opening times in Lower Saxony meant that it was not yet possible to return to pre-COVID-19 pandemic levels seen in 2019 across the country. NOVOMATIC is present in the online sports betting market in Germany through Novo Interactive GmbH.

The NOVOMATIC AG Group also operates casinos in Germany. With the venerable Spielbank Berlin, NOVOMATIC operates one of the highest revenue generating live casinos in Germany. NOVOMATIC's German casinos generated revenues of EUR 145.1 (+124.9 percent) in 2022. The substantial increase in revenue is due to the prolonged temporary closures during the same period in 2021.

Revenues of the Group companies in Germany falling under the Gaming Operations segment increased by EUR 196.7 million (+96.7 percent) compared with 2021 and amounted to EUR 400.1 million in 2022.

Italy

Gaming Technology

The Italian Group companies in the Gaming Technology segment generate a large portion of their revenue from the rental of gaming terminals and via revenue-sharing models.

Since the Italian market was heavily impacted by COVID-19-related lockdowns and restrictions in 2021, the reporting period saw a positive business trend, with an increase of EUR 48.2 million in rental and management income in particular, and thus the core business in Italy, contributing to this. The HBG Group's revenues in this segment since being acquired in November 2022 amounted to EUR 11.2 million. Total revenues of the Italian companies falling into the Gaming Technology segment came in at EUR 159.2 million in 2022, compared to EUR 78.2 million in the previous year, which constitutes an increase of EUR 81.0 million (+103.6 percent).

Gaming Operations

The majority of revenues in the Gaming Operations segment in Italy are generated by terrestrial electronic gaming. In contrast to the previous period, the Italian market was not affected by increases in PREU (flat tax for certain gaming devices) in 2022. This remained at 8.6 percent for VLTs and 24.0 percent for AWPs as of December 31, 2022.

Since being acquired in November 2022, the HBG Group has generated revenues of EUR 10.2 million in the Gaming Operations segment. The revenues of all Italian companies operating in the Gaming Operations segment amounted to EUR 197.4 million in 2022, coming in approximately EUR 77.0 million (+64.0 percent) higher than in the previous year (EUR 120.3 million). The previous year's figure included a subsidiary based in Italy with revenues of EUR 35.9 million, which in the first half of 2022 was sold within the Group to the Greentube Group (Online region).

United Kingdom

Gaming Technology

The British market is one of the largest gaming markets in Europe and includes approximately 168,300 gaming machines⁸, which are mostly located in pubs, licensed betting offices (LBOs), slot arcades, casinos, and bingo centers.

Revenues in the Gaming Technology segment in the UK totaled EUR 28.1 million in 2022. Compared to the previous year (EUR 14.2 million), this represents an increase of EUR 13.9 million (+98.3 percent). The positive development is due in particular to the good performance of the gaming machines, a fact reflected in the increase in sales revenues and the higher number of machines sold, as well as to the absence of restrictive measures in 2022.

Gaming Operations

NOVOMATIC continues to successively expand its market position in the UK with targeted site openings. The number of sites operated was increased by seven in 2022. The good performance, partly due to the regulation of LBOs, as well as largely absent COVID-19 restrictions also helped ensure a positive development. Consequently revenues from operation of slot machines exceeded the figures for the same (pre-pandemic) period in 2019 already at the beginning of the year. In total, the operating companies in the UK market generated revenues of EUR 260.3 million, which constitutes an increase of EUR 118.1 million (+83.1 percent) compared to the previous year.

Spain

Gaming Technology

The Spanish market is also one of the largest gaming markets in Europe and therefore represents an important core market for the NOVOMATIC AG Group. Both the slot arcade and bar sectors are served with a comprehensive range of products.

Revenues of the Spanish companies assigned to the Gaming Technology segment amounted to EUR 57.0 million, EUR 13.4 million (+30.8 percent) higher than in the previous year (EUR 43.6 million). The reason for the increase lies in particular in the FIJMA gaming fair held in Madrid in March 2022, at which NOVOMATIC machines demonstrated their positive performance and were responsible for generating many orders.

Gaming Operations

In the Spanish market, NOVOMATIC continues to pursue a strategy of expansion through organic growth and acquisitions of smaller companies operating slot arcades. A total of 17 additional gaming and betting sites were opened in the reporting period. The absence of regional lockdowns also had a positive impact on revenues in the operating business. At EUR 96.0 million, revenues increased by EUR 22.1 million (+29.9 percent) compared to the previous year (EUR 73.9 million).

The Netherlands

Gaming Technology

The focus of the The Netherlands-based companies in the Gaming Technology segment is in the area of gaming machine rental and sales.

The Netherlands continued to be affected by restrictive COVID-19 measures at the beginning of the reporting period. Revenues of the Dutch companies falling under the Gaming Technology segment increased by EUR 1.6 million (+30.6 percent) from EUR 5.3 million in the previous year to EUR 7.0 million in 2022.

Gaming Operations

The Dutch market is divided into the operation of slot arcades and the bar business (single sites). The Dutch companies of the NOVOMATIC AG Group falling under the Gaming Operations segment were affected by temporary closures at the beginning of the year. After these had ended, the market was able to gradually recover. Overall, revenues increased by EUR 32.8 million (+84.8 percent) to EUR 71.5 million in 2022.

Eastern Europe

Gaming Technology

The companies falling into the Gaming Technology segment within the region of Eastern Europe recorded revenues of EUR 104.3 million during the reporting period, which corresponds to an increase by EUR 10.5 million (+11.2 percent) against the previous year's level of EUR 93.8 million. Most markets within this region were able to show a positive development. The highest positive deviation was achieved in Romania (EUR +10.1 million), mostly due to COVID-19-related restrictions in the previous year. However, these developments are offset by the war in Ukraine, which caused revenues in this market to fall by EUR 14.2 million.

Gaming Operations

The majority of countries in this region were not affected by restrictive COVID-19 measures in the reporting period. In the Eastern European market, temporary closures with a significant duration occurred only in Latvia in 2022. Combined, the companies included in this segment generated revenues of EUR 304.0 million in 2022. This corresponds to an increase of EUR 127.6 million (+72.4 percent) compared to the previous year. Revenue growth was at its strongest in the Latvian market (EUR +42.0 million), in North Macedonia (EUR +26.0 million) and in Serbia (EUR +24.9 million).

Other Markets

Gaming Technology

Revenues of the companies falling under the Gaming Technology segment in the Other Markets region reached EUR 248.7 million in 2022 compared to EUR 163.0 million in the previous year – an increase by EUR 85.7 million (+52.6 percent). The largest divergence can be found in the Australian group Ainsworth Game Technology which increased its revenues by EUR 42.3 million to EUR 160.6 million. The Puerto Rican subsidiary NOVOMATIC Americas Puerto Rico LLC, which was reported for the first time, is also responsible for a large part of the growth with revenues of EUR 14.3 million.

Online

Gaming Technology

This business segment comprises the online and mobile gaming (B2B) companies of the Greentube Group, a leading international provider of online games and platforms. Games are offered to both licensed operators of real cash online casinos (regular gaming with payout of winnings) and operators of social casinos (with no payout of winnings). Furthermore, the Greentube Group develops system solutions and makes these available to licensed online gaming companies. The range on offer can be scaled as desired by the customer.

The Greentube Group companies falling under the Gaming Technology segment generated revenues of EUR 122.6 million in 2022, up EUR 16.8 million (+15.9 percent). The increase is due in particular to the focus on international growth and the continuous expansion of the B2B customer base.

Gaming Operations

The online/mobile B2C market is divided into the segments of Social Casinos (no payout of winnings) and Cash Casinos (gaming with payout of winnings).

The Greentube Group, which belongs to the NOVOMATIC AG Group, recorded an increase in revenues in the Gaming Operations segment by EUR 43.0 million (+43.4 percent) to EUR 142.1 million. The increase is attributable in particular to the intra-Group sale of the Italian-based Admiral Sport S.R.L. to the Greentube Group. The Company generated revenues of EUR 46.8 million in 2022.

Net Assets

EUR m ASSETS Non-current assets Intangible assets Right-of-use assets Property, plant and equipment Financial assets Other non-current assets Other non-current assets Inventories Inventories Trade receivables, other receivables and assets Cash and cash equivalents Other current assets and disposal groups held for sale TOTAL ASSETS

EQUITY AND LIABILITIES Equity Share capital Capital reserve Retained earnings Revaluation reserve Currency translation adjustment Non-controlling interests Non-current liabilities Non-current provisions Other non-current liabilities

Current liabilities

Current fi	inancial l	liabilities	
------------	------------	-------------	--

- Current lease liabilities
- Trade payables and other liabilities
- Other current liabilities

TOTAL EQUITY AND LIABILITIES

12/31/2022	12/31/2021	Difference absolute	Difference %
891.9	775.0	116.9	15.1%
569.2	531.2	38.0	7.2%
867.5	825.9	41.6	5.0%
206.8	223.6	-16.7	-7.5%
289.0	267.7	21.3	8.0%
2,824.5	2,623.3	201.1	7.7%
332.9	244.5	88.4	36.2%
510.5	484.1	26.4	5.4%
611.0	563.0	48.0	8.5%
43.4	28.8	14.6	50.6%
0.0	0.6	-0.6	-100.0%
1,497.7	1,321.0	176.7	13.4%
4,322.2	3,944.3	377.9	9.6%
26.6	26.6	0.0	0.0%
85.4	85.4	0.0	0.0%
1,106.6	932.9	173.6	18.6%
54.7	66.4	-11.7	-17.7%
-97.8	-81.6	-16.1	19.8%
160.8	142.6	18.2	12.8%
1,336.2	1,172.3	164.0	14.0%
867.9	1,113.0	-245.1	-22.0%
555.5	504.1	51.4	10.2%
73.2	74.6	-1.4	-1.9%
206.4	145.0	61.4	42.4%
1,703.0	1,836.7	-133.7	-7.3%
450.1	321.5	128.6	40.0%
109.7	109.0	0.7	0.6%
577.2	414.4	162.9	39.3%
145.8	90.5	55.3	61.1%
1,282.9	935.3	347.6	37.2%
4,322.2	3,944.3	377.9	9.6%

Key figures on net worth and financial position	2022	2021
Gross debt (in EUR m)	1,983.3	2,047.6
Net debt (in EUR m)	1,290.8	1,406.3
Working capital (in EUR m)	214.8	385.6
Equity ratio	30.9%	29.7%
Net gearing ratio	1.7	2.4
ROCE	10.5%	5.7%

Gross debt is calculated as the sum of current and non-current financial liabilities and lease liabilities. Net debt is calculated as gross debt less cash, cash equivalents, precious metals and securities. Working capital is the difference between current assets and current liabilities. Equity ratio exhibits the portion of equity to total capital. The net gearing ratio is the ratio of net debt to operating profit plus depreciation and amortization, impairments and reversals of impairment (EBITDA). ROCE is the portion of EBIT in relation to the sum of equity and long-term liabilities.

The balance sheet total increased compared to December 31, 2021 by EUR 377.9 million (+9.6 percent) and amounted to EUR 4,322.2 million as of December 31, 2022.

Non-current assets increased by EUR 201.1 million (+7.7 percent) to EUR 2,824.5 million, with the main contributor to this increase intangible assets.

Intangible assets increased by EUR 116.9 million (+15.1 percent) to EUR 891.9 million. The increase is due to higher goodwill (EUR +86.7 million) and higher licenses and concessions (EUR +37.4 million), mainly as a result of the acquisitions in the reporting period.

Property, plant and equipment increased by EUR 41.6 million (+5.0 percent) to EUR 867.5 million in 2022. The largest increase was recorded in land and buildings (EUR +32.4 million).

Right-of-use assets amounted to EUR 569.2 million at the end of the reporting period, an increase of EUR 38.0 million compared with the previous year. The majority of the increase is attributable to the Italian subsidiaries.

Current assets increased by EUR 176.7 million (+13.4 percent) and amounted to EUR 1,497.7 million as of December 31, 2022. The largest increase in this item relates to inventories, which rose by EUR 88.4 million (+36.2 percent) to EUR 332.9 million due to the development of the procurement market. Cash and cash equivalents rose by EUR 48.0 million (+8.5 percent) to EUR 611.0 million.

Equity increased by EUR 164.0 million (+14.0 percent) to EUR 1,336.2 million during the reporting period. This increase was mainly due to retained earnings, which rose by EUR 173.6 million (+18.6 percent) to EUR 1,106.6 million.

At EUR 1,703.0 million, non-current liabilities show a decrease of EUR 133.7 million (-7.3 percent). The decline was primarily due to non-current financial liabilities, which fell by EUR 245.1 million (-22.0 percent) to EUR 867.9 million as a result of the agreed repayment of several ÖKB loans as well as the early (partial) repayment of the bond, which was partially refinanced by taking out promissory note bonds.

Current liabilities increased by EUR 347.6 million (+37.2 percent) to EUR 1,282.9 million year under review. The increase is largely attributable to the trade payables and other liabilities item (EUR +162.9 million) as well as to the higher current financial liabilities item (EUR +128.6 million).

Financial Position

EUR m	2022	2021	Difference absolute	Difference %
Operating Result (EBIT)	318.4	170.3	148.1	87.0%
Cash flow from operating activities	684.5	432.0	252.6	58.5%
Cash flow from investing activities	-311.1	-166.4	-144.7	87.0%
Free cash flow	373.5	265.6	107.9	40.6%
Cash flow from financing activities	-320.0	-244.0	-76.0	31.2%
Changes to cash and cash equivalents	48.0	31.1	16.9	54.4%

Across the Group, cash flow from earnings totaled EUR 745.1 million in 2022, compared to EUR 572.7 million the previous year. Cash flow from operating activities comprises the operating profit and the result from discontinued operations, adjusted for depreciation, amortization and impairment losses and impairment reversals on fixed assets, losses and gains on the disposal of fixed assets and businesses, and other non-cash income and expenses.

Cash flow from operating activities amounted to EUR 684.5 million. The year-on-year increase of EUR 252.6 million is mainly attributable to the positive development of cash flow from earnings. A lower increase in receivables and higher provisions, liabilities and other liabilities also contribute positively to the change in cash flow from operating activities. The increase in inventories and higher payments for income taxes partially offset this effect.

Cash flow from investing activities amounted to EUR -311.1 million in 2022 and was influenced in particular by investments in intangible assets and property, plant and equipment. These investments increased by EUR -75.1 million compared to the previous year, in particular due to the positive outlook following the end of the COVID-19 measures. The focus on growth remained in the reporting period, resulting in an increase of EUR -64.4 million in capital outflows for acquiring consolidated companies. The decrease of EUR -17.8 million in proceeds from the sale of fixed assets is partly due to the sale of the Novomatic Forum building in 2021.

Free cash flow is calculated as the sum of cash flows from operating activities and investing activities, and amounted to EUR 373.5 million in 2022.

Cash flow from financing activities amounted to EUR -320.0 million during the reporting period. In the first half of the year, a bond was (partially) redeemed ahead of schedule (EUR 262.4 million). Other significant impacts on cash flow from financing activities resulted from taking out a promissory note bond (EUR +140.0 million), as well as a bilateral loan (EUR +100.0 million), from the repayment of TLTRO (Targeted longer-term refinancing operation) and ÖKB financing (EUR -203.7 million), payments for lease obligations (EUR -127.1 million), and interest paid and interest-related payments (EUR -57.8 million).

(4) Non-Financial Performance Indicators

Regarding the reporting of the consolidated non-financial statement, reference is made to the separate, non-financial report of NOVOMATIC AG according to the Sustainability and Diversity Improvement Act (NaDiVeG).

(5) Prospective Development of the Group

In its latest analysis, the International Monetary Fund (IMF) assumes a global growth rate of 2.9 percent⁹ for 2023, representing a 0.5 percentage point decline year-on-year (3.4 percent). For 2023, IMF experts expect the war between Russia and Ukraine, as well as high inflation rates in particular, to continue to have a dampening effect on the economy.

The focus placed on international growth in the reporting period is to be remain in 2023. NOVOMATIC's presence is to be further increased through targeted investments in several markets, both in operations and in development activities.

The Austrian ADMIRAL Casinos & Entertainment AG is applying to renew its license for regional games of chance by gaming machines in Upper Austria.

The Group continues to see growth potential for the operating segment in the Spanish market. In those regions in which the NOVOMATIC AG Group is already active, the focus in 2023 will continue to be on exploiting synergy effects and measures to improve efficiency.

The Eastern European region remains an important growth market for NOVOMATIC. The Group continues to see growth potential in several markets in the region, both in terrestrial gaming and online.

Growth in the online division continues to be one of the focal points of the NOVOMATIC AG Group, a development which is to be further pursued in 2023 with the help of organic and inorganic growth.

Changes in the gaming laws and tax conditions in the countries in which the NOVOMATIC AG Group operates have a significant impact on NOVOMATIC's business:

There will be changes in corporate income tax in key core markets of the NOVOMATIC AG Group in 2023. While the corporate income tax in Austria will be reduced to 24 percent in 2023 (previously: 25 percent), it will increase to 25 percent in the United Kingdom (previously: 19 percent).

In Germany, the Joint Gaming Authority of the Federal States (Gemeinsame Glücksspielbehörde der Länder, GGL) has been responsible for regulating the German gaming market since January 1, 2023, and acts as a licensing and supervisory authority for cross-state gaming offerings, particularly in the online sector. In addition to player protection, the new authority's remit also includes combating the supply of illegal gaming.

In the United Kingdom, a change in gaming legislation is currently being debated. At the moment, legislative changes are expected to focus primarily on online gaming regulations.

In Romania, new technical standards for gaming terminals will be introduced in mid-2023. It is currently expected that this will lead to gaming machines being replaced and, accordingly, to higher demand in the following months.

The NOVOMATIC AG Group is actively working to implement photovoltaic systems in central core markets to enable it to counter volatile energy price developments. Work on installing a PV system at the Group's head office in Gumpoldskirchen will begin in 2023.

⁹ According to the World Economic Outlook Update dated January 2023 provided by the International Monetary Fund (IMF)

Overall, the business environment for the NOVOMATIC AG Group remains very dynamic. Taking these general conditions and developments into account, business is expected to continue to develop positively in 2023.

(6) Risk Management

Risk Management System

NOVOMATIC engages in Group-wide risk management that involves all major Group companies. This is aimed at monitoring and controlling material risks and risks directly jeopardizing the company's existence in order to ensure achievement of the corporate objectives and to increase risk awareness within the Group.

All risks, which are determined and analyzed, are recorded within a professional, IT-based risk management system which ensures that risks as well as the assigned management measures and control mechanisms are monitored on an ongoing basis.

The responsible persons in the business divisions and Group companies ensure that emerging risks are identified and documented, that these are assessed and that measures are defined to address the individual risks and drive their implementation. A central risk management team provides advice to the divisions and ensures that the risk management system is continuously updated and developed, and duly reported to management.

Compliance

In addition to the types of risk described below, there are also threats related to the reputation and the competitiveness of the company as a whole. As one of the basic principles of entrepreneurial activities, NOVOMATIC pays particular attention to compliance with statutory and ethical regulations.

The term "compliance" is used to describe all measures with which the company ensures that laws, regulations and voluntary codes are adhered to. NOVOMATIC's compliance activities focus mainly on measures aimed at ensuring that national and international laws on the avoidance of criminal acts, such as corruption, market abuse, money laundering and misuse of data, are adhered to.

The Group's compliance management system is based on the seven core elements of the German audit standard for compliance management systems, IDW PS 980, and pursues the goal of ensuring compliance with legal provisions and corporate values set out in the Code of Conduct of NOVOMATIC AG. In the Code of Conduct, employees find guidelines and principles for values-based and lawful behavior during day-to-day business activities. This Code of Conduct also provides the basis for training activities related to integrity and compliance. Depending on the risk and the target group, training sessions requiring personal attendance, as well as web-based training events, are held. In-house-developed e-learning tools and training measures allow a large number of employees to be educated on issues such as data protection, money laundering or the fight against corruption.

All major subsidiaries have appointed compliance officers for each country or region. The relevant duties of the local compliance managers are defined in binding guidelines across the Group and include in particular advising the local Group subsidiaries on compliance issues, monitoring local law, training employees, implementing Group guidelines and reporting to Group Legal Compliance. This is intended to make a significant contribution to ensuring that ethical and rule-abiding behavior is sustainably anchored throughout the entire Group.

Significant Risks and Uncertainties

The following is a detailed description of the risks and uncertainties that can have a major influence on the net assets, financial and earnings position as well as the reputation of the NOVOMATIC AG Group.

Business and Market Risks

Economic Conditions, M&A Risks, Innovation Risks, and IT Risks

The NOVOMATIC AG Group's business is dependent on general economic conditions. A deterioration of general economic conditions, increasing unemployment, declining real incomes increased volatility in the capital markets or the effects of a pandemic could have a significant negative impact on the net assets, financial position and results of operation of the NOVOMATIC AG Group.

A central element of the NOVOMATIC AG Group's strategy is the geographic diversification of its business by entering markets that offer opportunities for growth. There is a risk that in the future, for various reasons including legal conditions, the NOVOMATIC AG Group may not or may only to a limited extent be able to pursue this strategy or may not be able to expand its product and/or service offerings.

The NOVOMATIC AG Group generates the majority of its revenues in a limited number of markets. As these are relatively welldeveloped markets, further growth opportunities are rather limited. The NOVOMATIC AG Group plans to expand its business activities in other markets, an effort for which corresponding resources are being deployed. There is a risk that the anticipated growth in these countries and regions will not be realized, and/or that the NOVOMATIC AG Group will not be successful in implementing its strategies there.

Generally speaking, the gaming industry is characterized by rapid technological development, which forces the NOVOMATIC AG Group to continuously develop new products and enter new markets. The NOVOMATIC AG Group's success therefore depends on its ability to continuously enhance the development of its products and systems in order to integrate new technologies and expand into new markets created by new technologies. In a highly technology-dependent field of business where new technologies are developed or used within short innovation cycles, there is a risk that NOVOMATIC may not recognize innovative technologies and developments at a sufficiently early stage.

By the same token, the integrity, reliability and operative performance of the NOVOMATIC AG Group's IT systems are essential to the business. In particular, device manipulation could force the NOVOMATIC AG Group to use considerable financial resources to remedy the situation.

Personnel Risks

Key Personnel Risks, Knowledge Risk

NOVOMATIC's business success comes thanks to the existing knowledge and expertise of its management and employees. Should one or several individuals in key positions leave the company, there is a risk that NOVOMATIC might not be able to recruit or train qualified individuals with comparable know-how within an appropriate period of time to deal with emerging challenges.

Legal and Political Risks

Political Instability, Regulatory Changes: Gaming and Other Laws, D Property, Privacy

The NOVOMATIC AG Group's international business entails economic, political, legal and other risks. The NOVOMATIC AG Group conducts business in around 100 countries. Some of these countries are politically or economically unstable which subjects the NOVOMATIC AG Group to certain risks. Social unrest or strikes could force the NOVOMATIC AG Group to interrupt or halt its business activities.

The gaming industry is subject to particularly frequent and sudden legal amendments that can make business significantly more difficult or prohibit it entirely. Insufficient legal or administrative conditions in some countries can furthermore provide insufficient protection for the NOVOMATIC AG Group's intellectual property or other rights. In some of these countries, crime and corruption are widespread, which could have a negative impact on the NOVOMATIC AG Group's business.

The NOVOMATIC AG Group operates on the basis of currently prevailing political, economic, legal, and fiscal conditions, and is subject to the risk of changes to legal and taxation related framework conditions. Changes which have already been adopted or other restrictions in other jurisdictions (e.g. gaming tax hikes or stricter competition laws) also have a sustained impact on the NOVOMATIC AG Group's business activities.

Gaming, and in particular online gaming, is currently not harmonized at the EU level. The individual legal frameworks of the EU Member States are, in some cases, disputed among gaming law experts. There is a risk that, in the future, further limitations with regard to gaming and betting could be implemented at a national level. In addition to this, regulatory measures (e.g. access restrictions, stricter player protection measures, provisions for the protection of non-smokers, technical requirements, advertising bans or location requirements) could be introduced. Such measures could result in a decline in the number of visitors and the revenues earned.

Furthermore, there are risks due to the dependence on national licenses, regulations on competition and statutory provisions regarding the operation of gaming and betting facilities as well as risks due to the dependence on production, sales and product licenses.

In the countries where the NOVOMATIC AG Group does business, the operation of gaming and betting facilities requires a license, concession or other type of permission from the authorities in charge. Such licenses/concessions are usually granted for a limited period of time or in the form of license agreements with limited duration. Should no option for prolongation be provided or if an extension were only possible under economically unacceptable or untenable conditions or requirements, the NOVOMATIC AG Group would need to participate in new tender procedures in order to recover such a license/concession.

Moreover, in the countries where the NOVOMATIC AG Group does business, a permit from a state gaming authority is frequently required in order to be able to sell gaming machines and other gaming products and services. Both manufacturing and sales licenses are generally granted for a limited period of time and are subject to an audit plus subsequent certification by the competent inspecting authorities. Once licenses have been granted, they are usually extended automatically, provided that all license requirements are met. The possibility cannot be excluded that, despite the utmost care, legal provisions, regulatory requirements, technical standards or licensing conditions may not be complied with within the NOVOMATIC AG Group, which could result in the partial or complete withdrawal of a license, the determination of breaches of competition laws, or other types of damage to the NOVOMATIC AG Group's net assets, financial position and results of operation, or its reputation.

The NOVOMATIC AG Group develops, produces and sells sophisticated technological gaming equipment and systems that are to a large extent protected by industrial property rights such as trademark protection rights, patent rights and rights for the protection of registered designs as well as copyright. There is a risk in respect of intellectual property (third parties violating industrial property rights or copyrights belonging to the NOVOMATIC AG Group as well as of the NOVOMATIC AG Group violating the industrial property rights or copyrights of third parties). In particular, there is a risk that developments owned by the NOVOMATIC AG Group might be copied and illegally used or introduced to the market by third parties.

The NOVOMATIC AG Group is subject to the risk of being unable to sufficiently protect its customer data. The NOVOMATIC AG Group holds information about its customers which is in part sensitive and must follow the strict data protection rules stipulated by the EU and other jurisdictions. Despite the security systems implemented by the NOVOMATIC AG Group, there is the risk that customer data could be retrieved and/or used illegally, either by employees or by customers or third parties. There is also the risk that customer data might be deleted, disclosed or edited involuntarily or in violation of data protection regulations. Should the NOVOMATIC AG Group or one of its external service providers transmit customer data without sufficient protection or should confidential customer data be lost in any other way, the NOVOMATIC AG Group might be held liable under data protection laws, which would also damage the Group's reputation.

Financial Risks

Liquidity Risks, Counterparty Risks, Interest Rate Risks, Currency Risks, Impairment Risks in Connection with Investment Valuations and Risks in Connection with Capital Investments

The NOVOMATIC AG Group is subject to financial risks in the form of capital risks, liquidity risks, counterparty risks, interest rate risks, currency risks, impairment risks related to investment valuations and risks related to capital investments. In order to limit these risks, NOVOMATIC makes use of risk-control measures and financial instruments, if necessary.

Extensive descriptions of the individual risks, including the methods used to hedge the risks mentioned above, are provided in the notes to the consolidated financial statement.

Due to its contractually agreed financial covenants, the NOVOMATIC AG Group is required in its major financing agreements to maintain an equity ratio of at least 20.0 percent and net debt in relation to the EBITDA of not more than 4.25x. In some cases, the financing agreements provide for certain adjustments to the above standard calculation when determining net debt at EBITDA. Taking into account this adjusted calculation, the NOVOMATIC AG Group has complied with the contractually agreed financial covenants as of December 31, 2022.

(7) Important Features of the Internal Control System Relevant to the Financial Reporting Process (section 243a (2) UGB)

As part of the Company's risk management system, the aim of the internal control system (ICS) is to ensure the reliability of financial reporting along with compliance with legal and internal requirements.

NOVOMATIC AG's Executive Board is responsible for the establishment of an appropriate ICS concerning the accounting process.

Starting with the main financial items on the balance sheet and income statement, the ICS must consider the most important transaction flows in terms of their operating and accounting-relevant risks. The ICS is managed in a structured way in line with the areas of responsibility as defined by the organizational structure. Internal rules and procedural guidelines are also an essential part of the control environment.

Control mechanisms have been installed to ensure efficiency in business processes and accuracy in the ongoing financial reporting process.

In accordance with the transaction flows defined as significant, which then ultimately run via the finance divisions and are included in the financial reporting, workflows are analyzed with regard to their inherent risks and corresponding control activities are defined. The aim of this procedural approach is to ensure that the individual transactions are correctly recorded in the annual financial statement. The various controls are of varying degrees and intervals and comprise automated controls in the accounting software on the one hand and manual controls by the relevant employees on the other. For the ERP system, access privileges have been defined to ensure that sensitive data is protected from unauthorized access, unauthorized use and modification. Above all, the accounting department carries out extensive plausibility and data quality checks, among other things, to ensure that data destined for the annual report is correctly recorded. If special knowledge is required, the support of external service providers is used, such as when it comes to assessing the value of pension obligations and severance payments. Any changes in accounting and valuation policies are reviewed to ensure that they are in compliance with the law.

The Executive Board of NOVOMATIC AG keeps abreast of relevant developments in the Company through regular reports prepared by the financial department. This includes, above all, the current earnings development as well as any major deviation from the approved annual budget detected, the calculation of the cash flow and the calculation of result- and value-oriented key figures. There is also periodic reporting on risks and control mechanisms (both Enterprise Risk Management and Internal Control System).

The Supervisory Board of NOVOMATIC AG is also included in the control system via the auditing committee. The auditing committee's main responsibilities include monitoring the accounting process, monitoring the internal control and risk management system, monitoring the audit of the financial statement and critically appraising the audited financial statement as well as the management report.

(8) Research and development

Thanks to 27 technology centers in 15 different countries, the NOVOMATIC AG Group is a pioneer in the development of innovative products and systems solutions in the area of gaming. The Group's development activities focus both on "Distributed Gaming Solutions" and on "Gaming Content and Application Software". The software system solutions developed include in particular management information systems, ticketing and smartcard systems, access systems, video lottery systems, biometric player recognition, links to government regulators, player protection programs, gaming as a service, online and mobile gaming system solutions, and jackpot systems such as the CASH CONNECTION™ jackpot for Europe as well as multiplayer and community gaming systems. Both modular software architecture and interoperability of the various developments are crucially important.

In addition to having an open platform architecture, which also allows third-party providers and their gaming applications to be integrated, it is essential to have teams specialized in the various submarkets when it comes to developing products for homogeneous markets as well as market niches.

In developing the newest generation of cabinet variants and models, which start new industry trends, industrial design is an important factor. Innovation in terms of hardware includes new and ergonomic cabinet designs for casino, video lottery and AWP gaming markets with control possible of up to four monitors, skill-based roulette terminals with state-of-the-art ball release mechanisms, the new Diamond X[™] cabinet, as well as V.I.P. terminals with giant screen technology and dynamic lighting effects based on single LED technology.

Linked Progressive Jackpots are another addition to the games on offer. In the US, the successor family "Thunder Cash™ X" was launched and additionally more games were added to the MONEY PARTY™ family. The successful series was also continued in Europe with the CASH CONNECTION™ Edition 3. The Company also launched the Gaminator® MY CASH Edition 2 for Coolfire™ platform in addition to the Edition X4.

Development is supported by hardware and software development teams in Austria, Germany, the United Kingdom, Spain, the Netherlands, Serbia, Russia, Argentina, Canada, and Poland, working either in-house or closely with the Group, as well as by exclusive partnerships with developers in Slovenia, Greece, the USA, and Australia.

Structures in Research and Development were improved in 2022 and product lines were introduced. This process has been fully integrated into both the IMS system and the ICS system. By establishing control variables within R&D, it will be possible to react more swiftly to any market changes in the future. NOVOMATIC now has a fully ISO-certified Research & Development division for the first time.

The global importance of intellectual property protection is on the rise. The group had over 5,000 registered IP trademark rights at the end of 2022 and more than 100 applications are generally added each year. The Group is constantly developing new products and product variations, resulting in over 200 new gaming variants per year. With the help of the NOVOMATIC software development kit (novoSDK), it is possible to add games developed by third parties (who use this SDK) to the portfolio immediately. NOVOMATIC's extensive gaming portfolio is also growing steadily thanks to the fact that many companies around the world are now using the novoSDK.

(9) Acknowledgments

We would like to thank all employees of the NOVOMATIC AG Group for their strong commitment, with which they have made a major contribution to the company's further development and success. We are especially indebted to the Supervisory Board under the leadership of Dr. Bernd Oswald, and we would also like to acknowledge the positive relationships with our capital providers and business partners, relationships which have always been characterized by a good collaboration.

Gumpoldskirchen, March 27, 2023



Ryszard Presch Executive Board

Johannes Gratzl Executive Board

Consolidated Balance Sheet as at December 31, 2022

EUR m	Notes	12/31/2022	12/31/202
ASSETS			
Non-current assets			
Intangible assets	(7.1, 7.4)	891.9	775.
Right-of-use assets	(7.2, 7.4)	569.2	531
Property, plant and equipment	(7.3, 7.4)	867.5	825.
Investment property	(7.5)	22.5	25
Investments in associated companies	(7.6)	6.7	2
Financial assets	(7.7)	206.8	223
Deferred tax assets	(7.8)	138.3	141
Other non-current assets	(7.9)	121.5	97
		2,824.5	2,623
Current assets			
Inventories	(7.10)	332.9	244
Trade receivables, other receivables and assets	(7.11)	510.5	484
Current tax receivables	(7.8)	24.2	15
Current financial assets	(7.12)	19.1	13
Cash and cash equivalents	(7.13)	611.0	563
Non-current assets and disposal groups held for sale	(8.17)	0.0	0
		1,497.7	1,321
Total ASSETS		4,322.2	3,944
EQUITY AND LIABILITIES			
Equity			
Share capital	(7.14)	26.6	26
Capital reserve	(7.15)	85.4	85
Retained earnings	(7.16)	1,106.6	932
Revaluation reserve	(7.17)	54.7	66
Currency translation adjustment	(7.18)	-97.8	-81
		1,175.5	1,029
Non-controlling interests	(7.19)	160.8	142
		1,336.2	1,172
Non-current liabilities			
Non-current financial liabilities	(7.20)	867.9	1,113
Non-current lease liabilities	(7.21)	555.5	504
Non-current provisions	(7.22)	73.2	74
Deferred tax liabilities	(7.8)	126.4	122
Other non-current liabilities	(7.23)	80.0	22
		1,703.0	1,836
Current liabilities			
Current financial liabilities	(7.24)	450.1	321
Current lease liabilities	(7.25)	109.7	109
Current provisions	(7.26)	94.7	53
Current tax liabilities	(7.8)	51.1	37
Trade payables and other liabilities	(7.27)	577.2	414
		1,282.9	935
Total EQUITY AND LIABILITIES		4,322.2	3,944

Consolidated Income Statement for the 2022 Fiscal Year

(8.1)		
(0.1)	2,859.9	1,842.
(8.2)	-355.9	-208.
	2,504.0	1,633.
(8.3)	22.6	-28.
(8.3)	81.3	73.
(8.4)	111.7	247.
(8.5)	-330.4	-189.
(8.6)	-855.6	-608.
(8.7)	-298.3	-285.
(8.8)	-142.2	-132.
(8.9)	-774.8	-542.
	318.4	170.
	0.8	0.
(8.10)	12.0	6.
(8.11)	27.2	17.
(8.12)	-16.9	-30.
(8.13)	-27.5	-25.
(8.14)	-13.9	-14.
(8.15)	5.0	4.
	-13.4	-41.
	305.0	129.
(8.16)	-90.7	-64.
	214.3	64.
	7.1	-0.
	207.2	65.
	(8.3) (8.4) (8.5) (8.6) (8.7) (8.8) (8.9) (8.9) (8.10) (8.11) (8.12) (8.13) (8.14) (8.15)	(8.3) 22.6 (8.3) 81.3 (8.4) 111.7 (8.5) -330.4 (8.6) -855.6 (8.7) -298.3 (8.7) -298.3 (8.7) -298.3 (8.7) -298.3 (8.7) -298.3 (8.7) -298.3 (8.7) -298.3 (8.8) -142.2 (8.9) -774.8 (8.9) -774.8 (8.10) 12.0 (8.11) 27.2 (8.12) -16.9 (8.13) -27.5 (8.14) -13.9 (8.15) 5.0 (8.16) 5.0 (8.17) 305.0 (8.16) -90.7 (8.16) -90.7

EUR m Note	s 2022	2021
Annual result	214.3	64.9
Amounts that will be reclassified to income statement in subsequent periods		
Currency translation (7.18, 7.19) -13.7	18.8
Amounts that will not be reclassified to income statement in subsequent periods		
Remeasurement of the net defined benefit liability (7.16) 4.7	0.1
Apportionable income taxes	-1.3	0.0
Financial assets measured at fair value through other comprehensive income (equity instruments)	-17.3	43.0
Apportionable income taxes	5.6	-10.7
Other comprehensive income after taxes	-22.1	51.1
Total comprehensive income	192.2	116.1
thereof attributable to non-controlling interests	9.0	2.7
thereof attributable to shareholders of the parent (net profit)	183.2	113.4

Consolidated Cash Flow Statement for the 2022 Fiscal Year

EUR m	Notes	2022	202
Operating profit		318.4	170.
Loss (+) / Gain (-) from the disposal of fixed assets		-12.2	-14.
Depreciation (+) / Appreciation (-) of fixed assets		438.4	416.
Loss (+) / Gain (-) from the disposal of companies and other non-cash income and expenses		0.6	0.
		745.1	572.
Increase (-) / Decrease (+) in inventories		-77.3	10.
Increase (-) / Decrease (+) in receivables and other assets		-6.0	-114
Increase (+) / Decrease (-) in provisions		34.9	3
Increase (+) / Decrease (-) in liabilities and other liabilities		49.8	2
Interest received and interest-related income		13.6	9
Taxes paid		-75.6	-51
Cash flow from operating activities		684.5	432
Proceeds from the disposal of fixed assets (excluding financial assets)		59.0	76
Proceeds from the disposal/repayment of financial assets		2.1	4
Proceeds from the disposal of consolidated companies, net of cash		1.2	1
Acquisition of intangible assets, property, plant and equipment		-317.8	-242
Acquisition of financial assets and other financial investments		-3.0	-6
Acquisition of consolidated companies, net of cash (incl. prepayments)		-76.3	-11
Net proceeds from associated companies and investments		23.7	11
Cash flow from investing activities		-311.1	-166
Dividend payments		-0.3	-0
Proceeds from shareholders (non-controlling interests)		0.0	1
Expenditures for change in interests in subsidiaries (without change of control)		-0.1	-13
Payouts from the repayment of bonds		-262.4	-200
Proceeds from bank loans and financial liabilities		710.0	252
Payouts from bank loans and financial liabilities		-582.2	-93
Payouts from leasing obligations		-127.1	-121
Interest paid and interest-related payments		-57.8	-68
Cash flow from financing activities		-320.0	-244
		-520.0	-2-1-1
Net change in cash and cash equivalents		53.4	21
Currency translation adjustments		-6.1	7
Changes in cash and cash equivalents due to changes in scope of consolidation		0.7	2
Net change in cash and cash equivalents		48.0	31
Cash and cash equivalents at the beginning of the period	(7.13, 9)	563.0	531
Cash and cash equivalents at the end of the period	(7.13, 9)	611.0	563
Net change in cash and cash equivalents		48.0	31

Consolidated Statement of Changes in Equity for the 2022 Fiscal Year

		Shares o	of shareholde	ers of NOVON	IATIC AG		Non- controlling interests	Equity
EUR m	Share capital	Capital reserve	Retained earnings	IFRS Reserve	Currency translation adjustment	Total		
As of 1/1/2022	26.6	85.4	932.9	66.4	-81.6	1,029.7	142.6	1,172.3
1) Total comprehensive income								
Annual result	0.0	0.0	207.2	0.0	0.0	207.2	7.1	214.3
Other comprehensive income	0.0	0.0	3.4	-11.7	-15.6	-24.0	2.0	-22.1
2) Dividend payments	0.0	0.0	0.0	0.0	0.0	0.0	-0.3	-0.3
 Obligation from written put-options over non- controlling interests 	0.0	0.0	-35.6	0.0	0.0	-35.6	0.0	-35.6
4) Changes in the scope of consolidation	0.0	0.0	-1.3	0.0	-0.5	-1.8	9.5	7.7
As of 12/31/2022	26.6	85.4	1,106.6	54.7	-97.8	1,175.5	160.8	1,336.2

		Shares of	of shareholde	rs of NOVON	/IATIC AG		Non- controlling interests	Equity
EUR m	Share capital	Capital reserve	Retained earnings	IFRS Reserve	Currency translation adjustment	Total		
As of 1/1/2021	26.6	85.4	844.3	27.4	-97.0	886.6	168.5	1,055.2
1) Total comprehensive income								
Annual result	0.0	0.0	65.7	0.0	0.0	65.7	-0.7	64.9
Other comprehensive income	0.0	0.0	-6.6	39.0	15.4	47.8	3.4	51.1
2) Dividend payments	0.0	0.0	0.0	0.0	0.0	0.0	-0.8	-0.8
3) Change in non-controlling interests	0.0	0.0	29.8	0.0	0.0	29.8	-32.6	-2.8
4) Changes in the scope of consolidation	0.0	0.0	-0.1	0.0	0.0	-0.2	3.3	3.1
5) Capital Increase	0.0	0.0	0.0	0.0	0.0	0.0	1.5	1.5
As of 12/31/2021	26.6	85.4	932.9	66.4	-81.6	1,029.7	142.6	1,172.3

NOTES TO THE CONSOLIDATED FINANCIAL STATEMENT

as at December 31, 2022

(1) Information about the Company

The NOVOMATIC Group consists of NOVOMATIC AG and its subsidiaries. NOVOMATIC AG is a public limited company according to Austrian legislation and its registered office is in Gumpoldskirchen, Austria. The company's address is NOVOMATIC AG, Wiener Strasse 158, 2352 Gumpoldskirchen. The company is filed with the Register of Companies maintained by the Regional Court of Wiener Neustadt under FN 69548 b.

NOVOMATIC is a globally operating, integrated gaming technology and entertainment group with more than 40 years of experience as a producer of innovative high-tech gaming equipment. The Group develops, manufactures and sells gaming products, lottery technologies and networked system solutions for domestic and international gaming and betting markets. NOVOMATIC furthermore operates around 2,100 gaming facilities, which include casinos, slot arcades, sports betting outlets and bingo facilities.

In addition to the development of terrestrial gaming equipment, the NOVOMATIC AG Group's business activity also covers the development of games for licensed online and offline suppliers and as an operator of online gaming and sports betting platforms.

The NOVOMATIC Group is aware of its considerable social responsibility and pursues business activities only in markets with a clearly defined legal framework.

(2) Accounting Principles

The present consolidated financial statement as of December 31, 2022 was prepared in accordance with the International Financial Reporting Standards (IFRS) issued by the International Accounting Standards Board (IASB) as well as with the interpretations of the International Financial Reporting Interpretations Committee (IFRIC) as adopted by the European Union (EU). The requirements of section 245a para 1 of the Austrian Commercial Code have likewise been fulfilled.

The fiscal year corresponds to the calendar year. The financial statements of every fully consolidated domestic or foreign company included in the Consolidated Financial Statement for 2022 were prepared as of the balance sheet date of the consolidated financial statements. Consequently, a subgroup with a different regular balance sheet date has prepared interim financial statements for consolidation purposes as of the balance sheet date of the Consolidated Financial Statement.

The Consolidated Financial Statement is prepared in euros. For the purpose of clarity, all items in the consolidated financial statements are shown in millions of euros (EUR m). Due to the financial rounding of individual values and percentages, insignificant discrepancies may arise.

(3) Scope of Consolidation

This Consolidated Financial Statement covers NOVOMATIC AG and the companies that it controls. The control over a subsidiary is assumed if NOVOMATIC AG can exercise control over the associated company either directly or indirectly, is exposed to fluctuating returns on its investment, and can influence returns in terms of their size due to the power to control. Subsidiaries are fully consolidated from the acquisition date, i.e. the date on which the Group gains control over the company. Inclusion in the consolidated financial statements ends when the parent no longer exercises control over the subsidiary.

The equity method is applied for companies over which exists significant influence – but cannot be considered to be controlled – by NOVOMATIC AG.

Affiliated companies, whose influence on the net assets, financial and earnings position of the Group is marginal, are not included in the scope of the fully consolidated companies but are shown as financial assets.

The scope of consolidation has developed as follows:

Scope of consolidation	fully-consolidated	equity method
As of 1/1/2022	196	2
First-time inclusion in 2022	24	2
Disposed of in 2022	-3	0
Merged in 2022	-6	0
As of 12/31/2022	211	4
of which non-Austrian companies	196	3

A summary of fully consolidated subsidiaries, companies consolidated using the equity method, and non-consolidated affiliated companies can be found under other disclosures.

During 2022, the Group consolidated the following subsidiaries:

- easybet7 GmbH, Austria
- Atlantic Sportwetten GmbH, Austria
- Ski Challenge GmbH, Austria
- NOVOMATICECUADOR S.A.S., Ecuador
- Automáticos Luna S.L., Spain
- Recreativos Cenzano S.A., Spain
- Unimatic S.A., Spain
- Leisure Worldwide Ltd., United Kingdom
- Torquay Gaming Ltd., United Kingdom
- High Force Leisure Ltd., United Kingdom
- High Force Leisure (Midlands) Ltd., United Kingdom
- Yhank Capital S.r.l., Italy
- HBG Gaming S.r.l., Italy
- HBG Connex S.p.A., Italy
- HBG Online Gaming S.r.l., Italy
- HBG Entertainment S.r.l., Italy
- Napoli Bingo S.r.l., Italy
- Angelastri Video Giochi S.r.l., Italy
- Five Stars Oosterhout B.V., the Netherlands
- Five Stars Automaten B.V., the Netherlands
- NOVOMATIC AMERICAS PUERTO RICO LLC, Puerto Rico

- Cube Star d.o.o. Belgrade, Serbia
- Grand Casino d.o.o., Serbia
- NOVOGAMES (U) LTD, Uganda

(4) Accounting and Valuation Methods

Standards and Interpretations to be Applied for the First Time in the 2022 Fiscal Year

The following new or revised standards and interpretations were adopted by EU legislation and implemented for the first time in financial year 2022:

Standard / Interpretation

IFRS 3	Amendment: Reference to the Conceptual Framework
IAS 37	Amendment: Onerous contracts – costs of fulfilling a contract
IAS 16	Amendment: Property, plant and equipment – proceeds before intended use
Diverse	Annual Improvements to IFRS Standards – 2018–2020 Cycle

The amendments that took effect had no significant impact on the Consolidated Financial Statement.

Standards and Interpretations Already Published, but only to be Applied in Future Periods

At the date upon which this financial statement was authorized for publication, the following standards and interpretations relevant to the NOVOMATIC Group were already published but not yet mandatory and were not voluntarily applied in advance:

Standard / In	terpretation	Must be applied in fiscal years from
IAS 1	Amendment: Disclosure of accounting policies	1. January 2023
IAS 1	Amendment: Classification and Non-current Liabilities with Covenants	1. January 2024 (not yet endorsed by the EU)
IAS 8	Amendment: Definition of accounting estimates	1. January 2023
IAS 12	Amendment: Deferred Tax related to Asset and Liabilities arising from a Single Transaction	1. January 2023
IFRS 16	Amendment: Lease Liability in a Sale and Leaseback	1. January 2024 (not yet endorsed by the EU)

The introduction and implementation of the aforementioned standards and interpretations in the NOVOMATIC Group is intended from the time of mandatory application taking into account any potential exemptions. These new or amended standards are not expected to have any (material) effects on the Group.

Consolidation Procedures

First-time consolidation of acquired companies is carried out according to the purchase method at the date of acquisition. The consideration transferred in the case of a business combination is measured at its fair value, which is an aggregate of the fair values of the assets acquired and liabilities taken over from the former owner of the acquired company at the date of acquisition in exchange for control of the company. The contingent consideration is treated as part of the transferred consideration and is measured at its fair value at the date of acquisition. If the business combination is achieved in stages, the previously held interest in the acquired entity is revalued at the fair value prevailing at the acquisition date and the resulting profit or loss is recognized in the Consolidated Profit and Loss Account. Additional acquisition costs are directly recognized as expense.

The acquired identifiable assets and liabilities taken over are measured at their fair value at the date of acquisition, unless exceptions thereto exist. In accordance with IFRS 3, any excess of the consideration transferred over the fair values of the identifiable net assets acquired is recognized as goodwill. If the consideration transferred is below the identifiable net assets, the difference is recognized against income after a reevaluation of the acquired net assets.

Non-controlling interests are valued initially at either their respective share of the identifiable net assets or their fair value. During the subsequent accounting, the profit/loss of the subsidiary is attributed proportionally to the non-controlling interests, even if this results in a negative balance. The presentation is within the equity and is separate from the equity attributable to the shareholders of NOVOMATIC AG.

The results of subsidiaries acquired or disposed of during the year are included in the Consolidated Profit and Loss Account from the effective date of acquisition or up to the effective date of disposal.

Changes in interests in subsidiaries without loss of control are recognized as equity transactions.

The results, as well as the assets and liabilities of associated companies, are included using the equity method. Investments in associated companies are recognized on the balance sheet at acquisition costs, adjusted by post-acquisition changes of the Group's share of net assets, as well as by losses resulting from impairment. Losses exceeding the Group's share of the associated company are not taken into account.

All insignificant intercompany receivables, liabilities, expenses and earnings, as well as intragroup profits, are eliminated.

Foreign Currency Translation

Foreign currency transactions are presented in the functional currency by applying the exchange rate between the functional currency and the foreign currency at the time of the transaction. Exchange rate differences from the payment of monetary items at conversion rates that deviate from those initially recognized are recognized immediately in profit or loss.

Foreign fully consolidated subsidiaries are considered as independent companies because they are financially, economically and organizationally independent. Their functional currencies are usually the respective national currencies. Apart from the positions within equity, all balance sheet items are translated into the reporting currency at the exchange rate prevailing on December 31, 2022. Income and expense items of foreign consolidated companies are translated at average exchange rates for the period. Exchange differences arising are recognized in other comprehensive income. Upon the elimination of a foreign company from the consolidation scope, the exchange difference is recognized in profit or loss.

The exchange rates used for the currency translation developed as follows:

Equivalent amount = EUR 1	Exch	ange rate prevailing at balance sheet date	Average exchange rate for the year		
	12/31/2022	12/31/2021	2022	2021	
Australian Dollar	1.5718	1.5647	1.5177	1.5747	
British Pounds	0.8864	0.8413	0.8526	0.8599	
North Macedonian Denar	61.6200	61.6150	61.6129	61.6127	
Peruvian New Sol	4.0394	4.5175	4.0372	4.5866	
Romanian Lei	4.9447	4.9487	4.9307	4.9209	
Serbian Dinar	117.3330	117.5790	117.4426	117.5747	
US Dollar	1.0706	1.1386	1.0540	1.1832	

Intangible Assets and Goodwill

Acquired intangible assets are capitalized at acquisition costs and amortized on a scheduled straight-line basis according to their economic useful life or contract period. Internally generated intangible assets are capitalized at production costs if the criteria for inclusion are met and amortized on a scheduled straight-line basis according to their economic useful life.

Trademarks and licenses can have indefinite useful lives. The assessment of intangible assets with an indefinite useful life is reviewed once a year to decide if the assumption of an indefinite useful life is still justified. If this is not the case, the assumption of an indefinite useful life is changed prospectively to a limited useful life.

For intangible assets with an indefinite useful life, an impairment test is carried out at least annually or, in cases where indications of impairment arise, also during the year. Impairment is given if the recoverable amount is lower than the carrying amount. The recoverable amount is the higher value of the fair value and the value-in-use. Impairment is recognized in the year during which the event causing the impairment arises. Where an impairment subsequently reverses, the assets are written up.

In the case of business combinations, any excess of the consideration transferred over the fair values of the identifiable net assets acquired is shown as goodwill and allocated to cash-generating units for the purpose of an impairment test. The allocation to cash-generating units or groups of cash-generating units is carried out on the identified business segments that are expected to profit from it. The carrying amounts of the goodwill are subject to an impairment test annually as of September 30 (exception: Ainsworth Game Technology Ltd., Australia, as of December 31), or if there is any indication of impairment. The carrying amount is compared to the recoverable amount for the cash-generating unit to which it is allocated. An impairment loss is recognized immediately as an expense. An impairment loss recognized for goodwill may not be reversed in future periods.

The estimated useful lives for intangible assets and goodwill are:

		Useful life in years
	from	to
Goodwill		Indefinite
Trademarks and patents	3	20 or indefinite
Licenses and concessions	5	20 or indefinite
Customer relationships	3	20
Development and software	3	10
Other intangible assets	3	10

Right-of-Use Assets and Leases

In the NOVOMATIC Group, it is determined at the start of a contract as to whether it constitutes or contains a lease.

If it is a lease, a right of use is capitalized and a lease liability is recognized at the start of use. The amount of the right of use corresponds to the amount of the lease liability when the contract is recorded for the first time, adjusted for any initial direct costs of the lessee, prepayments, lease incentives or dismantling obligations, among other things.

The carrying amount of the lease liability is determined by discounting the lease payments agreed during the term of the lease, expected payments from residual value guarantees issued, the exercise prices of purchase options (if it is reasonably certain that they will be exercised), and any payments as a result of a premature termination of the lease (if the premature termination is reasonably certain). The agreed lease payments include all fixed and semi-fixed payments as well as variable payments which are linked to an index or a rate. The lease is discounted using the underlying interest rate, to the extent that this can be determined without any further effort. In all other cases, the incremental borrowing rate is used for discounting.

When being remeasured, right-of-use assets are depreciated to the end of the useful life of the assets or the end of the lease term, and adjusted to reflect any impairment loss identified. With regard to impairment tests in cases where the corresponding indications arise, reference to the above remarks will be made.

The lease liability is subsequently measured and updated using the effective interest method.

In the event of lease modifications and a reassessment of certain parameters relevant to measurement (such as the term of the lease or the lease payments), the lease liability is generally remeasured and, as a rule, the carrying amount of the right-of-use asset is adjusted without affecting income.

	-	-
- 1	ь	
	υ	-

Property, Plant, and Equipment

Property, plant and equipment are stated on the balance sheet at acquisition or production costs less the scheduled straight-line depreciation and amortization. Depreciation of property, plant and equipment begins when they are ready for use. For the determination of the estimated useful life of property, plant and equipment, their expected economic life is taken into account. With regard to impairment tests in cases where the corresponding indications arise, reference to the above remarks will be made.

The estimated useful lives for property, plant and equipment are:

		Useful life in years
	from	to
Buildings	20	50
Investments in rented property	10	20
Plant and machinery	3	10
Gaming machines	3	7
Factory and office equipment	3	10

Investment Property

Investment property denotes land and buildings held but not used in business operations. They are stated at amortized cost. Buildings are written off over their estimated useful lives of 25 to 50 years using the straight-line method.

Inventories

Inventories are stated at acquisition or production cost, or at the lower net realizable value. Costs of raw materials and supplies are calculated using the weighted average price method. Aside from individual manufacturing and material costs, finished and unfinished goods contain reasonable shares of material and production overheads. Inventories are reviewed for slow movement or obsolete items and, if necessary, appropriate adjustments are made. Advance payments concerning inventory are related to advance payments for deliveries.

Other Assets

Precious metals (gold) are valued and recognized in accordance with the current market value. Due to the high liquidity and volatility, a measurement at fair value is usual and considered the most suitable valuation method.

Assets Held for Sale and Sale Groups

Non-current assets and sale groups classified as held for sale are measured at the lower amount of their original book value and the fair value minus the cost of sale. In the event that the Group has agreed on a sale that will result in the loss of control over a subsidiary, all asset positions and debts from said subsidiary will be classified as held for sale.

Financial Instruments

A financial instrument is a contract that is simultaneously recognized by one entity as a financial asset and by that entity's counterparty as a financial liability or an equity instrument. The recognition of the financial instrument in the balance sheet occurs only when the Group is a party to the contract.

Upon first-time recognition, a financial asset or liability is classified as follows:

- Financial Asset Recognized at Amortized Cost
- Financial Assets Measured at Fair Value through Other Comprehensive Income (FVTOCI)
- Financial Asset at Fair Value through Profit or Loss (FVTPL)
- Financial Liabilities Recognized at Amortized Cost
- Financial Liabilities Measured at Fair Value through Profit or Loss

Financial Asset Recognized at Amortized Cost

A financial asset is measured at amortized cost if it is held as part of a business model, the objective of which is to hold financial assets in order to collect the contractual cash flows and the contractual terms of the financial asset result in cash flows at specified points in time that represent only principal and interest payments on the outstanding capital amount. This applies above all to receivables, loans, and bank balances.

Financial Assets Measured at Fair Value through Other Comprehensive Income

If, on the other hand, the financial asset is held within the framework of a business model, the objective of which is both the receipt of the contractual cash flows and the sale of financial assets, it is measured at fair value through other comprehensive income (FVTOCI).

Financial Assets Measured at Fair Value through Profit or Loss

Derivatives, equity instruments (except when the FVTOCI option is exercised) and investment fund units are measured at fair value through profit or loss.

Financial Liabilities Recognized at Amortized Cost

Financial liabilities, which include bonds, borrowings from banks, lease liabilities, and other liabilities, are carried at amortized cost. Non-current liabilities are discounted using the effective interest method, with the interest expense, calculated in accordance with the effective interest rate, recognized in profit or loss. Foreign currency liabilities are valued using the prevailing rates on the balance sheet date and the resulting currency translation differences are recognized in profit or loss.

Financial Liabilities Measured at Fair Value through Profit or Loss

A financial liability is measured at fair value through profit or loss when it is classified as a derivative or contingent consideration from company acquisitions.

The Group uses derivatives as hedging instruments against interest and currency risks in the operating business. These derivatives are valued at fair value on the basis of generally accepted financial mathematical models. Derivatives are recognized as assets when their fair value is positive, and as liabilities when their fair value is negative.

For the initial recognition of contingent considerations in a business combination, the facts and circumstances surrounding the contingent consideration that existed at the time of acquisition are disclosed. Subsequent valuation is measured at fair value through profit or loss.

Impairment of Financial Assets

Impairment losses on financial assets measured at amortized cost or at fair value through other comprehensive income are recognized using the expected credit loss model. The expected credit losses (ECL) are defined as the difference between all contractual payments due to an entity under the contract and all payments expected to be received by the entity.

The expected credit losses are recorded in several stages. For financial assets with a low credit risk at the balance sheet date and financial assets whose credit risk has not increased significantly since first-time recognition, the impairment loss is measured on the basis of the expected twelve-month credit loss (Level 1). The twelve-month credit loss is the credit loss resulting from default events possible within the next twelve months. A low credit risk is assumed if there is an external rating in the investment grade range or if an internal rating corresponds to an external rating in this range.

If there is a significant increase in credit risk since first-time recognition an impairment loss in the amount of the expected credit loss over the term is required (Level 2). A significant increase in credit risk is assumed if the financial asset is more than 30 days overdue.

The expected credit losses on loans, bank balances and other debt instruments are determined methodically using probabilities of default that depend on the rating category. For the items affected, however, the expected credit losses thus determined are of minor significance.

In addition, an assessment is made at each balance sheet date as to whether there is objective evidence of impairment of a financial asset (Level 3). This is the case, for example, when the issuer or borrower has significant financial difficulty or when the financial asset is 90 days overdue.

For trade receivables and contract assets from customer contracts, the simplified impairment model is applied by taking into account expected losses over the entire term. For these receivables and assets, an impairment loss is recognized in the amount of the expected credit losses over the term of the receivable using an impairment loss table. Forward-looking information is also evaluated and, if necessary, the failure rates used are adjusted.

Recognition and Derecognition

Financial assets and financial liabilities are recognized on the Group's balance sheet when the Group becomes a party to the contractual provisions of the financial instrument. Recognition and derecognition are booked at the trading date.

The Group derecognizes a financial asset only when the contractual rights to the cash flows from the asset expire, or when it transfers the financial asset along with all significant risks and rewards associated with ownership of the asset to another entity.

The Group derecognizes a financial liability when the Group's obligations related to that financial liability have been discharged or canceled, or have expired.

Provisions

Provisions for pensions or similar obligations, as well as provisions for severance and jubilee payments, are measured according to the regulations of IAS 19 using the projected unit credit method. The costs of the estimated benefit entitlements are allocated over the whole period of employment. Future increases in remuneration are taken into account. Actuarial gains and losses concerning provisions for severance payments and pensions are recognized in other comprehensive income or charged against income when it comes to jubilee payments. Past service costs are recognized as an expense at the time of plan adjustment. Provisions correspond to the present value of the obligations (DBO). The accrued amounts are based on the expert opinion of gualified actuaries as of the respective balance sheet date.

Other provisions are stated at the amount necessary to cover uncertain payment obligations and result from careful consideration of all the facts involved.

Contingent Liabilities

Contingent liabilities are possible current obligations that arise from past events, where an outflow of resources is nonetheless not probable. If, in rare cases, a present obligation is not recognized in the consolidated financial statements as a provision because the amount of the obligation cannot be measured with sufficient reliability, this is also classified as contingent liability. Contingent liabilities are not stated in the consolidated balance sheet but are disclosed in the notes to the Consolidated Financial Statement.

Revenue and Expense Recognition

The NOVOMATIC Group recognizes revenues from the sale and rental of gaming machines, from the operation of casinos and electronic casinos, as well as from online gaming (e-business) and from betting. Pursuant to IFRS 15, revenues are to be recognized when the customer acquires the power to dispose of the agreed goods and services and may derive a benefit therefrom. The standard provides for a five-step model to recognize revenues. The first step is to identify the contract/contracts with customers and the independent performance obligations so as then to determine the transaction price and to divide up the contractual performance obligations. Revenues are recognized either on a time-related basis or at a specific point in time.

Revenues from the sale of gaming machines are recognized when the control over the promised goods or services passes to the customer. The form and scope of the contracts with customers depend on the respective jurisdiction. The following potential separate performance obligations were essentially identified: Gaming machine, contractually agreed regular software updates, spare parts and other services (e.g. business analytics, reports). For any additional costs arising from the initiation of a contract (e.g. sales commissions), the practical exception according to IFRS 15.94 is applied, as the amortization period is generally less than one year.

Revenue from the **rental** of gaming machines, classified as operating leases, is recognized on a straight-line basis over the period in which the underlying services are rendered. Lease agreements with customers may have different characteristics, particularly with regard to the agreed payments (fixed rent or revenue share models). The following possible separate leasing and non-leasing components were identified: Gaming machine, contractually agreed regular software updates, maintenance/spare parts/other services and customer loyalty programs. Rental prepayments (up-front fees) are recognized as revenue on a straight-line basis over the term of the contract. Customer loyalty programs are deferred so that this portion is not recognized as revenue until the Group has fulfilled the obligation. Revenues from the operation of electronic slot machines (slot arcades) and casinos with live games are recorded as net amount (net gaming revenue). The net amount is calculated as the balance of amounts (IN) less customer payments (OUT) less all incentives and accruals. In a few jurisdictions, the payout of a jackpot may have a mandatory scope; then a corresponding accrual (refund liability) is made. Other discretionary incentives (free catering) and non-discretionary incentives (customer loyalty programs) are not available or only to a minor extent.

Revenues from bets are recognized when the underlying betting event has occurred. The turnover corresponds to the net amount of wagers and payouts from the betting business. Those amounts used by players for events that have not yet taken place are accounted for as a deferred contract item.

Revenues from online gaming include online casinos, games and platform services and are recognized as soon as the underlying games have taken place or services have been rendered. A contract liability is recorded for unused customer credit balances.

Revenues in the other areas are recognized as soon as the respective services have been rendered.

Operating expenses are recognized when incurred or at the date of use of the service.

Financial Result

Interest income includes realized interest income from the investment in funds and investments in financial assets. Other finance income is comprised of dividends and similar income, profits from the sale of financial assets, and income from derivatives.

Interest expense is comprised of interest accrued on debt financing. Other finance cost relates to the impairment of financial assets, losses on the disposal of financial assets and expenses related to derivatives.

Foreign currency effects resulting from intragroup financing are stated separately in the financial result because of their close connection to financing activities.

Taxes

The income tax expense disclosed is comprised of the income tax payments by each subsidiary based on its taxable profit for the year and calculated using the applicable tax rate for the respective jurisdiction (actual taxes), as well as of changes in the deferred taxes.

Deferred taxes are accounted for using the balance sheet liability method and are recognized for temporary differences arising between the carrying amounts stated in the consolidated balance sheet as per IFRS and the corresponding tax base used on the balance sheet of the subsidiary. Furthermore, the probable tax advantages resulting from tax loss carried forward are also taken into account for the determination of deferred taxes. Temporary differences arising from non-deductible goodwill or (under certain circumstances) from the initial recognition of an asset or liability are not recognized.

Deferred tax assets and liabilities are shown net in the Group if a right of set-off exists and the taxes relate to taxpayers in the same tax group.

Important average tax rates used by Group companies are:

Country	Tax rate 2022	Tax rate 2021
Australia	30 %	30 %
Germany	13.8 % – 57.2 %	13.8 % – 57.2 %
United Kingdom	19 %	19 %
Italy	24 % – 27.9 %	24 % - 27.9 %
Latvia	0 % and 20 %	0 % and 20 %
Malta	5 % and 35 %	5 % and 35 %
Macedonia	10 %	10 %
Netherlands	26 %	25 %
Austria	23 % – 25 %	25 %
Peru	29.5 %	29.5 %
Romania	16 %	16 %
Serbia	15 %	15 %
Spain	24 % and 25 %	24 % and 25 %
USA	26 %	27 %

Fair Value Measurement

The fair value is the price that would be received to sell an asset or paid to transfer a liability in an orderly transaction between market participants at the measurement date. The NOVOMATIC Group uses the following hierarchy to allocate certain assets and/or liabilities, which are either to be stated at fair value or at least where the fair value has to be disclosed, to a certain measurement method:

Level 1: Measurement on the basis of quoted (unadjusted) prices in active markets

upon parameters observable in the market.

data.

In the face of varying influencing factors, the fair values presented can only be considered as indicators of the values that could actually be generated on the market.

- Level 2: Measurement on the basis of market prices for similar instruments or on the basis of valuation methods, relying solely
- Level 3: Measurement on the basis of parameters that significantly affect the fair value and are not based on observable market

Estimates and Judgments

For the preparation of the financial statements, assumptions and estimates were made that influence the amount of assets and liabilities, income and expenses, for the review period. Even under a high degree of diligence, these assumptions may differ from the actual circumstances.

For the following situations, the assumptions made at the balance sheet date are of particular importance:

The assessment of recoverability of intangible assets, right-of-use assets, property, plant and equipment is based on assumptions for the future. For the impairment tests, several assumptions to determine the recoverable amount are taken into account. Of particular importance are future cash flows as well as the discount rate. Cash flow predictions are based on financial plans approved by the management. In addition, assumptions for the presence of indicators for impairments or the reversal of impairments are necessary.

Significant estimates are made when measuring the right-of-use assets to be recognized and the associated lease liabilities in the case of leases under IFRS 16 as lessee. This is due to the fact that many leases in the Group have single or multiple extension options, have an indefinite term with corresponding termination rights, or also contain termination rights in the case of terms that are limited. The length of the term on the basis of the estimates made is the main factor determining the amount of the lease liabilities.

Concerning purchase price allocations performed for business combinations, assumptions are made concerning the existence and valuation of assets (in particular intangible assets), liabilities, and contingent liabilities received. The evaluation of their fair value is based on several different assumptions, especially for future cash flows and the discount rate. For the evaluation of contingent considerations, assumptions are made concerning the probability of achieving the defined objectives.

Deferred tax assets are recognized to the extent that it is probable that sufficient taxable income will be generated in future periods to utilize deductible temporary differences or existing tax loss carryforwards.

The fair value of financial assets, as well as derivatives, is derived based on market information available on the balance sheet date. Shares in non-consolidated companies and other investments reported under financial assets are measured in accordance with recognized capitalized earnings methods. When calculating the market value of financial investments, a multiplier method is used as there is no active market available for this. The parameters used in the measurement may be fraught with predictive uncertainty and, similarly, the selection of the suitable peer group requires assumptions about their comparability. In the face of varying influencing factors, the values disclosed may deviate from values realized at a later point in time.

Concerning the valuation of inventories, assumptions must be made regarding market development and economic exploitability.

In the case of receivables, valuation adjustments are made on the basis of assumptions about the probability of default in accordance with the model of expected credit losses.

The assumptions upon which estimates are based are subject to constant scrutiny and adjustment.

Estimates and assumptions relevant to the financial statements were made to the best of our knowledge, based on current events and country-specific government-imposed measures. Assumptions were made and discretionary powers were exercised in particular in the course of the assessment of the impairment of assets.

(5) Impact of the COVID-19 Pandemic and the Ukraine Crisis

The 2022 fiscal year saw a broad recovery in business activity, which was in part due to a relaxation of the measures to combat COVID-19. Temporary closures were largely lifted in the first quarter and only affected individual markets. This allowed the Group's business activities in the two areas of Gaming Operations and Gaming Technology to develop positively.

The conflict between Ukraine and the Russian Federation combined with international sanctions has global economic implications. The Group's overall exposure to these markets is of minor importance, yet there are indirect consequences due to rising energy prices, supply chain bottlenecks and high market volatility.

Further developments are monitored by the Group, and the impact on the Group's operating activities and liquidity is reassessed at regular intervals.

(6) Company Acquisitions

HBG Group, Italy

In November 2022, 80 percent of the shares in the Italian HBG Group consisting of Yhank Capital S.r.l., HBG Gaming S.r.l., HBG Connex S.p.A., HBG Online Gaming S.r.I., HBG Entertainment S.r.I. and Napoli Bingo S.r.I. were acquired. The acquired HBG Group is one of the leading operators on the Italian market and is active both as a concessionaire of VLTs (video lottery terminals) and AWPs (amusement with prizes), as well as in the segments of online gaming, sports betting and the operation of bingo sites. With this acquisition, the Group is continuing its international expansion strategy and can double its market share as a concessionaire in one of the most important gaming markets in Europe.

The acquired HBG companies have been included partly on the basis of provisional fair values for the acquired assets and assumed liabilities. In the case of acquisition accounting, in particular licenses were identified and assessed. The values in the opening balances have not yet been finally determined, and the allocation of the total purchase price to the assets acquired and liabilities assumed has also not yet been completed. Changes are possible, in particular in the area of goodwill and intangible assets.

The following table summarizes the preliminary fair values of this company acquisition:

EUR m	Fair values
Intangible assets	66.2
Right-of-use assets	28.2
Property, plant and equipment	10.9
Other non-current assets	15.9
Deferred tax assets	0.9
Inventories	1.2
Cash and cash equivalents	25.0
Other current assets	62.9
Non-current liabilities and provisions	-38.7
Deferred tax liabilities	-17.2
Current liabilities and provisions	-113.5
Net assets	41.7
Non-controlling interests	-8.3
Goodwill	63.0
Consideration	96.4

The consideration of EUR 96.4 million for this acquisition is to be paid in cash (of which EUR 60.0 million has already been paid). The acquisition-related costs of EUR 0.4 million were recognized as an expense.

Call and put options have been agreed upon for the remaining 20 percent stake of non-controlling interests. The obligation resulting from the written put option was recognized as a liability.

Non-controlling interests have been valued at their respective shares of the recognized identifiable net assets at the acquisition date.

Provisional goodwill resulting from the acquisition reflects expected strategic advantages for the Group due to the further expansion of operational business activities and further potential growth through synergies. The goodwill resulting from this acquisition will probably not be tax-deductible.

amounted to EUR 4.3 million. Assuming that the acquisition date for this business combination was at the start of the reporting period, revenues would come to EUR 117.3 million and the annual profit to EUR -2.7 million.

Other Company Acquisitions

In January 2022, 100 percent of the shares in the two Austrian companies easybet 7 GmbH and Atlantic Sportwetten GmbH were acquired. Together, the acquired companies operate around 430 betting terminals in the federal states. During the year, these two companies were merged with their shareholder Admiral Sportwetten GmbH.

In March 2022, 100 percent of the shares in the Spanish companies Recreativos Cenzano S.A. and Automaticos Luna S.L. were acquired. In addition, the acquisition of 100 percent of the shares in Unimatic S.A., also in Spain, was completed in April 2022. These acquired companies operate a total of 8 gaming arcades.

The acquisition of 100 percent respectively of the shares in Leisure Worldwide Ltd. took place in May 2022, Torquay Gaming Ltd. in June 2022, High Force Leisure Limited and High Force Leisure (Midlands) in October 2022. These acquired companies operate a total of 5 gaming arcades in the UK.

The acquisition of 100 percent of the shares in Cube Star d.o.o. in September 2022 was followed by the acquisition of 90 percent of the shares in Grand Casino d.o.o. in November 2022. Grand Casino operates a live gaming casino in Belgrade, Serbia.

In November 2022, 100 percent of the shares in Five Stars Ooesterhout B.V. and its subsidiary Five Stars Automaten B.V., in the Netherlands, were acquired. The two companies operate one gaming arcade together.

The acquisition of a 60 percent stake in Angelastri Video Giochi S.r.l., a street operator in various regions in Italy, also took place in November 2022. Call and put options have been agreed upon for the remaining 40 percent stake of non-controlling interests. The obligation resulting from the written put option was balanced as a liability.

In addition, assets (asset deal) of the US-based company Present Creative USA LLC were acquired by Greentube USA LLC in November 2022. Present Creative is a US-based game development studio in the field of real money gaming and casual gaming.

These acquisitions and other smaller asset deals are intended to further expand the Group's market position in its core markets on the one hand, and to strengthen its presence in the US gaming market on the other.

These other company acquisitions have been recognized pursuant to IFRS 3, and in part provisional values have been applied as of the reporting date. Accordingly, the values in the opening balances have not yet been finally determined, and the allocation of the total purchase price to the assets acquired and liabilities assumed has also not yet been completed. In particular, changes in the values of goodwill, intangible assets as well as the consideration paid may still occur. The inclusion of these acquired companies in the consolidated financial statement is therefore partially based on provisional fair values.

The following table summarizes the preliminary fair values of these company acquisitions:

EUR m	Fair values
Intangible assets	14.1
Right-of-use assets	2.3
Property, plant and equipment	2.8
Other non-current assets	0.2
Deferred tax assets	0.7
Inventories	0.0
Cash and cash equivalents	8.9
Other current assets	1.1
Non-current liabilities and provisions	-2.5
Deferred tax liabilities	-2.1
Current liabilities and provisions	-4.9
Net assets	20.7
Non-controlling interests	-1.2
Goodwill	26.6
Received surplus affecting income	-0.8
Consideration	45.3

The consideration of EUR 45.3 million for the acquisitions listed above consists of a portion of EUR 45.1 million to be paid in cash (thereof EUR 34.1 million already paid), as well as a contingent consideration amounting to EUR 0.2 million. The conditional purchase price was determined depending on the expected development of future earnings. The acquisition-related costs of EUR 0.4 million were recognized as an expense.

Non-controlling interests have been valued at their respective shares of the recognized identifiable net assets at the acquisition date.

Goodwill resulting from these acquisitions reflect expected strategic advantages for the Group due to the further expansion of operational business activities and further potential growth through synergies. The goodwill resulting from these acquisitions will probably not be tax-deductible.

Revenues since the acquisition date amounted to EUR 6.4 million, whereas the result for the period since the acquisition date amounted to EUR 1.1 million. Assuming that the acquisition dates for these further business combinations were at the start of the reporting period, revenues would come to EUR 15.4 million and the annual profit to EUR 1.7 million.

(7) Notes to the Consolidated Balance Sheet

(7.1) Intangible Assets in EUR m

Acquisition costs	Goodwill	Trademarks and patents	Licenses and concessions	Customer relationships	Development and software	Other intangible assets	Total
As of 1/1/2021	447.7	90.5	665.8	137.2	302.0	71.6	1,714.8
Currency translation adjustments	2.0	2.8	8.5	1.8	2.8	0.0	17.9
Acquisitions through business combinations	16.8	0.0	13.2	0.0	0.4	0.0	30.4
Additions	0.0	0.0	4.2	0.0	12.1	3.9	20.2
Disposals	-2.3	-3.0	-8.7	0.0	-11.7	-2.5	-28.3
Reclassifications	0.0	0.1	5.1	0.0	-1.2	-4.1	-0.1
As of 12/31/2021	464.2	90.4	688.1	139.0	304.5	68.8	1,754.9

Acquisition costs	Goodwill	Trademarks and patents	Licenses and concessions	Customer relationships	Development and software	Other intangible assets	Total
As of 1/1/2022	464.2	90.4	688.1	139.0	304.5	68.8	1,754.9
Currency translation adjustments	-0.7	-1.8	-6.9	0.3	-0.5	0.0	-9.5
Acquisitions through business combinations	89.7	0.4	77.2	0.8	1.9	1.0	170.9
Additions	0.0	0.0	7.1	0.6	11.7	10.7	30.1
Disposals	-5.4	0.0	-5.6	0.0	-7.4	-3.3	-21.6
Reclassifications	0.0	0.0	0.0	0.0	0.5	-2.0	-1.5
As of 12/31/2022	547.7	89.0	759.9	140.7	310.8	75.2	1,923.3

Accumulated amortization	Goodwill	Trademarks and patents	Licenses and concessions	Customer relationships	Development and software	Other intangible assets	Total
As of 1/1/2021	167.0	56.4	335.1	94.7	246.6	54.6	954.4
Currency translation adjustments	0.0	1.6	0.1	1.2	1.9	0.0	4.8
Acquisitions through business combinations	0.0	0.0	0.0	0.0	0.1	0.0	0.1
Depreciation/amortization	0.0	3.6	37.3	6.5	16.7	3.1	67.2
Impairment	5.5	0.0	3.1	8.8	0.4	0.0	17.8
Disposals	-1.5	-3.0	-6.6	0.0	-10.0	-2.4	-23.5
Reclassifications	0.0	0.1	5.1	0.0	-1.7	-3.7	-0.3
Reversal of an impairment	0.0	-9.9	-6.8	-5.5	-18.4	0.0	-40.6
As of 12/31/2021	171.0	48.7	367.2	105.8	235.6	51.7	980.0

Accumulated amortization	Goodwill	Trademarks and patents	Licenses and concessions	Customer relationships	Development and software	Other intangible assets	Total
As of 1/1/2022	171.0	48.7	367.2	105.8	235.6	51.7	980.0
Currency translation adjustments	0.0	-1.1	0.3	0.0	-0.9	0.0	-1.7
Acquisitions through business combinations	0.0	0.1	0.1	0.0	0.5	0.4	1.2
Depreciation/amortization	0.0	3.5	27.8	5.0	19.8	2.5	58.6
Impairment	1.8	0.0	14.0	0.0	0.0	0.2	16.1
Disposals	-4.9	0.0	-2.9	0.0	-6.9	-3.0	-17.8
Reclassifications	0.0	0.0	0.0	0.0	0.0	0.0	0.0
Reversal of an impairment	0.0	0.0	-4.8	0.0	0.0	0.0	-4.8
As of 12/31/2022	167.8	51.2	401.7	110.7	248.1	51.8	1,031.5
Carrying amounts as of 12/31/2021	293.2	41.7	320.9	33.2	68.9	17.1	775.0
Carrying amounts as of 12/31/2022	379.9	37.8	358.3	29.9	62.6	23.3	891.9

Goodwill

Goodwill is allocated to the following groups of cash-generating units:

EUR m	12/31/2022	12/31/2021
Gaming Operations – Germany	73.3	74.4
Gaming Operations – Italy	52.8	47.0
Gaming Operations – Spain	35.7	32.7
Gaming Operations – Great Britain	27.8	27.8
Gaming Operations – Serbia	20.9	16.8
Gaming Operations – Online	18.9	10.3
Gaming Operations – Netherlands	16.0	14.7
Gaming Operations – Austria	5.7	1.1
Gaming Technology – Germany	5.9	5.9
Gaming Technology – Italy	77.0	25.0
Gaming Technology – Spain	7.0	7.0
Gaming Technology – Great Britain	4.5	5.0
Gaming Technology – Online	9.3	1.7
Gaming Technology – Ainsworth	11.4	10.6
Other	13.6	13.1
Total	379.9	293.2

Goodwill with a single value below EUR 4.0 million is summarized under "Other."

Intangible Assets with Indefinite Useful Lives

Intangible assets include licenses amounting to EUR 208.7 million (previous year: EUR 208.9 million) and trademarks amounting to EUR 27.5 million (previous year: EUR 27.5 million) with indefinite useful lives. The licenses and trademarks are allocated to the following groups of cash-generating units. Single values below EUR 4.0 million are summarized under "Other".

Licenses EUR m	12/31/2022	12/31/2021
Gaming Operations – Great Britain	134.7	137.1
Gaming Operations – Latvia	18.6	18.6
Gaming Operations – Spain	51.4	49.1
Other	4.0	4.1
Total	208.7	208.9

Trademarks

EUR m	12/31/2022	12/31/2021
Gaming Technology – Ainsworth	25.1	25.3
Other	2.4	2.2
Total	27.5	27.5

The useful life of the preceding intangible assets is indefinite because there is no prospect of an end to their economic use at the moment.

Impairments and Reversals of Impairments

Details concerning impairment tests for intangible assets may be found under note (7.4).

Research and Development Expenses

Internally generated intangible assets are only capitalized if the criteria stipulated by IAS 38.57 are fulfilled. In the 2022 fiscal year, non-capitalizable development costs of EUR 111.2 million (previous year: EUR 101.9 million) were expensed under "Personnel expenses" and "Other operating expenses".

(7.2) Right-of-Use Assets

The right-of-use assets recognized in connection with IFRS 16 Leases relate to the following types of assets:

EUR m	Real estate	Gaming devices	Office and business equipment, vehicle fleet	Total
As of 1/1/2022	504.6	21.0	5.6	531.2
Currency translation adjustments	-2.5	0.0	0.0	-2.5
Acquisitions through business combinations	29.6	0.2	0.6	30.4
Additions	171.2	11.9	3.6	186.7
Disposals	-31.7	-2.2	-0.3	-34.2
Depreciation/amortization	-96.0	-9.4	-3.3	-108.7
Impairment	-45.0	0.0	0.0	-45.0
Reversal of an impairment	10.8	0.5	0.0	11.3
As of 12/31/2022	541.0	21.9	6.3	569.2

The right-of-use assets stem primarily from the large number of gaming facilities operated (comprising slot arcades, casinos, sports betting outlets and bingo operations), most of which were rented from third parties. The underlying leases are negotiated individually and include a range of different conditions.

(7.3) Property, Plant and Equipment in EUR m

Acquisition costs	Land and buildings	Plant and machinery	Factory and office equipment	Prepayments and property under construction	Total
As of 1/1/2021	879.5	1,131.0	552.8	51.0	2,614.4
Currency translation adjustments	6.3	10.7	3.6	0.0	20.6
Acquisitions through business combinations	2.7	3.3	3.6	0.0	9.5
Additions	40.2	115.9	42.6	23.7	222.5
Disposals	-36.2	-146.9	-45.9	-5.7	-234.7
Reclassifications	4.3	15.1	1.9	-21.2	0.2
As of 12/31/2021	896.8	1,129.1	558.7	47.9	2,632.4

Acquisition costs	Land and buildings	Plant and machinery	Factory and office equipment	Prepayments and property under construction	Total
As of 1/1/2022	896.8	1,129.1	558.7	47.9	2,632.4
Currency translation adjustments	-1.3	1.9	-1.8	0.0	-1.2
Acquisitions through business combinations	9.4	2.6	5.9	0.0	17.9
Additions	53.4	132.1	66.8	40.5	292.8
Disposals	-35.6	-120.8	-40.8	-11.7	-209.0
Reclassifications	21.3	5.3	5.5	-27.5	4.7
As of 12/31/2022	943.9	1,150.2	594.3	49.2	2,737.6

Accumulated amortization	Land and buildings	Plant and machinery	Factory and office equipment	Prepayments and property under construction	Total
As of 1/1/2021	504.6	781.2	417.1	23.0	1,725.9
Currency translation adjustments	2.4	8.0	2.2	0.0	12.7
Acquisitions through business combinations	0.9	1.8	1.4	0.0	4.0
Depreciation/amortization	35.1	151.2	42.5	0.0	228.7
Impairment	5.7	3.7	3.4	7.3	20.1
Disposals	-29.3	-111.0	-34.3	0.0	-174.7
Reclassifications	-0.1	5.9	-3.3	-2.7	-0.1
Reversal of an impairment	-1.3	-1.2	-0.1	-7.7	-10.2
As of 12/31/2021	518.1	839.6	428.9	19.9	1,806.5

Accumulated amortization	Land and buildings	Plant and machinery	Factory and office equipment	Prepayments and property under construction	Total
As of 1/1/2022	518.1	839.6	428.9	19.9	1,806.4
Currency translation adjustments	-1.5	1.0	-1.4	0.0	-1.9
Acquisitions through business combinations	0.4	1.2	2.6	0.0	4.2
Depreciation/amortization	37.0	131.3	43.3	0.0	211.6
Impairment	8.1	7.6	3.1	2.9	21.8
Disposals	-28.5	-103.1	-29.6	-5.8	-167.0
Reclassifications	1.2	-3.3	3.8	-0.5	1.3
Reversal of an impairment	-2.5	-0.4	-1.6	-1.8	-6.3
As of 12/31/2022	532.3	873.8	449.2	14.8	1,870.1
Carrying amounts as of 12/31/2021	378.7	289.4	129.8	28.0	825.9
Carrying amounts as of 12/31/2022	411.7	276.3	145.2	34.4	867.5

Plant and machinery contains slot machines with a book value of EUR 266.9 million (previous year: EUR 277.5 million) for the Group's own operations and rental.

Impairments and Reversals of Impairments

Details concerning impairment tests for property, plant and equipment may be found under note (7.4).

(7.4) Impairments and Reversals of Impairments

7.4.1 Calculation Model and Principles

The recoverable amount is the higher value of the fair value less costs to sell and the value-in-use. Where capitalized earnings methods are applied, cash flow projections for a five-year period based on financial plans approved by the management are used. The cash flow projections are based on the detailed budget for the following fiscal year as well as forecasts for the subsequent four years derived therefrom. The main assumptions are based on the previous fiscal year, experiences of comparable businesses and the overall economic development. During the planning period, these base values are increased by development improvements estimated by the management in light of comparable projects, market potentials and risks.

Cash flows occurring after this detailed planning period of five years are calculated with a growth rate of 0.00 percent to 4.00 percent and, finally, on the basis of a perpetual annuity without a growth rate. The discount rates used for the cash flow forecasts are post-tax interest rates when calculating the fair value less costs to sell and pre-tax interest rates when calculating the value-inuse, taking respective country-specific risks into consideration.

In 2022, the volatile business development of the previous periods continued. While in the first half of the year restrictions in connection with the COVID-19 pandemic were largely lifted in all markets in which the NOVOMATIC AG Group operates, renewed COVID-19 outbreaks in China led to strict lockdown regulations, some of which continued until December. The resulting bottlenecks in global supply chains and the war between Russia and Ukraine that broke out in February led to high price volatility and rising overall inflation in all markets. This rise in inflation was countered in the markets relevant to the Group by an increase in key interest rates.

The effects of these influencing factors were evaluated and taken into account in the cash flow forecasts in accordance with management's assessment. This was based on experience to date, external expert forecasts and ongoing analyses of the respective market situation.

The recognized recoverable amounts of the (groups of) cash-generating units therefore correspond to Level 3 of the valuation hierarchy.

Groups of cash-generating units	Recoverable amount	Discount rate	Pre-tax/post-tax interest rate
Gaming Operations – Germany	Value-in-use	12.14 %	Pre-tax interest rate (09/30)
Gaming Operations – Great Britain	Value-in-use	13.17 %	Pre-tax interest rate (09/30)
Gaming Operations – Italy**	Value-in-use	16.42 %	Pre-tax interest rate (12/31)
Gaming Operations – Netherlands	Value-in-use	12.80 %	Pre-tax interest rate (09/30)
Gaming Operations – Online	Value-in-use	15.65 %	Pre-tax interest rate (09/30)
Gaming Operations – Serbia**	Value-in-use	15.70 %	Pre-tax interest rate (12/31)
Gaming Operations – Spain	Value-in-use	15.34 %	Pre-tax interest rate (09/30)
Gaming Operations – Austria	Value-in-use	13.54 %	Pre-tax interest rate (09/30)
Gaming Technology – Germany	Value-in-use	14.77 %	Pre-tax interest rate (09/30)
Gaming Technology – Great Britain	Value-in-use	13.34 %	Pre-tax interest rate (09/30)
Gaming Technology – Italy**	Value-in-use	18.36 %	Pre-tax interest rate (12/31)
Gaming Technology – Online**	Value-in-use	13.82 %	Pre-tax interest rate (12/31)
Gaming Technology – Spain	Value-in-use	15.80 %	Pre-tax interest rate (09/30)
Gaming Technology – Ainsworth	Value-in-use	17.88 %	Pre-tax interest rate (12/31)
Other	Fair value* and value-in-use	9.09 % to 35.88 %	Post-tax interest rate and pre-tax interest rate (09/30)

* Fair value less costs to sell

** In addition to the valuation as of September 30, a calculation as of December 31 was performed on an extraordinary basis due to significant acquisitions in the fourth quarter.

7.4.2 Goodwill and Intangible Assets with Indefinite Useful Lives

The comparison of carrying amounts with the recoverable amounts for the (groups of) cash-generating units that was undertaken as part of the annual impairment test for goodwill and intangible assets with indefinite useful lives, which was carried out on September 30, 2022, resulted in an impairment to the amount of EUR 1.8 million (previous year: EUR 5.5 million). The underlying cash flow forecasts are based on the financial plans approved by the company management (detailed budget for the following fiscal year and the derived forecasts for the subsequent four years).

The impairment losses recognized relate to the (group of) cash-generating units Gaming Operations – Germany of EUR 1.3 million as well as Gaming Operations – Italy of EUR 0.5 million (previous year: EUR 5.5 million).

Goodwill and intangible assets with indefinite useful lives resulting from acquisitions or the occurrence of a triggering event after September 30, 2022 were tested for impairment as of December 31, 2022. No required impairment was identified.

In addition, the impairment test for the (group of) cash-generating units Gaming Technology – Ainsworth was performed on December 31, 2022. This did not result in any impairment losses in the fiscal year.

- The capital costs considered in the model (WACC before tax) are 17,88 percent.
- The growth rate considered in the model is 0.00 percent per annum.

For the (group of) cash-generating units Gaming Technology – Spain, the recoverable amount (value in use) exceeds the assets to be covered by EUR 1.9 million as of September 30. In the previous year, the recoverable amount (value in use) corresponded to the assets to be covered.

7.4.3 (Other) Intangible Assets, Right-of-Use Assets, and Property, Plant and Equipment

The impairment tests carried out led to impairment losses of EUR 81.7 million on (other) intangible assets, rights-of-use assets, and property, plant and equipment (including investment property (previous year: EUR 62.7 million) and reversals of impairment losses of EUR 22.5 million (previous year: EUR 50.0 million). The impairments (with an individual value of EUR 4.0 million) relate to the (group of) cash-generating units Gaming Operations – Germany at EUR 53.0 million (previous year: EUR 20.0 million), Gaming Operations – Italy at EUR 10.2 million (previous year: EUR 4.5 million), Gaming Technology – Ainsworth at EUR 6.1 million (previous year: EUR 15.3 million), as well as Gaming Operations – Latvia at EUR 4.4 million (previous year: EUR 3.7 million). The impairments (with an individual value of EUR 4.0 million) relate to the (group of) cash-generating units Gaming Operations – Latvia at EUR 4.4 million (previous year: EUR 3.7 million). The impairments (with an individual value of EUR 4.0 million) relate to the (group of) cash-generating units Gaming Operations – Germany at EUR 12.3 million (previous year: EUR 17.5 million), Gaming Operations – Italy at EUR 5.2 million (previous year: EUR 0.0 million).

The following takes a closer look at selected core markets.

Gaming Operations Germany

In the Gaming Operations segment, NOVOMATIC had a strong market position with its German operating companies. In Germany, the new State Treaty on Gaming came into force on July 1, 2021, which sets out a new legal framework for gaming. The state-specific implementation provisions and transitional regulations for existing gaming arcades vary. In the years prior to the entry into force of the new State Treaty on Gaming, there had already been a noticeable contraction in the slot arcade market as a result of stricter regulations.

As in previous years, impairment tests were carried out in 2022 for the assets of the German operating companies. Following the gradual phasing out of COVID-19-related restrictions, the situation of individual slot arcade locations was reassessed. Persistently high inflation and rising consumer costs have dampened customers' mood for gaming. The regulatory environment made business development even more difficult. The work to verify customer eligibility to play on the basis of a query to the central player suspension file OASIS, which was only introduced gradually by the operations, led to distortions of competition until it was fully implemented across the board. Added to this were state-specific laws, such as the German Non-Smoker Protection Act in Lower Saxony, which had a significant impact on the market there.

The impairment tests as at June 20 and December 31 included those slot arcade locations of the operating companies active in commercial electronic casino gaming for which a triggering event was identified, taking into account the new legal regulations and the current economic situation.

In total, impairment losses of EUR 53.0 million and write-ups of EUR 12.3 million were recognized in the fiscal year. The highest share in terms of amount is attributable to impairment losses and write-ups on the right-of-use assets of the rental locations.

An impairment test was also carried out on the assets (in particular the goodwill) of the cash-generating unit Gaming Operations – Germany, resulting in a clear surplus.

- The capital costs considered in the model (WACC before tax) are 12,14 percent.
- The growth rate considered in the model is 4.00 percent per annum.

e 12,14 percent. num.

Gaming Technology – Ainsworth

The financial planning for a planning period of five years prepared by Ainsworth Game Technology Ltd. was used as the basis for the impairment test. The current business development was taken into account when preparing the financial plan.

In the wake of the COVID-19 pandemic, business activity in the regions was affected to varying degrees in Ainsworth Game Technology Ltd.'s area of operations. Business development was re-evaluated as the restrictions came to an end. Triggering events were identified for this reason as of June 30 and December 31. In particular, the expected business development in the markets of Latin America, Australia and the Rest of the World led to write-downs of EUR 6.1 million (previous year: EUR 15.3 million).

Based on the standard impairment test as of December 31, no additional impairment losses needed to be recognized for the (group of) cash-generating units Gaming Technology - Ainsworth. The overall expected business development is mainly influenced by the positively forecasted development in the North American market.

A sensitivity analysis was performed as part of the impairment test, By changing key input factors (e.g., discount rate), ranges for the corporate value were determined. Thus, a change of +100 basis points (EUR -24.5 million) and -100 basis points (EUR +29.5 million) was measured for the discount rate.

(7.5) Investment Property

EUR m	12/31/2022	12/31/2021
Balance as of 1/1	25.9	25.9
Currency translation adjustments	-0.3	0.5
Additions	0.0	1.8
Reclassifications	-1.9	-0.3
Depreciation/amortization	-0.8	-0.9
Impairment	-0.6	-1.1
Reversal of an impairment	0.1	0.0
Balance as of 12/31	22.5	25.9

Investment property denotes land and buildings held but not used in business operations. Gross carrying amounts come to EUR 42.0 million (previous year: EUR 45.2 million) and accumulated depreciation to EUR 19.4 million (previous year: EUR 19.3 million). Largely external valuation reports from regional independent experts were created to determine the fair value. If the underlying assumptions have not materially changed, the reports are not updated. The fair value (fair value hierarchy level 3) amounts to a total of EUR 23.3 million (previous year: 25.9 EUR million).

(7.6) Investments in Associated Companies

EUR m	12/31/2022	12/31/2021
Balance as of 1/1	2.8	2.2
Additions	3.0	0.0
Share of post-aquisition profits	0.8	0.6
Balance as of 12/31	6.7	2.8

The companies recognized using the equity method on the consolidated balance sheet are shown in the investment schedule. The following table shows the basic data from the balance sheet and profit and loss account of the companies recognized at equity, whereas the data corresponds to 100 percent and not to the percentage of shares owned by NOVOMATIC Group in associated companies:

EUR m Assets Liabilities Revenues Annual result

(7.7) Financial Assets

EUR m	12/31/2022	12/31/2021
Investments in affiliated companies, non-consolidated	10.4	10.4
Securities	26.3	26.0
Other investments	170.1	187.1
Total	206.8	223.6

The NOVOMATIC Group indirectly holds a 9.45 percent interest in Österreichische Lotterien Gesellschaft m.b.H. (ÖLG) which is recognized under "Other investments" with a fair value of EUR 152.0 million (previous year: EUR 162.5 million).

The securities primarily comprise stocks and promissory notes. They are not subject to any restraint of disposal.

(7.8) Taxes

Current taxes:

EUR m	12/31/2022	12/31/2021
Current tax receivables	24.2	15.8
Current tax liabilities	51.1	37.0

Deferred taxes:

EUR m	12/31/2022	12/31/2021
Deferred tax assets	138.3	141.8
Deferred tax liabilities	-126.4	-122.9
Total	11.9	18.9

12/31/2022	12/31/2021
44.3	27.1
31.0	18.2
59.5	10.4
2.3	1.8

Deferred tax assets and liabilities result from the following temporary valuation and accounting differences between the carrying amounts of the financial statement prepared according to IFRS and their respective tax bases.

EUR m	12/31/2022	12/31/2021
Intangible assets	-87.7	-80.4
Right-of-use assets	-131.7	-120.5
Property, plant and equipment	11.4	17.8
Financial assets	-13.9	-20.8
Other non-current assets	1.4	-0.7
Inventories	13.6	9.4
Current financial assets	-0.8	1.0
Trade and other receivables	10.6	6.4
Non-current financial liabilities	1.8	-1.5
Non-current lease liabilities	127.9	115.6
Other non-current liabilities	0.2	3.4
Non-current provisions	1.3	7.6
Current financial liabilities	0.2	-0.3
Current lease liabilities	22.4	23.9
Current provisions	0.7	0.4
Trade payables and other liabilities	10.9	7.9
Tax loss carry forward	43.8	49.7
Total	11.9	18.9

Income taxes recognized directly in other comprehensive income:

EUR m	2022	2021
Revaluation of financial assets	-14.9	-20.4
Remeasurement of the net defined benefit liability	3.6	4.9

Deferred taxes are non-current at EUR -45.6 million (previous year: EUR -29.7 million) and current at EUR 57.5 million (previous year: EUR 48.6 million).

In accordance with IAS 12, deferred tax assets on the existing loss carryforwards totaling EUR 43.8 million (previous year: EUR 49.7 million) were capitalized, as these can be set off against future taxable profits. Tax assets are netted with tax liabilities if they concern the same tax authority, and if the right and intention to offset exist.

In 2022, subsidiaries that incurred losses in the current year or the previous years carried forward tax losses in the amount of EUR 768.7 million (previous year: EUR 702.0 million) that can no longer be utilized. Unrecognized deferred taxes for tax losses therefore amounted to EUR 187.4 million (previous year: EUR 173.4 million).

No deferred tax liabilities were recognized on temporary differences between the Group's share of IFRS equity and the tax base of the subsidiaries amounting to EUR 260.8 million (previous year: EUR 219.7 million), as the Group is able to control the timing of the reversal of the temporary differences and the temporary differences are unlikely to reverse in the foreseeable future.

(7.9) Other Non-Current Assets

EUR m	12/31/2022	12/31/2021
Loans	19.9	21.5
Finance lease receivables	17.4	13.9
Purchase price receivables	0.2	4.5
Deposits with gaming authorities	34.2	9.0
Miscellaneous other non-current assets	15.3	12.5
Trade receivables	34.5	35.7
Total	121.5	97.2

Trade receivables of EUR 34.5 million (previous year: EUR 35.7 million) relate to sales transactions with long-term payment terms. The gross carrying amounts of EUR 38.8 million (previous year: EUR 40.0 million) were reduced by impairment losses of EUR -4.3 million (previous year: EUR -4.3 million), corresponding to an expected loss rate of 11.1 % (previous year: 10.8 %).

Finance lease receivables arise from agreements with customers for gaming machines. Please see Note (12) for information on the maturities.

(7.10) Inventories

EUR m	12/31/2022	12/31/2021
Raw materials and supplies	196.0	110.7
Work-in-progress	18.5	17.8
Finished goods and trade goods	116.5	114.0
Prepayments	1.9	2.0
Total	332.9	244.5

The inventory total includes inventory write-downs amounting to EUR 82.8 million (previous year: EUR 83.4 million).

(7.11) Trade Receivables, other Receivables and Assets

EUR m	12/31/2022	12/31/2021
Trade receivables	296.6	244.8
Receivables from non-consolidated affiliated companies	0.7	10.6
Contract assets	0.2	0.6
Prepaid expenses	43.1	37.3
Purchase price receivables	4.2	1.2
Precious metals	54.7	51.3
Other tax receivables, excluding income taxes	10.0	55.9
Other current receivables and assets	101.0	82.3
Total	510.5	484.1

Trade receivables and valuation allowances are broken down as follows:

EUR m				12/31/2022
	Gross amount	Allowances	Expected loss ratio	Book value
Receivables not overdue	182.9	-11.6	6.4 %	171.2
overdue up to 30 Days	58.1	-2.4	4.1 %	55.8
overdue betweeen 30 and 60 Days	10.6	-1.0	9.6 %	9.6
overdue between 60 and 90 Days	8.5	-0.5	5.4 %	8.1
overdue for more than 90 Days	111.4	-59.4	53.4 %	52.0
Total	371.5	-74.9		296.6

EUR m				12/31/2021
	Gross amount	Allowances	Expected loss ratio	Book value
Receivables not overdue	131.2	-11.7	9.0 %	119.4
overdue up to 30 Days	37.5	-5.6	14.8 %	32.0
overdue betweeen 30 and 60 Days	14.4	-1.8	12.8 %	12.6
overdue between 60 and 90 Days	11.6	-1.2	10.5 %	10.4
overdue for more than 90 Days	103.4	-33.0	31.9 %	70.4
Total	298.2	-53.4		244.8

The reported trade receivables include write-downs amounting to EUR -74.9 million (previous year: EUR -53.4 million). The impairment expenses for the reporting period are recognized as other operating expenses in the profit and loss account.

Receivables from non-consolidated affiliated companies include trade receivables of EUR 0.6 million (previous year: EUR 10.6 million).

The prepaid expenses amounting consist in particular of capitalized discounts and expenditures pertaining to 2023 and the following years.

Precious metals with a carrying amount of EUR 54.7 million (previous year: EUR 51.3 million) are measured at the respective traded market value (fair value hierarchy level 1) through profit or loss. The change in value of EUR 3.4 million (previous year: EUR 2.0 million) resulting from the subsequent measurement of precious metals is recognized under other operating income.

Other current receivables and assets are comprised primarily of deferred income.

(7.12) Current Financial Assets

EUR m	12/31/2022	12/31/2021
Securities	0.5	1.1
Loans	3.3	3.6
Finance lease receivables	15.3	8.1
Derivatives	0.0	0.1
Other current financial assets	0.1	0.2
Total	19.1	13.0

(7.13) Cash and Cash Equivalents

EUR m	12/31/2022	12/31/2021
Cash	179.5	132.9
Bank deposit	431.5	430.1
Total	611.0	563.0

The stated cash in the amount of EUR 179.5 million (previous year: EUR 132.9 million) largely serves as cash reserves and base filling of the gaming machines at the various gaming establishments.

(7.14) Share Capital

The share capital of EUR 26.6 million (previous year: EUR 26.6 million) is fully paid up and is divided into 26,590,000 registered nopar value bearer shares. Each share corresponds to EUR 1.0 of the share capital.

(7.15) Capital Reserves

The capital reserves of EUR 85.4 million (previous year: EUR 85.4 million) are tied-up reserves.

(7.16) Retained Earnings

The retained earnings consist of the Group's consolidated profit for the year and of the accumulated profits from previous periods. Retained earnings also include the revaluation of the net defined benefit liability of EUR -10.1 million (previous year: EUR -13.4 million), with the change of EUR 3.3 million (previous year: EUR 0.1 million) recognized in other comprehensive income.

The dividend distribution from the balance sheet profit of NOVOMATIC AG of EUR 50 million is planned in accordance with the Austrian Commercial Code (UGB).

(7.17) Revaluation Reserve

The revaluation reserve includes the revaluation of financial assets (FVTOCI) of EUR 54.7 million (previous year: EUR 66.4 million), with the change of EUR -11.7 million (previous year: EUR 39.0 million) recognized in other comprehensive income.

187

Other current receivables and assets are comprised primarily of the offset with payment service providers, prepayments and

(7.18) Currency Translation Adjustment

Upon consolidation, differences from the translation of foreign subsidiaries at the exchange rates prevailing on the balance sheet date are transferred to this position. For the 2022 fiscal year, changes in the currency translation adjustment amount to EUR -15.6 million (previous year: EUR 15.4 million) in other comprehensive income.

(7.19) Non-Controlling Interests

Non-controlling interests consist of the interests in equity of consolidated subsidiaries held by other shareholders. The portion allocable to the non-controlling interests from change of foreign currency translation adjustments in the amount of EUR 2.0 million (previous year: EUR 3.4 million) is stated in other comprehensive income.

Subsidiaries with non-controlling interests:

		12/31/2022		12/31/2021		
EUR m	Non-controlling interests (%)	Net income attributable to non-controlling interests Profit / Loss	Accumulated non-controlling interest	Non-controlling interests (%)	Net income attributable to non-controlling interests Profit / Loss	Accumulated non-controlling interest
Gaming Technology						
Ainsworth Game Technology Limited, Australia	47.1 %	0.8	110.9	47.1 %	8.9	108.1
Yhank Capital S.r.l., Italy	20.0 %	1.0	9.4			
Gaming Operations						
Admiralu Klubs SIA, Latvia	40.0 %	0.2	22.5	40 %	-1.5	22.3
Alfor SIA, Lettland	40.0 %	2.9	8.1	40 %	-5.4	5.2
Marginal non-controlling interest		2.1	10.0		-2.7	7.0
		7.1	160.8		-0.7	142.6

A summary of financial information regarding Group subsidiaries with significant non-controlling interests (before Group-internal elimination) is presented in the following table:

EUR m				12/31/2022
	Yhank Capital S.r.l., Italy	Ainsworth Game Technology Limited, Australia	Admiralu Klubs SIA, Latvia	Alfor SIA, Latvia
Balance sheet				
Non-current assets	134.3	172.8	55.4	28.5
Current assets	100.0	145.0	6.1	14.7
Non-current liabilities	53.5	25.7	2.6	10.0
Current liabilities	135.2	58.7	2.6	13.0
Income statement				
Revenues	21.5	160.7	12.1	42.4
Annual result	4.4	1.7	0.6	7.3
Dividends paid to non-controlling interest	0.0	0.0	0.0	0.0
Cash flow				
from operating activities	-2.6	13.7	1.5	7.7
from investing activities	6.2	-13.7	-0.1	-6.6
from financing activities	17.5	-10.7	-1.7	2.0
Net change in cash and cash equivalents	21.1	-10.7	-0.4	3.0
EUR m				12/31/2021

	Ainsworth Game Technology Limited, Australia	Admiralu Klubs SIA, Lettland	Alfor SIA, Lettland
Balance sheet			
Non-current assets	177.9	58.0	27.4
Current assets	119.7	4.8	6.8
Non-current liabilities	38.7	4.5	8.5
Current liabilities	31.3	2.4	12.9
Income statement			
Revenues	118.9	1.4	11.1
Annual result	18.9	-3.7	-13.6
Dividends paid to non-controlling interest	0.0	-0.6	-0.2
Cash flow			
from operating activities	35.4	-0.6	-4.0
from investing activities	-7.5	-1.7	-3.6
from financing activities	-18.5	-2.9	0.8
Net change in cash and cash equivalents	9.4	-5.2	-6.8

42/24/2022

(7.20) Non-Current Financial Liabilities

EUR m	12/31/2022	12/31/2021
Bonds	0.0	498.1
Bank loans	857.8	602.6
Other long-term financial liabilities	10.1	12.3
Total	867.9	1,113.0

In February 2022, NOVOMATIC AG made a buyback offer (buyback against cash payment) to the holders of the bond 2016–2023 (EUR 500 million, ISIN AT0000A1LHT0). The company has accepted all valid offers of the bonds for purchase. The result of the buyback offer led to the tendering of bonds with a total nominal amount of EUR 262.4 million. After the settlement, bonds with a nominal amount of EUR 237.6 million remain outstanding. The bond is reported under current financial liabilities (7.24).

Bank loans and overdrafts with a term of between 1 and 5 years amount to EUR 857.8 million (previous year: EUR 602.6 million). The fair value of bank loans amounts to EUR 852.1 million (previous year: EUR 604.3 million).

The weighted average interest rate comes to 1.944 percent (previous year: 1.543 percent).

(7.21) Non-Current Lease Liabilities

The non-current lease liabilities of EUR 555.5 million (previous year: EUR 504.1 million) result from the application of IFRS 16 Leases. The lease payments are divided into a repayment component and a financing component. The repayment portion is offset against the existing lease liabilities, while the financing component is recognized as interest expense in the income statement.

(7.22) Non-Current Provisions

EUR m	12/31/2022	12/31/2021
Provision for severance payments	48.0	44.6
Provision for pensions	9.2	12.6
Provision for jubilee payments	8.6	9.8
Other non-current provisions	7.4	7.5
Total	73.2	74.6

Provision for Severance Payments

Due to legal or collectively agreed obligations, employees in several countries are entitled to receive severance payments upon termination of employment or upon reaching normal retirement age. Such entitlements depend on their years of service and final compensation levels. For the future liabilities, provisions are generated according to actuarial principles. The valuation was carried out in accordance with IAS 19 using the projected unit credit method with an interest rate of 3.42 percent to 4.15 percent (previous year: 0.8 percent to 1.03 percent) and the assumption of a salary increase of 1.0 percent to 3.75 percent (previous year: 0.8 percent). The estimated retirement age refers to the earliest possible retirement age according to local legislation. Discounts due to fluctuations or other circumstances were not included.

Development of the provision for severance payments:

EUR m	12/31/2022	12/31/2021
Balance as of 1/1	44.6	40.6
Amounts recognized in income statement		
Current service cost (+)	4.8	8.0
Interest cost (+)	0.4	0.2
Remeasurement of the period (other comprehensive income)		
Actuarial gains/losses from the change in demographic assumptions	-0.1	0.3
Actuarial gains/losses from the change in financial assumptions	-2.4	0.0
Payments (-)	-5.7	-4.7
Change in the consolidation scope	6.4	0.1
Present value of obligation as of 12/31	48.0	44.6

Sensitivity analysis for severance payments:

	Change of the parameter	Change in the present value of obligation
EUR m		12/31/2022
Discount rate	0.5 %	-1.0
Discount rate	-0.5 %	1.0
Salary increase	0.5 %	1.0
Salary increase	-0.5 %	-1.0

As of December 31, 2022, the average maturity of severance obligations is 9 to 10 years (previous year: 10 to 11 years), depending on the country. Payments in the amount of EUR 7.9 million are expected for the next fiscal year (previous year: EUR 6.4 million).

Provision for Pensions

Due to individual agreements, some Group companies are obligated to accord a pension allowance to employees beginning with the date of their retirement. The amounts of such entitlements depend on years of service and final compensation levels. Measurement was made pursuant to IAS 19 using the projected unit credit method with an interest rate of up to 3.8 percent (previous year: up to 0.9 percent) and a value adjustment of up to 2.2 percent (previous year: up to 1.75 percent).

Development of the provision for pensions:

EUR m	12/31/2022	12/31/2021
Balance as of 1/1	12.7	13.6
Amounts recognized in income statement		
Current service cost (+)	0.1	0.1
Interest cost (+)	0.1	0.1
Remeasurement of the period (other comprehensive income)		
Actuarial gains/losses from the change in demographic assumptions	0.0	-0.5
Actuarial gains/losses from the change in financial assumptions	-2.9	0.0
Payments (-)	-0.8	-0.5
Present value of obligation as of 12/31	9.3	12.7

Sensitivity analysis for pensions:

	Change of the parameter	Change in the present value of obligation
EUR m		12/31/2022
Discount rate	0.5 %	-0.9
Discount rate	-0.5 %	1.0
Pension increase	0.5 %	0.5
Pension increase	-0.5 %	-0.4

As of December 31, 2022, the average maturity of pension obligations is between less than 1 year and 11 years (previous year: between less than 1 and 14 years), depending on the country. Payments in the amount of EUR 0.5 million (previous year: are expected for the next fiscal year. EUR 0.5 million).

Provision for Jubilee Payments

After a long period of service with the company, employees are entitled to jubilee payments arising from collective agreements. The valuation of the jubilee payment commitment was carried out with an interest rate of 1.1 percent to 4.15 percent (previous year: 0.95 percent to 1.03 percent) and the assumption of a salary increase of 2.0 percent to 4.0 percent (previous year: 2.0 percent to 4.0 percent). A fluctuation discount based on an internal statistic concerning withdrawals of the previous three years and considering probable individual continuance in the company until the jubilee payment is due was taken into account.

Development of the provision for jubilee payments:

EUR m	12/31/2022	12/31/2021
Balance as of 1/1	9.9	9.3
Amounts recognized in income statement		
Current service cost (+)	1.0	1.2
Interest cost (+)	0.3	0.7
Actuarial gains/losses	-2.0	-0.9
Payments (-)	-0.4	-0.4
Present value of obligation as of 12/31	8.7	9.9

Other Non-Current Provisions

The other non-current provisions essentially concern provisions for anticipated restoration and dismantling obligations. The development of other non-current provisions is shown below:

EUR m	12/31/2022	12/31/2021
Balance as of 1/1	7.5	13.9
Currency translation adjustments	-0.2	0.2
Change in the consolidation scope	0.2	-0.1
Utilization	-1.2	-4.4
Disposal	-1.4	-4.9
Allocation	2.4	2.8
Balance as of 12/31	7.4	7.5

(7.23) Other Non-Current Liabilities

EUR m	12/31/2022	12/31/2021
Deferred income	4.5	1.1
Other non-current liabilities	12.8	6.3
Purchase price obligations	62.7	14.6
Total	80.0	22.1

Other non-current liabilities mainly include settlements with business partners as well as deposits received.

Purchase price obligations cover contingent considerations from business combinations, purchase price components from business combinations not yet due as well as obligations from written put options for non-controlling interests.

(7.24) Current Financial Liabilities

EUR m	12/31/2022	12/31/2021
Bond	237.0	0.0
Short-term bank liabilities	204.4	316.8
Short-term financial liabilities	7.9	4.7
Derivatives	0.9	0.0
Total	450.1	321.5

The terms of the bond issued by NOVOMATIC AG are:

Nominal value	EUR 237.6m
Term	2016–2023
Denomination	EUR 500.–
Normal interest rate	1,625 % p.a.
Coupon	09/20 every year
Redemption	09/20/2023 bullet
Closing price 12/31/2022	EUR 98.8600
ISIN	AT0000A1LHT0

The bond is listed on the official market at the Vienna Stock Exchange. The fair value of bonds amounts to EUR 234.9 million (previous year: EUR 495.7 million under non-current financial liabilities).

(7.25) Current Lease Liabilities

The current lease liabilities in the amount of EUR 109.7 million (previous year: EUR 109.0 million) result from the application of IFRS 16 Leases. The lease payments are divided into a repayment component and a financing component. The repayment portion is offset against the existing lease liabilities, while the financing component is recognized as interest expense in the income statement.

(7.26) Current provisions

EUR m	Other provisions for personnel	Warranties	Obligations for legal issues	Other short-term provisions	Total
Balance as of 1/1	13.4	2.0	2.7	35.3	53.5
Currency translation adjustments	-0.3	0.0	0.0	-0.4	-0.7
Change in the consolidation scope	0.5	0.0	0.0	3.3	3.8
Utilization	-11.8	-1.8	-0.9	-17.9	-32.4
Disposal	-1.1	0.0	-0.5	-6.8	-8.5
Allocation	26.3	2.5	16.7	33.4	78.9
Balance as of 12/31	27.0	2.7	18.0	46.9	94.7

The other current provisions primarily relate to taxes and fees, consulting services and provisions for outstanding bills.

(7.27) Trade Payables and Other Liabilities

EUR m	12/31/2022	12/31/2021
Trade payables	108.6	84.8
Payables to non-consolidated affiliated companies	3.0	0.4
Contract liabilities	20.3	17.8
Reimbursement liability	6.4	5.3
Deferred income	35.1	32.7
Liabilities to employees	86.2	61.1
Other liabilities from social security obligations	17.8	10.1
Other taxes (except income tax)	195.5	131.9
Purchase price obligations	49.0	25.6
Other short-term liabilities	55.3	44.6
Total	577.2	414.4

Deferred income consists mainly of special rent payments for slot machines and loyalty rewards for clients in Germany.

Other tax liabilities (excluding income taxes) mainly relate to sales taxes, gaming taxes and betting fees.

Purchase price obligations cover contingent considerations from business combinations, purchase price components from business combinations not yet due as well as obligations from written put options for non-controlling interests.

Other current liabilities consist mainly of deposits received, outstanding invoices, short-term clearing accounts, and accrued interest.

(8) Notes to the Income Statement

The income statement was prepared applying the total cost method.

(8.1) Revenues

EUR m	2022	2021
Sale revenues	402.5	304.2
Operation of slot machines	1,324.6	690.3
Live game	59.4	23.1
Income from rent and management services	507.1	415.8
Betting income	258.6	166.4
eBusiness income	261.5	246.2
Income from food and beverage	32.8	13.6
Other sales	101.1	53.2
Sales reduction	-87.5	-70.3
Total	2,859.9	1,842.3

Revenue of EUR 2,368.7 million (previous year: EUR 1,443.0 million) is recognized from customer contracts and EUR 491.2 million (previous year: EUR 399.2 million) from other sources - rental income.

Revenue results from the fulfillment of performance obligations, which are recognized at a specific point in time at EUR 2,314.9 million (previous year: EUR 1,407.3 million) and over a period of time at EUR 545.0 million (previous year: EUR 434.9 million). The revenues recognized at one point in time are distributed as follows: EUR 535.5 million (previous year: EUR 393.4 million) to the Gaming Technology segment, EUR 1,778.7 million (previous year: EUR 1,013.6 million) to the Gaming Operations segment and EUR 0.7 million (previous year: EUR 0.3 million) to the Other segment. The revenues recognized over a period of time are distributed as follows: EUR 536.9 million (previous year: EUR 412.8 million) to the Gaming Technology segment, EUR 6.7 million (previous year: EUR 20.5 million) to the Gaming Operations segment and EUR 1.4 million (previous year: EUR 1.6 million) to the Other segment.

(8.2) Gaming Taxes and Betting Fees

EUR m	2022	2021
Gaming taxes	-334.0	-189.5
Betting fees	-21.9	-18.8
Total	-355.9	-208.3

(8.3) Changes in Inventories of Finished Goods and Work in Progress as well as Own Work Capitalized

EUR m	2022	2021
Changes in inventories of finished goods and work in progress	22.6	-28.0
Own work capitalized	81.3	73.8
Total	103.9	45.7

Own work capitalized consists mainly of internally produced electronic gaming machines.

(8.4) Other Operating Income

EUR m	2022	2021
Income from the disposal of tangible assets and property, plant and equipment	17.2	20.9
Foreign exchange gains	13.9	10.4
Other operating income	80.6	216.3
Total	111.7	247.6

Other operating income includes, in particular, charged costs, proceeds from tronc (voluntarily surrendered share of players' profits), write-ups to precious metals, insurance, charter services, and other ancillary income. In the previous year, this item also included income from government grants and repayment claims.

(8.5) Cost of Material and Other Purchased Services

EUR m	2022	2021
Material cost	-315.8	-176.9
Purchased services for production	-14.5	-12.6
Total	-330.4	-189.5

(8.6) Personnel Expenses

EUR m	2022	2021
Wages and salaries	-685.2	-474.9
Expenses for severance payments	-11.1	-13.4
Expenses for pensions	-4.9	-4.3
Expenses for mandatory social contributions and payroll-related taxes	-139.3	-106.9
Other social expenses	-15.1	-8.6
Total	-855.6	-608.2

Expenses for severance payments include EUR 1.3 million (previous year: EUR 0.9 million) and expenses for pensions include EUR 1.0 million (previous year: EUR 0.8 million) for defined contribution plans.

The average number of employees (headcount) developed as follows:

	2022	2021
Salaried employees	6,744	6,147
Workers	16,433	14,834
Total	23,177	20,981

(8.7) Amortization, Depreciation, Impairment and Reversal of Impairment for Intangible Assets, Property, Plant and Equipment, and Investment Property

EUR m	2022	2021
Scheduled depreciation/amortization	-271.0	-296.9
Impairment	-38.5	-39.0
Reversal of an impairment	11.2	50.8
Total	-298.3	-285.0

The breakdown of the depreciation/amortization for the year according to the individual asset classes is shown in notes (7.1), (7.3) and (7.4).

Impairments are distributed as follows: EUR 7.9 million (previous year: EUR 19.5 million) attributable to the Gaming Technology segment, EUR 30.0 million (previous year: EUR 16.9 million) to the Gaming Operations segment, and EUR 0.6 million (previous year: EUR 2.7 million) to the Other segment. Impairment reversals are distributed as follows: EUR 1.8 million (previous year: EUR 42.3 million) to the Gaming Technology segment, EUR 9.2 million (previous year: EUR 17.5 million) to the Gaming Operations segment and EUR 0.2 million (previous year: EUR 0.0 million) to the Other segment. Prior year figures were partially updated because of adjusted calculation method.

(8.8) Amortization, Depreciation, Impairment and Reversal of Impairment for Right-of-Use Assets

EUR m	2022	2021
Scheduled depreciation/amortization	-108.5	-112.0
Impairment	-45.0	-29.2
Reversal of an impairment	11.3	9.0
Total	-142.2	-132.2

The breakdown of the depreciation/amortization for the year according to the individual asset classes is shown in notes (7.2) and (7.4). Impairments are distributed as follows: EUR 0.6 million (previous year: EUR 2.7 million) to the Gaming Technology segment and EUR 44.4 million (previous year: EUR 26.4 million) to the Gaming Operations segment. EUR 11.3 million (previous year: EUR 9.0 million) of the impairment reversals resulted from the Gaming Operations segment.

(8.9) Other Operating Expenses

EUR m	2022	2021
Other taxes, fees and charges	-83.9	-49.4
Maintenance	-60.7	-43.3
Energy	-69.2	-30.2
Telephone, communications	-25.1	-20.3
Rental, lease and operating expenses	-42.3	-22.2
Insurance	-7.3	-6.8
Vehicle fleet operation costs	-18.5	-12.4
Legal, audit and consulting costs	-39.1	-31.0
Other services received	-43.7	-32.1
Advertising costs	-107.6	-85.5
Traveling costs	-15.5	-7.1
Development costs	-26.9	-23.6
License costs	-24.3	-19.5
Commissions	-20.6	-16.6
Partners' shares	-29.6	-16.5
Bad debt and valuation adjustment	-10.3	-17.8
Loss from the disposal of fixed asset	-5.0	-6.3
Security costs	-19.5	-10.3
Shipping costs and outgoing freight	-12.1	-9.6
Bank charges	-27.4	-20.0
Foreign exchange losses	-9.2	-5.3
Claims	-13.1	-5.1
Other expenses	-64.0	-51.1
Total	-774.8	-542.1

Other expenses include, in particular, charged costs, various services, contributions, and administrative costs.

(8.10) Interest Income

EUR m	2022	2021
Interest income	9.3	4.5
Interest income from finance lease	2.7	2.3
Total	12.0	6.8

(8.11) Other Financial Income

EUR m	2022	2021
Dividends from other investments	23.7	11.6
Other financial income	3.5	5.4
Total	27.2	17.0

Dividends from other investments amounted to EUR 18.1 million (previous year: EUR 8.6 million) from financial investments and to approximately EUR 5.5 million (previous year: EUR 3.0 million) from other investments.

(8.12) Interest Expenses

EUR m	2022	2021
Interest expenses	-12.1	-19.2
Interest on obligation bonds	-4.8	-11.2
Total	-16.9	-30.5

(8.13) Interest Expenses for Leases

EUR m	2022	2021
Interest expenses for leases	-27.5	-25.1
Total	-27.5	-25.1

(8.14) Other Financial Expenses

EUR m	2022	2021
Losses from the disposal of financial assets	-1.5	-0.1
Impairment on financial assets, loans and securities	-1.0	-0.9
Other financial expenses	-11.4	-13.2
Total	-13.9	-14.2

(8.15) Currency Exchange Gains/Losses from Intra-Group Financing

Foreign currency effects resulting from intra-group financing are stated separately in this item because of their close connection to financing activities. Currency exchange gains/losses amount to EUR 5.0 million (previous year: 4.0 EUR million).

(8.16) Taxes on Income

EUR m	2022	2021
Current income tax expenses	-83.3	-54.3
Current income tax relating to other periods	-2.2	-2.6
Deferred tax income/expense	-5.2	-7.2
Total	-90.7	-64.1

The reconciliation of the income tax charge using the Austrian cor to the effective tax rate for the 2022 fiscal year is as follows:

EUR m Earnings before taxes Computed income tax of 25 percent (previous year: 25 percent) Adjustment of the computed income tax Differing foreign tax rates Effects of non-taxable income Effects of non-deductable expenses Effects of tax advantages Actual income tax relating to other periods Effects of change in tax rate on deferred taxes Effects of initially not recognized and unused tax losses and possi on the actual income tax

on the deferred income tax Effects of adjustments or of the reversal of a previous adjustment

deferred tax asset

Effects of unused tax losses carry forward and possible offsets not as deferred taxes

Withholding tax

Other

Effective income taxes

Effective Group income tax rate

Income taxes included in the other comprehensive income:

EUR m

Revaluation of financial assets (FVTOCI)

Remeasurement of the net defined benefit liability

201

The reconciliation of the income tax charge using the Austrian corporate income tax rate of 25 percent (previous year: 25 percent)

	2022	2021
	305.0	129.0
	-76.3	-32.3
	3.0	-4.5
	14.2	6.1
	-20.4	-15.1
	3.9	3.0
	-2.2	-1.1
	0.2	-8.2
sible offsets		
	1.3	0.7
sible offsets	2.2	1.5
nt of a		
	-6.5	-2.4
ot recognized		
	-18.0	-14.1
	-0.6	-0.4
	8.4	2.5
	-90.7	-64.1
	29.7 %	49.7 %

2022	2021
5.6	-10.7
-1.3	0.0

(9) Notes on the Cash Flow Statement

Cash flow from operating, investing and financing activities is shown separately in the consolidated cash flow statement. The consolidated cash flow statement was prepared in accordance with the indirect method. Liquid funds correspond to cash and cash equivalents as well as bank balances stated on the balance sheet.

The Group undertook the following non-cash investing and financing activities that are not reflected in the cash flow statement: Liabilities or charges from the acquisition of companies of EUR 47.5 million (previous year: EUR 0.3 million). The recognized rightof-use assets and lease liabilities constitute non-cash items to begin with. Only the ongoing lease payments lead to an outflow of funds, which is shown in the cash flow statement under financing activities. Open lease liabilities amounted to EUR 665.2 million (previous year: EUR 613.1 million).

(10) Notes on Segment Reporting

For management purposes, the NOVOMATIC Group is divided into two business segments. These strategic segments form the basis for the segment reporting.

The "Gaming Technology" segment includes the production, sale and rental of gaming and entertainment machines, and the online B2B business.

The "Gaming Operations" segment consists of the operation of casinos and electronic gaming machine casinos, the betting business (in particular sports and horse-racing betting), and the online B2C business.

The valuations for the segment reporting correspond to the accounting policies used for the IFRS consolidated financial statement. Those assets and liabilities that are not directly related to the gaming operation are summarized under the "Other" segment. Reconciliation comprises adjustments due to the consolidation.

The inter-segment exchange of goods and services shows the supply and service relationships between the operating segments. The charging is carried out at arm's length. Intercompany expenses, income and profits are eliminated in the reconciliation of segment revenues and/or segment results to the amounts disclosed in the consolidated financial statement.

Segment assets consist mainly of intangible assets, right-of-use assets, property, plant and equipment, inventories, trade receivables, and cash balances. In line with the internal reporting system and segment management, intra-group leases are not recognized for the lessee, but are instead presented as expenses for the period. Segment liabilities consist mainly of trade payables, lease liabilities, provisions, and deferred income. During the reconciliation of the segment assets and liabilities, intercompany receivables and liabilities are eliminated as part of the consolidation of debts.

Unallocated assets and/or debts comprise those items on the balance sheet that are not defined as segment assets or segment debts and are used for the reconciliation with the consolidated value.

Segment Revenues

EUR m					2022
	Gaming Technology	Gaming Operations	Other	Reconciliation	Total
External revenues	1,072.4	1,785.5	2.1	0.0	2,859.9
Intra-segment revenues	142.2	16.3	7.5	-166.0	0.0
Total revenues	1,214.6	1,801.8	9.6	-166.0	2,859.9

EUR m					2021
	Gaming Technology	Gaming Operations	Other	Reconciliation	Total
External revenues	806.2	1,034.1	1.9	0.0	1,842.3
Intra-segment revenues	119.7	13.1	7.3	-140.0	0.0
Total revenues	925.9	1,047.2	9.2	-140.0	1,842.3

Segment Result

EUR m					2022
	Gaming Technology	Gaming Operations	Other	Reconciliation	Total
Segment result (EBIT)	230.2	107.9	-14.3	-5.4	318.4
Financial result					-13.4
Earnings before taxes					305.0
Income taxes					-90.7
Annual result					214.3

				2021
Gaming Technology	Gaming Operations	Other	Reconciliation	Total
152.9	27.6	-2.5	-7.7	170.3
				-41.3
				129.0
				-64.1
				64.9
	5 57	5 57 51		

Segment Assets and Liabilities

EUR m						2022
	Gaming Technology	Gaming Operations	Other	Reconciliation	Not-Allocated Assets/Liabilities	Total
Segment assets	1,689.3	1,893.1	81.5	-231.5	889.8	4,322.2
Segment liabilities	542.2	1,046.4	23.5	-233.4	1,607.3	2,985.9
EUR m						2021
	Gaming Technology	Gaming Operations	Other	Reconciliation	Not-Allocated Assets/Liabilities	Total
Segment assets	1,381.6	1,740.3	80.4	-156.9	899.0	3,944.3
Segment liabilities	397.3	883.0	12.1	-154.9	1,634.6	2,772.0

Other Segment Information

EUR m					2022
	Gaming Technology	Gaming Operations	Other	Reconciliation	Total
Scheduled depreciation/amortization	-160.3	-215.9	-3.3	0.0	-379.5
Impairment	-8.6	-74.4	-0.6	0.0	-83.5
Reversal of an impairment	1.8	20.5	0.2	0.0	22.5
Investments	140.1	180.7	1.9	0.0	322.8
Investments in right-of-use assets	14.3	172.4	0.0	0.0	186.7
Investments through business combinations	123.9	90.0	0.0	0.0	214.0
Income from associates	-0.2	0.0	1.0	0.0	0.8
Carrying amount of associated companies	1.8	1.0	3.8	0.0	6.7

EUR m					2021
	Gaming Technology	Gaming Operations	Other	Reconciliation	Total
Scheduled depreciation/amortization	-179.4	-226.2	-3.3	0.0	-408.9
Impairment	-22.2	-43.3	-2.7	0.0	-68.2
Reversal of an impairment	42.3	17.5	0.0	0.0	59.8
Investments	119.3	114.5	8.9	0.0	242.7
Investments in right-of-use assets	11.8	143.8	0.0	0.0	155.6
Investments through business combinations	0.1	43.8	0.0	0.0	43.9
Income from associates	0.0	0.0	0.6	0.0	0.6
Carrying amount of associated companies	0.0	0.0	2.8	0.0	2.8

Geographical Information

The Group recorded the following revenues and assets in the individual regions:

EUR m											2022
	Austria	Germany	Italy	United Kingdom	Spain	Nether- lands	Eastern Europe	Other countries	Online	Non- allocated assets	Total
Gaming Technology	58.6	286.9	159.2	28.1	57.0	7.0	104.3	248.7	122.6	-	1,072.4
Gaming Operations	314.1	400.1	197.4	260.3	96.0	71.5	304.0	0.0	142.1	-	1,785.5
Other	0.0	0.5	0.0	0.4	0.0	0.0	0.0	1.2	0.0	-	2.1
Revenues	372.7	687.5	356.5	288.7	153.1	78.5	408.3	249.9	264.7	-	2,859.9
Assets	482.0	542.2	621.1	364.1	311.7	97.1	472.9	417.2	124.0	889.8	4,322.2

FUR

EUR m											2021
	Austria	Germany	Italy	United Kingdom	Spain	Nether- lands	Eastern Europe	Other countries	Online	Non- allocated assets	Total
Gaming Technology	41.0	261.4	78.2	14.2	43.6	5.3	93.8	163.0	105.8	-	806.2
Gaming Operations	180.2	203.4	120.3	142.1	73.9	38.7	176.4	0.0	99.1	-	1,034.1
Other	0.0	0.9	0.0	0.4	0.0	0.0	0.0	0.6	0.0	-	1.9
Revenues	221.1	465.7	198.5	156.7	117.5	44.0	270.1	163.6	204.9	-	1,842.3
Assets	450.4	593.2	341.8	402.2	278.6	103.3	419.4	367.2	89.2	899.0	3,944.3

Revenues are allocated to the individual regions based on the domicile of the company recording such revenues. The geographic region Online contains the companies of the Greentube Group active in online and mobile gaming.

(11) Notes on Financial Instruments

12/31/2022	Measurement acc. to IFRS 9								Meas	surement acc. to	IFRS 9				
Mio. EUR	Financial assets value t	and financial hrough profit		Financial asse com	ets at fair value the nprehensive incom	ough other		Financial assets and financial liabilities at amortized cost							
	Holdings in non- consolidated entities	Derivatives	Purchase price obligations (contingent considerations)	Investments	Financial investments	Securities	Cash and cash equivalents	Trade receivables and Lease	Loans	Bonds	Bank Liabilities	Lease Liabilities	Trade payables	Other receivables and liabilities	Purchase price obligations (written put options)
Financial assets															
Financial assets	10.4			18.0	152.0	26.3									
Other non-current assets								51.9	20.1					49.5	
Trade receivables, other receivables and assets								297.2						97.3	
Current financial assets						0.5		15.3	3.3					0.1	
Cash and cash equivalents							611.0								
TOTAL	10.4	0.0	0.0	18.0	152.0	26.8	611.0	364.5	23.4	0.0	0.0	0.0	0.0	146.9	0.0
Financial liabilities															
Non-current financial liabilities									0.1	0.0	857.8	555.5		9.9	
Other non-current liabilities			2.3											37.5	34.5
Current financial liabilities		0.9							2.9	237.0	204.4	109.7		5.0	
Trade payables and other liabilities			5.2										111.0	89.7	10.1
TOTAL	0.0	0.9	7.5	0.0	0.0	0.0	0.0	0.0	3.0	237.0	1,062.2	665.2	111.0	142.2	44.6

12/31/2021		Measurement acc. to IFRS 9						Measurement acc. to IFRS 9							
EUR m		s and financial through profit	liabilities at fair or loss		ts at fair value thro prehensive incom			Financial assets and financial liabilities at amortized cost							
	Holdings in non- consolidated entities	Derivatives	Purchase price obligations (contingent considerations)	Investments	Financial investments	Securities	Cash and cash equivalents	Trade receivables and Lease	Loans	Bonds	Bank Liabilities	Lease Liabilities	Trade payables	Other receivables and liabilities	Purchase price obligations (written put options)
Financial assets															
Financial assets	10.4			24.6	162.5	26.0									
Other non-current assets								49.6	26.0					21.1	
Trade receivables, other receivable and assets	S							255.4						79.8	
Current financial assets		0.1				1.1		8.1	3.6					0.2	
Cash and cash equivalents							563.0								
TOTAL	10.4	0.1	0.0	24.6	162.5	27.1	563.0	313.1	29.5	0.0	0.0	0.0	0.0	101.1	0.0
Financial liabilities															
Non-current financial liabilities									4.0	498.1	602.6	504.1		8.4	
Other non-current liabilities			1.2											19.0	0.0
Current financial liabilities									0.1	0.0	316.8	109.0		4.6	
Trade payables and other liabilities	5		2.3										85.1	59.0	9.0
TOTAL	0.0	0.0	3.6	0.0	0.0	0.0	0.0	0.0	4.1	498.1	919.4	613.1	85.1	91.0	9.0

Valuation of Financial Instruments

For financial instruments, the following tables show the carrying amounts and the fair values of the individual financial assets and liabilities by category in accordance with IFRS 9.

a) Fair Value of Financial Assets and Liabilities Carried at Regularly Evaluated Fair Value

For financial reporting purposes, some of the Group's assets and liabilities are measured at fair value in accordance with the fair value hierarchy.

EUR m	12/31/2022	12/31/2021	Hierarchy
Financial assets			
Holdings in non-consolidated entities	10.4	10.4	Level 3
Investments – Other	18.0	24.6	Level 3
Investments – Financial investments	152.0	162.5	Level 3
Securities – Equity instruments	26.2	26.0	Level 1
Securities – Debt instruments	0.7	1.1	Level 1
Derivatives (positive market values)	0.0	0.1	Level 2
Financial liabilities			
Derivatives (negative market values)	0.9	0.0	Level 2
Purchase price obligations – Contingent considerations	7.5	3.6	Level 3

Shares in non-consolidated affiliated companies are recognized in the income statement at fair value through profit or loss and other equity interests are recognized at fair value in other comprehensive income with no effect on income. The valuation is based on recognized income approaches. The underlying cash flows from the multi-year plan are discounted using a country-specific interest rate.

The financial investments include the indirectly held 9.45 percent interest in Österreichische Lotterien Gesellschaft m.b.H. (ÖLG). For the market value measurement, internally created company valuations were used, applying recognized multiplier methods. An industry multiple derived from a peer group of seven international lottery companies was applied. The main input factor for this is the average ratio of enterprise value (EV) to EBITDA or to EBIT for the selected peer group which is based on current market data and represents the average market capitalization. At the time of submitting the offer or acquiring the interest, the EV/EBITDA multiplier was 7.83 and the EV/EBIT multiplier 8.89. The updated determination of the stated multipliers led to an EV/EBITDA multiplier of 8.64 and an EV/EBIT multiplier of 14.79. Firstly, the pro-rated EBITDAs and EBITs of ÖLG and its (sub-)subsidiaries from the most recent financial information were calculated using these two multipliers. The entity value so calculated was increased by the net financial liabilities, and adjusted for the pro rate equity of subordinated investments. Based on this equity 100 percent of the shares, the proportional market value for the 9.45 percent investment was determined. This remeasurement of financial investments was recorded in equity, resulting in a revaluation of around EUR 10.5 million which had no impact on income in the current reporting period. An increase in the multiplier by 0.5 would lead to an increase in the fair value by EUR 6.4 million, and an increase in the underlying EBITDA/EBIT of the valuation item by 10 percent would result in an increase in the fair value of around EUR 14.4 million.

Securities relate to listed equity instruments (e.g. shares) or debt instruments (e.g. bonds). For the valuation, the bid prices quoted on an active market (e.g. stock market) are used.

The Group has designated the aforementioned equity instruments – other investments, financial investments and securities – at fair value through equity in other comprehensive income. These equity instruments relate to financial investments that the Group intends to hold for strategic purposes.

The derivative financial instruments (to hedge future foreign exchange cash flows) comprise forward currency contracts, the fair value of which is ascertained using the discounted cash flow method. For this, the future cash flows determined as of the valuation date are discounted using suitable discount rates with matching maturities (observable interest rate curves on the balance sheet date or the most recently applicable interest rate curve prior to the balance sheet date (December 31, 2022)). Market valuations of derivative financial instruments are carried out by the Group's own treasury management system, as well as the banks involved. The market value of derivatives corresponds to the value that the individual company would receive or have to pay if the contract was settled as of the balance sheet date. Changes in fair value are recorded in profit and loss.

To hedge financial risks, the NOVOMATIC Group entered into the following derivative contracts:

EUR m	Nomina
USD forward contract – positive market value	
USD forward contract – negative market value	
Total	

For USD forward contracts, the change in fair value is recognized in the income statement.

The contingent considerations from business combinations result from the contractual obligations of the acquiring Group company to pay an additional purchase price to the seller if certain contractually agreed financial performance indicators (e.g. revenue or EBITDA goals) are reached within a certain period after closing. The valuation of the obligations from contingent purchase prices is based on updated revenue and/or EBITDA estimates. The contingent considerations are shown in the balance sheet with EUR 2.3 million (previous year: EUR 1.2 million) under the other non-current liabilities (purchase price obligations) and with EUR 5.2 million (previous year: EUR 2.3 million) under the other current liabilities (purchase price obligations).

13.5

 12/31/2022
 12/31/2021

 al value
 Market value
 Nominal value
 Market value

 0.0
 0.0
 1.9
 0.1

 13.5
 -0.9
 0.0
 0.0

1.9

0.1

-0.9

b) Fair Value of Financial Assets and Liabilities Not Carried at Fair Value Regularly, Whereby the Fair Value Has to Be Disclosed

For financial instruments valued at cost, the following table provides an overview of the book values as well as the corresponding fair values:

		12/31/2022		12/31/2021	
EUR m	Book value	Fair value	Book value	Fair value	Hierarchy
Financial liabilities					
Bonds	237.0	234.9	498.1	495.7	Level 1
Bank liabilities	1,062.2	1,056.5	919.4	921.9	Level 2

For the fair value of the bonds, the stock market price on the valuation date or the last valid market price prior to the balance sheet date (December 31, 2022) was used. The market value of bank obligations is determined by discounting future fixed cash flows related to these obligations at the market interest rate on the balance sheet date.

For cash, trade receivables, trade payables, other current receivables and other current liabilities, the fair value roughly corresponds to the carrying amount due to the short residual maturities.

For loans and borrowings, as well as other non-current financial receivables and liabilities, no major deviations between fair value and carrying amount are assumed. The default risk is taken into consideration through the application of valuation allowances.

Net Result by Category

12/31/2022				Subsequen	t measurement
EUR m	Allowances	at fair value through income statement	at fair value through other comprehensive income	Disposal results	Net results
Financial assets measured at amortized cost	-7.0				-7.0
Financial assets measured at fair value through profit or loss		0.7			0.7
Financial assets measured at fair value through other comprehensive income			-17.3	0.0	-17.3
Financial liabilities measured at fair value through profit or loss		-1.1			-1.1

12/31/2021				Subsequent measurement	
EUR m	Allowances	at fair value through income statement	at fair value through other comprehensive income	Disposal results	Net results
Financial assets measured at amortized cost	-14.9				-14.9
Financial assets measured at fair value through profit or loss		1.7			1.7
Financial assets measured at fair value through other comprehensive income			42.9	0.0	42.9
Financial liabilities measured at fair value through profit or loss		-0.2			-0.2

Capital Risk Management

The purpose of capital risk management is the active control of the capital structure of the entire NOVOMATIC Group as well as the individual Group companies. It ensures the maintenance of an appropriate equity ratio in order to reduce debt costs and the safeguarding of sustained profitability so that all Group companies and the entire NOVOMATIC Group are able to operate under the going concern principle.

The development of the capital structure is supervised by means of the equity ratio and the ratio of net indebtedness to EBITDA. These ratios are regularly quantified at the company and Group level, and reported on a biannual basis at least to the Executive Board, which uses those ratios, in addition to other key figures, to guide further corporate development.

The equity ratio is calculated as the ratio of equity to balance sheet total. Equity consists of the issued capital, capital reserves, retained earnings, as well as the revaluation reserve plus currency translation adjustments and non-controlling interests.

Net debt is calculated as the sum of current and non-current financial liabilities, as well as lease liabilities, less cash and cash equivalents, precious metals, and exchange-traded securities. The debt ratio is calculated accordingly as the ratio of net debt to earnings before interest, taxes, depreciation and amortization (EBITDA).

The equity ratio and the ratio of net indebtedness to EBITDA as per December 31, 2022, and as per December 31, 2021, are calculated as follows:

	2022	2021
Equity ratio (equity/balance sheet total)	30.9 %	29.7 %
Net debt to EBITDA (net debt/EBITDA)	1.8	2.4

Due to its contractually agreed financial covenants, the NOVOMATIC Group is required in its major financing agreements to maintain an equity ratio of at least 20.0 percent and net debt in relation to the EBITDA of not more than 4.25x. The financing agreements provide for certain adjustments to the above standard calculation when determining net debt at EBITDA in some instances. Taking into account this adjusted calculation, the NOVOMATIC Group has complied with the contractually agreed financial covenants as of December 31, 2022.

In October 2015, NOVOMATIC AG received a rating for the first time from the ratings agency Standard & Poor's (S&P) and consistently held an investment grade rating until June 2019. On June 29, 2022 (last rating change), S&P adjusted NOVOMATIC AG's rating from BB with negative outlook to BB with positive outlook. The main reason given by S&P for the rating change was the improvement in the financial key figures (higher profitability as well as lower indebtedness).

Financial Risk Management

The NOVOMATIC Group controls, monitors and limits the financial risks associated with the business segments in which it is active. Control of financial risks is supported by a treasury management system that is established in the industrial and bank sector. The financial risks relevant to the Group are monitored on a regular basis and, if necessary, collateralized via suitable measures and instruments (e.g. derivative financial instruments such as interest rate swaps and forward currency contracts) to reduce the risk resulting from the underlying transaction.

The identification, analysis and assessment of financial risks as well as the analysis and selection of potential hedging instruments to be used are tasks that are generally performed by the Group Treasury. The Executive Board has the final say on which (if any) derivative financial instruments are selected and used. Any use of derivative financial instruments at the Group company level is coordinated in advance with Group Treasury in accordance with the Group policy and must be approved in advance by the Executive Board.

Liquidity Risk

Liquidity or financing risk is the risk associated with remaining solvent at any given moment and/or having the ability to obtain the necessary funds from investors at arm's length so as to fulfill any due obligations on time and to provide intercompany financing and guarantees for internal Group purposes. Furthermore, the need for cash in the gaming industry is high, especially in terms of cash in the company's own gaming arcades. Therefore, part of the indicated cash comprises base filling of the slot machines and cash reserves in the gaming arcades.

A short-term and a long-term continuous liquidity plan is compiled based on the results of the Group's strategy and planning processes in order to provide an up-to-date impression of the expected development of liquidity at the Group level. Medium-term and long-term liquidity and financing needs of the NOVOMATIC Group are determined based on projected future cash flows.

Thanks to the conservative financing and debt policy, as well as the conservative investment policy at the NOVOMATIC Group is the Groupwide liquidity risk limited. Even so, the NOVOMATIC Group accords high priority to the topic of liquidity risk and its control. In order to guarantee the Group's solvency and financial flexibility at all times, the Group maintains a liquidity reserve in the form of revolving usable credit lines, short-term overdrafts, bank deposits payable on demand, and short-term investments.

In February 2022, NOVOMATIC AG made a buyback offer (buyback against cash payment) to the holders of the bond 2016–2023 (EUR 500 million, ISIN AT0000A1LHT0). The company has accepted all valid offers of the bonds for purchase. The result of the buyback offer led to the tendering of bonds with a total nominal amount of EUR 262.4 million. After the settlement, bonds with a nominal amount of EUR 237.6 million remain outstanding.

Short-time bilateral financing in the amount of EUR 100.0 million was repaid as agreed in March 2022.

In June 2022, fixed- and variable-interest promissory note bonds with a volume of EUR 140.0 million and a term of 3 and 5 years, respectively, were taken out. The investors come from Austria, Germany and Spain.

The syndicated revolving usable credit line of EUR 1.0 billion maturing on March 1, 2024 was refinanced early at the end of October 2022 with a reduced bank club. The term is again 5+1+1 years, but the total volume has been reduced to EUR 800.0 million. EUR 570.0 million of the credit line had been drawn down, i.e. EUR 230.0 million was freely available as of December 31, 2022. In addition, a bilateral overdraft facility of EUR 10.0 million had been utilized as of December 31, 2022.

Of the short-term bilateral financing of EUR 140.0 million raised in November 2021, EUR 40 million was repaid in May 2022 as agreed. The additional EUR 100 million was extended with a term of one year until November 2023.

The following table shows all payments for redemptions and interest from financial liabilities including derivative financial instruments that had been contractually fixed as of the consolidated balance sheet date. Derivative instruments are shown at their market value, whereas the other liabilities are shown in the amount of the non-discounted cash flows for the following financial years:

		Current year		Previous year
EUR m	2023	2024–2027	2022	2023–2026
Bonds	241.5	0.0	8.1	508.1
Bank loans	251.4	996.0	325.5	615.3
Lease liabilities	135.1	388.5	131.1	370.7
Trade payables	111.0	0.0	85.1	0.0
Loans	2.9	0.1	0.1	4.0
Derivatives	0.9	0.0	0.0	0.0
Purchase price obligations	15.3	36.8	11.3	1.2
Other payables	94.7	47.5	63.6	27.4

Counterparty Risk

Counterparty risk constitutes the risk of delay or default in payment by any contractual partners. In the NOVOMATIC Group's financing activities, credit relationships with banks and insurance companies that can boast appropriately high ratings (at least an investment grade rating from S&P, Moody's or Fitch) predominate.

To screen the default risk for financial investments (i.e. bank balances, money market investments, capital market investments, securities) and for derivative financial instruments (i.e. positive market value of derivatives), the NOVOMATIC Group works to ensure that funds are evenly distributed and any non-diversification risks avoided.

Apart from financing, the NOVOMATIC Group is also exposed to counterparty credit risk in the area of sales, since customers might not fulfill their payment obligations in full or when they are due. The default risk is in some cases reduced even further via additionally demanded collateral such as e.g. received deposits or documentary letters of credit for exports. This applies in particular to new customers. Additionally, contractually secured reservations of title, advance payment in part or in full, direct debiting and requiring shorter payment terms, attempt to further minimize the risk to which the NOVOMATIC Group is exposed. Thanks to the high number of external customers, there is currently no material concentration of default risk.

The maximum risk in cases of default on receivables from customers to third parties and loans to business partners is limited to their carrying amount. For other financial assets (cash and cash equivalents, investments, other financial instruments with the exception of derivatives), the maximum credit risk in the event of counterparty default is likewise the carrying amount of these financial instruments. For derivative financial instruments, the maximum credit risk in cases of default is equivalent to the positive fair value of the derivative as of the valuation date.

Market Risk

a) Interest Rate Risk

In the context of its financing and investment activities, the NOVOMATIC Group is exposed to risk related to changes in interest rates. Interest rate fluctuations can have a positive or negative effect on the value of financial instruments (present value risk) as well as on the resulting cash flows (cash flow risk). For risk reasons, attention is paid to a balanced fixed interest rate balance sheet or a balanced mix of variable and fixed interest rates with short and long-term interest rates in order to avoid non-diversification risks.

In order to limit interest rate risks, current interest rate developments are monitored on an ongoing basis and, if necessary, interest rate risks are hedged with suitable measures, including derivative instruments such as interest rate swaps, interest rate options, etc.

In the past, attention was paid primarily to the risk and hedging of rising lending rates by means of fixed-rate financial liabilities. As a result of the financial liabilities repaid or newly concluded in the reporting year, the share of fixed-interest financial liabilities decreased further to around 25.8 percent as of December 31, 2022 (around 57 percent as of December 31, 2021). The year under review was dominated by the turnaround in interest rates due to the historically high development of inflation. The Bank of England initiated the interest rate turnaround in December 2021, followed by the U.S. Federal Reserve Bank in March 2022, and both set the pace for rate hikes internationally. The European Central Bank in the EURO area was much more hesitant in its approach, but in July 2022 it initiated the change from its previously lose monetary policy to a restrictive monetary policy in the EURO area by raising interest rates for the first time since 2011. The deposit facility, which has been negative at -0.5 percent since September 2019, has now increased from 0.0 percent to 2.0 percent as of December 31, 2022, ending the period of negative money market rates since July 2022.

Rising interest rates (primarily money market rates) had a timely impact on variable interest rate bearing financial liabilities (around 24 percent as of December 31, 2022; around 43 percent in the previous year) during the second half of 2022. However, the interest rate increases unfortunately only had a very limited impact on variable-rate financial assets (primarily overnight bank balances or short-term money market investments). Although the banks have stopped charging deposit custody fees ("negative interest") across the board, further interest rate increases for current account balances payable on demand have been at the reporting date sporadic. For this reason, there has been a divergence here between interest on variable financial liabilities (significant increase) and financial assets (limited increase). The "natural hedge" of variable interest-rate financial liabilities and financial assets that existed for the NOVOMATIC Group in previous years is now only available to a very limited extent.

The current interest rate landscape now requires even more work to manage interest rate risk, in particular to manage the liquidity reserve required from a risk perspective. Group Treasury attempts to manage the liquidity reserve available at short notice (financial assets and financial liabilities) in such a way that solvency can be guaranteed at all times thereby hedging the liquidity risk on the one hand and the interest rate risk for variable-rate financial assets in particular on the other.

The basis for the use of derivative hedging instruments is a Group-wide guideline defined by the Executive Board. Derivative financial instruments are only used to hedge against financial risks arising from an existing or highly probable future underlying transaction (e.g. a variable-rate loan) and are not taken out for speculative purposes or to generate a business contribution.

The following schedule shows the impact of potential interest rate changes (+/- 50 basis points) on earnings before taxes and on equity based on reasonable judgment. The interest rate sensitivity analysis includes the effects of variable-rate bank liabilities and bank deposits, as well as the derivatives contracts as per the reporting date.

EUR m Change (in basis points) +50 basis Change in earnings before taxes Change in equity

The average weighted interest rate for funds borrowed by the NOVOMATIC Group (across all currencies) was 1.944 percent p.a. in the 2022 fiscal year (2021: 1.543 percent p.a.). The weighted average interest rate for variable-rate financing was 2.080 percent p.a. in 2022 (2021: 1.253 percent p.a.) and the average 3M EURIBOR (market interest rate) was 0.348 percent p.a. in 2022 (2021: 0.549 percent p.a.). The average weighted interest rate for fixed-rate financing was 1.550 percent p.a. in 2022 (2020: 1.764 percent p.a.).

B) Foreign Exchange Risk

The risk resulting from fluctuations in the value of financial instruments, other balance sheet positions (e.g. receivables and liabilities), and/or cash flows denominated in foreign currencies due to exchange rate fluctuations, is called currency risk or exchange risk. This risk exists in particular where business transactions, such as the purchase of materials, merchandise or purchase price payments for company acquisitions, are in a currency other than the accounting currency (foreign currency) of a company and where prices for products and services depend on a currency other than the invoicing currency (indirect currency risk). For example, materials and merchandise are invoiced by suppliers in EUR or USD, although pricing is indirectly dependent on a third currency or another price (e.g. commodity price).

In order to limit foreign currency risks, the related foreign currency risk is calculated regularly on a rolling basis for business transactions made in foreign currencies or where the transaction price depends on foreign currencies. This involves determining a net position from holdings of the relevant foreign currency at the start of the planning period, planned incoming and outgoing payments in the relevant foreign currency, and existing derivative hedging instruments for the relevant foreign currency in the planning period. A relevant foreign currency risk that exceeds the thresholds defined by the Board of directors is hedged by means of appropriate hedging transactions in order to reduce the risk from exchange rate fluctuations in future reporting periods. An initial hedge for currency risk is provided through foreign currency items that are naturally self-contained (natural hedge), for instance, the payments received from deliveries and services in USD are balanced by payments made for deliveries and services in USD. The remaining net foreign currency exposure that exceeds the defined threshold is generally hedged using symmetrical hedging instruments (e.g. forward currency contracts). Asymmetrical hedging instruments (e.g. currency options) would only be used in exceptional cases or if required by the underlying transaction.

In the 2022 reporting period, USD forward foreign exchange contracts with a net value of USD 29.90 million were due for the operating business (USD 17.5 million in the 2021 reporting period). For the periods subsequent to the reporting date, USD forward exchange contracts amounting to USD 16.7 million (USD 2.3 million as of December 31, 2021) exist as of the balance sheet date. During the 2022 reporting period, new forward contracts were formed in the amount of USD 44.4 million (USD 7.8 million in the 2021 reporting period). After the balance sheet date December 31, 2022, further USD forward currency contracts in the amount of USD 14.0 million were taken out in February 2023.

The relevant foreign currencies in the NOVOMATIC Group as at the reporting date include the USD, GBP and AUD. Exchange rate fluctuations of these three foreign currencies have a potential material effect on the income statement and equity.

	2022		2021
is points	-50 basis points	+50 basis points	-50 basis points
-2.3	2.3	-0.8	-1.2
-1.7	1.7	-0.6	-0.9

Within the framework of the analysis to measure the sensitivity towards exchange rate movements, the impacts of a change in the exchange rate of +/- 10 percent on foreign currency ("FX") bank balances (i.e. USD, GBP and AUD), loans received or given in FX as at the reporting date and on market values of the contracted FX derivatives are simulated. Securities held in USD, AUD and GBP as well as in other foreign currencies were not considered in this analysis.

The following schedule, which is based on reasonable judgment, shows the effects of possible EUR/USD exchange rate movements by +/- 10 percent on earnings before taxes and on equity:

EUR m		2022		2021
Exchange rate fluctuations, foreign currency to EUR	Appreciation USD by 10 %	Depreciation USD by 10 %	Appreciation USD by 10 %	Depreciation USD by 10 %
Change in earnings before taxes	2.4	-2.0	1.2	-1.0
Change in equity	1.8	-1.5	0.9	-0.8

The following schedule, which is based on reasonable judgment, shows the effects of possible EUR/GBP exchange rate movements by +/- 10 percent on earnings before taxes and on equity:

Mio. EUR		2022		2021
Exchange rate fluctuations, foreign currency to EUR	Appreciation GBP by 10 %	Depreciation GBP by 10 %	Appreciation GBP by 10 %	Depreciation GBP by 10 %
Change in earnings before taxes	3.8	-3.1	4.3	-3.5
Change in equity	2.9	-2.3	3.2	-2.6

The following schedule, which is based on reasonable judgment, shows the effects of possible EUR/AUD exchange rate movements by +/- 10 percent on earnings before taxes and on equity:

EUR m		2022		2021
Exchange rate fluctuations, foreign currency to EUR	Appreciation AUD by 10 %	Depreciation AUD by 10 %	Appreciation AUD by 10 %	Depreciation AUD by 10 %
Change in earnings before taxes	2.6	-2.1	2.1	-1.7
Change in equity	2.0	-1.6	1.6	-1.3

In the reporting period, average financial liabilities in the NOVOMATIC Group were mainly denominated in EUR (around 99.8 percent; 2021 around 98.0 percent) as well as in part in another currency such as USD (around 0.2 percent; 2021 around 2.0 percent). Group companies with an accounting currency other than their financing currency were hence exposed to foreign exchange risk in terms of the financing currency (mainly EUR).

c) Capital Investments

Risks in capital investments essentially cover market price and valuation risks. The capital investments held by the NOVOMATIC Group are comprised mainly of precious metals as well as exchange-traded shares and were hence exposed to price fluctuations during the fiscal year.

(12) Notes on Leases and Contingent Liabilities

NOVOMATIC Group as Lessee

The Group has evaluated and accounted for existing leases (primarily from rented gaming facilities) in accordance with IFRS 16. The right-of-use assets and lease liabilities were reported separately in the balance sheet. The maturity analysis of the recognized non-current lease liabilities of EUR 555.5 million (previous year: EUR 504.1 million) and current lease liabilities of EUR 109.8 million (previous year: EUR 109.0 million) is as follows:

	Non-discounte	Non-discounted lease payments	
EUR m	12/31/2022	12/31/2021	
within one year	138.6	131.7	
between two and five years	393.8	367.3	
between six and ten years	229.5	179.6	
after 10 years	57.0	39.9	
Total	819.0	718.5	
Loss financial expenses not yet realized	-153.7	-105.3	
Less financial expenses not yet realized Present value of lease payments to be made	665.3	-105.3 613.1	

The reported rental expenses for real estate, gaming devices, and other assets for the 2022 fiscal year include expenses of EUR 12.2 million (previous year: EUR 5.5 million) from short-term leases, EUR 2.0 million (previous year: EUR 1.6 million) from leases of low-value assets, and EUR 2.2 million (previous year: EUR 1.1 million) from variable lease payments not included in the measurement of the lease liability.

Total cash outflows from leases (repayment and interest portion) amount to EUR -154.7 million (previous year: EUR -146.7 million).

NOVOMATIC Group as Lessor

The Group has concluded finance lease agreements with customers for gaming machines. The term of the concluded finance lease agreements is between 1 and 5 years. When the agreement is concluded, the revenue is recorded under the item "Sales revenue". Outstanding lease payments are shown in the balance sheet as receivables, with the maturity analysis being as follows

	Non-discour	nted lease payments
EUR m	12/31/2022	12/31/2021
within one year	24.2	8.3
within the second year	16.5	7.9
within the third year	3.2	3.4
within the fourth year	2.2	2.0
within the fifth year	1.3	1.4
after five years	0.8	1.4
Total	48.2	24.4
Less financial income not yet realized	-15.5	-2.4
Present value of lease payments to be received	32.7	22.0

The Group also concluded operating lease contracts for the rental of gaming machines with mainly non-cancellable terms of between 12 and 24 months. The gaming machines continue to be shown under property, plant and equipment as plant and machinery. The rent payments during the reporting period are shown as sales revenue under income from rent and management services.

The claims for future lease payments from these operating leases are as follows:

	Non-discounted lease payments	
EUR m	12/31/2022	12/31/2021
within one year	180.4	174.1
within the second year	89.3	43.4
within the third year	1.5	4.3
within the fourth year	0.3	0.4
within the fifth year	0.2	0.3
after five years	0.5	0.9

Contingent Liabilities

Contingent liabilities from guarantees amount to EUR 17.8 million (previous year: EUR 18.7 million) and were mainly given to the Italian regulatory authority ADM.

(13) Other Information

Group Audit Expenses

The expenses for services provided by the Group auditor (includi Company Code) are as follows:

EUR m	2022	2021
Group audit and audit of financial statements	2.2	1.9
Audit-related services	0.1	0.1
Tax advisory services	0.8	0.6
Other consultancy	0.1	0.1

Expenses for services provided by Deloitte Audit Wirtschaftsprüfungs GmbH in 2022 amounted to EUR 0.7 million for the Group audit and audit of financial statements and EUR 0.1 million for other advisory services.

Related Party Transactions

The parent company of NOVOMATIC AG is Novo Invest GmbH in Gumpoldskirchen. This consolidated financial statement of the NOVOMATIC AG is therefore included in the consolidated financial statements of Novo Invest GmbH being the ultimate parent company and is filed at the Regional Court of Wiener Neustadt under FN 381832v.

The related parties furthermore include the members of the bodies (Executive Board and Supervisory Board), non-consolidated affiliated subsidiaries, associated companies, as well as companies under the control of bodies or the shareholders of NOVOMATIC AG.

The following table summarizes the scope of business relationships with related parties for the individual financial years:

		Other		Management
EUR m	12/31/2022	12/31/2021	12/31/2022	12/31/2021
Receivables	6.1	10.8	0.0	0.0
Liabilities	2.8	6.1	0.0	0.1
Revenues	24.6	20.8	0.0	0.0
Material cost	45.9	30.0	0.0	0.0
Consulting services	0.0	0.0	0.2	0.3
Research and development	11.3	11.4	0.0	0.0
Other expenses	4.4	3.9	0.0	0.0
Interest income	0.1	0.1	0.0	0.0

The item "Management" comprises the Supervisory Board and the Executive Board of NOVOMATIC AG. The management's remuneration is disclosed in note (5) "Company Bodies of NOVOMATIC AG".

The information provided for "Other" essentially relates to companies that are controlled by the shareholders of NOVOMATIC AG. The transactions result from the delivery of goods and services, rental fees, and research and development services. Accounts receivable are unsecured and settled in cash. Guarantees were neither given nor received.

The expenses for services provided by the Group auditor (including the network in accordance with Sec. 271b of the Austrian

Fully Consolidated Subsidiaries

IC-Code	Company, domicile	Superordinate company	Group share	Direct share
ABZOGR	Abzorba Games I.K.E., Greece	GTA	100.00%	100.00%
ACEAT	ADMIRAL Casinos & Entertainment AG, Austria*	NAG	100.00%	100.00%
ADB2ES	ADMIRALBET SPAIN II S.L., Spain	ADBEES	100.00%	100.00%
ADBEES	ADMIRALBET SPAIN S.A., Spain	NSBSAT	100.00%	100.00%
ADGACS	Adria Gaming d.o.o. Beograd, Serbia	ADMICS	100.00%	100.00%
ADLERO	Admiral Leisure SRL, Romania*	NOVORO	100.00%	100.00%
ADMICS	Admira d.o.o., Serbia*	NOVOCS	100.00%	100.00%
ADMILV	Admiralu Klubs SIA, Latvia*	NAG	60.00%	60.00%
ADMIRO	ADMIRAL ONLINE S.R.L, Romania	NOVORO	100.00%	100.00%
ADOSES	Admiral Operations Spain S.L., Spain*	NOGES	100.00%	100.00%
ADOSES	Admiral Gaming Madrid S.L., Spain	SAMAES / ADOSES	45.00% / 40.00%	60.00% / 40.00%
ADRIT	NOVOMATIC Italia S.p.A., Italy*	NAG	100.00%	100.00%
ADSLES	Admiral Slots S.A., Spain*	NOGES	100.00%	100.00%
AGIAR	NOVOMATIC Argentina S.R.L., Argentina	NAG /NMIIAT	97.23% / 2.77%	97.23% / 2.77%
AGIHU	NOVOMATIC Hungária Kft., Hungary*	NAG	100.00%	100.00%
AGIMX	Greentube Mexico S. de R.L. de C.V. , Mexiko	GTUSUS / GTA	80.00% / 20.00%	80.00% / 20.00%
AGISA	NOVOMATIC Africa (Pty) Ltd., South Africa*	NAG	100.00%	100.00%
AGTAU	Ainsworth Game Technology Ltd., Australia*	NAG	52.90%	52.90%
AINSFR	Novomatic Services FRA SAS, France	NAG	100.00%	100.00%
AIRO	Airoline GmbH, Austria	NAG	100.00%	100.00%
ALFLV	Alfor SIA, Latvia*	NAG	60.00%	60.00%
ALLIT	Allstar S.r.l., Italy*	ADRIT	100.00%	100.00%
	Albanisch Österreichische Lotterien Holding		100.00 /0	100.0070
ALLOAT	Gesellschaft m.b.H., Austria	NAG	100.00%	100.00%
ALORES	Aloragaming S.L., Spain	BAGAES	100.00%	100.00%
ALPDE	Admiral Play GmbH, Germany*	NSMLDE	100.00%	100.00%
ALPSIT	Alp S.r.l., Italy*	ADRIT	70.00%	70.00%
AMONBA	AMONIQ d.o.o. Zenica, Bosnia and Herzegovina*	HTLBA	100.00%	100.00%
AMUSPL	Amusys Production Sp.z o.o., Poland	ATSIPL	100.00%	100.00%
ANGEIT	Angelastri Video Giochi S.r.l., Italy	ALLIT	60.00%	60.00%
ARGAR	Octavian de Argentina S.A., Argentina	NAG /NMIIAT	90.00% / 10.00%	90.00% / 10.00%
ASCGUK	Luxury Leisure Holdings Ltd., United Kingdom	ASTUK	100.00%	100.00%
ASTUK	NOVOMATIC UK Ltd., United Kingdom	NAG	100.00%	100.00%
ASW	Admiral Sportwetten GmbH, Austria*	NAG	100.00%	100.00%
ASWDE	NOVO INTERACTIVE GmbH, Germany*	NSMLDE	100.00%	100.00%
ATSIPL	NOVOMATIC Technologies Poland Sp. z o.o., Poland*	ATTPL / NAG	51.22% / 48.78%	51.22% / 48.78%
ATTPL	ATT PRO Sp. z o.o., Poland*	NAG	100.00%	100.00%
AUSPDE	Automaten Service Playtime GmbH, Germany*	EXTDE	100.00%	100.00%
AUSUES	Automáticos Surmatic S.L., Spain*	ADOSES	60.00%	60.00%
AWPDNL	Eurocoin Interactive B.V., Netherlands*	JVHPNL	100.00%	100.00%
AZARLT	Azarto Technika UAB, Lithuania*	NAG	80.00%	80.00%
BAGAES	Basque Gaming S.L., Spain*	ADOSES	100.00%	67.33%
BEAMT	Beatya Online Entertainment p.l.c, Malta*	GTA	100.00%	100.00%

IC-Code	Company, domicile	Superordinate company	Group share	Direct share
BEKUDE	BeKu Automaten & Gastronomie Service GmbH, Germany*	EXTDE	100.00%	100.00%
BEMARO	Bet Master SRL, Romania	NOVORO	100.00%	100.00%
BIERNL	Biermann's Bingo B.V., Netherlands*	CAHONL	100.00%	100.00%
BLUECA	Bluebat Games Inc., Canada	GTCACA	100.00%	100.00%
BLUHMT	Bluebet Holding Ltd., Malta	ASWDE	100.00%	100.00%
BLUOMT	Blubet Operations Ltd., Malta	BLUHMT	100.00%	100.00%
BPAFDE	BPA Freizeit- & Unterhaltungsbetriebe GmbH, Germany*	EXTDE	100.00%	100.00%
BRONDE	ADMIRAL Gastronomieaufstellung GmbH, Germany*	ALPDE	100.00%	100.00%
CAAPNL	Casino Admiral Appelscha B.V., Netherlands*	CAHONL	100.00%	100.00%
CAH3NL	Casino Admiral Holland III B.V., Netherlands*	CAHONL	100.00%	100.00%
CAHONL	Casino Admiral Holland B.V., Netherlands*	JVHPNL	100.00%	100.00%
CAMADE	Casino Macau GmbH, Germany*	WGVEDE	100.00%	100.00%
CANONL	Casino Admiral Noordwijk B.V., Netherlands*	CAHONL	100.00%	100.00%
CARODE	Casino Royal GmbH, Germany*	NAG	100.00%	100.00%
CAS1DE	Casino Deluxe Beteiligungsgesellschaft mbH I, Germany*	BPAFDE	100.00%	100.00%
CAS3DE	Casino Deluxe Beteiligungsgesellschaft mbH III, Germany*	BPAFDE	100.00%	100.00%
CASINL	Casino Sevens Simpelveld B.V., Netherlands*	SUGANL	100.00%	100.00%
CASKDE	Casino Entertainment GmbH & Co. KG, Germany*	EXTDE	100.00%	100.00%
CASOIT	CAPECOD SOLUTIONS S.R.L, Italy*	GTA	100.00%	100.00%
CASTNL	Casino Admiral Staff B.V., Netherlands*	CAHONL	100.00%	100.00%
CAZENL	Casino Admiral Zeeland B.V., Netherlands*	JVHPNL	100.00%	100.00%
CENZES	Recreativos Cenzano S.A., Spain	ADSLES	100.00%	100.00%
CITYDE	City Freizeitanlagen GmbH, Germany*	EXTDE	100.00%	100.00%
COMEBA	AK COMET d.o.o. Zivinice, Bosnia and Herzegovina*	HTLBA	100.00%	100.00%
COMEES	Comercial Txartel S.L., Spain*	BAGAES	80.00%	80.00%
COSPDE	Conrad Spielautomaten Gesellschaft mit beschränkter Haftung, Germany*	EXTDE	100.00%	100.00%
CROMX	Crown Gaming Mexico S.A. de C.V., Mexico	NAG /NMIIAT	99.99% / 0.01%	99.99% / 0.01%
CROPE	Crown Gaming S.A.C, Peru	NOVOPE	100.00%	100.00%
CUBECS	Cube Star d.o.o. Beograd, Serbia	NOVOCS	100.00%	100.00%
DOMIDE	Domino-Automaten-Betriebs-GmbH, Germany*	EXTDE	100.00%	100.00%
EAGAL	Eagle Investment Sh.a., Albania	NAG	100.00%	100.00%
ELSYIT	Electro System S.r.l., Italy	ADRIT	100.00%	100.00%
ERGAES	Erreka Games S.L., Spain	BAGAES	100.00%	100.00%
ESTRPL	Estrada Polska Sp. z o.o., Poland*	NAG	100.00%	100.00%
EUCGNL	Eurocoin Gaming B.V., Netherlands*	JVHPNL	100.00%	100.00%
EXTDE	ADMIRAL ENTERTAINMENT GmbH, Germany*	NSMLDE	100.00%	100.00%
FISTNL	Five Stars Oosterhout B.V., Netherlands	CAHONL	100.00%	100.00%
FMASK	Greentube Slovakia s.r.o., Slovakia*	FST / GTA	0.38% / 99.62%	0.38% / 99.62%
FSAUNL	Five Stars Automaten B.V., Netherlands	FISTNL	100.00%	100.00%
FST	Funstage GmbH, Austria*	GTA	100.00%	100.00%
GALUK	Greentube Alderney Ltd., United Kingdom*	GTMT	100.00%	100.00%
GEAUDE	Gelsenautomaten Verwaltungsgesellschaft mbH, Germany*	CARODE	100.00%	100.00%

IC-Code	Company, domicile	Superordinate company	Group share	Direct sha
GIGAES	GiGames S.L., Spain*	NOGES	100.00%	100.00
GMAIT	Admiral Gaming Network S.r.l., Italy*	ADRIT	100.00%	100.00
GRCACS	Grand Casino d.o.o., Serbia	CUBECS	90.00%	90.00
GSM	Giochi San Marino S.p.A., San Marino	NAG	93.00%	93.00
GTA	Greentube GmbH, Austria*	NAG	100.00%	100.00
GTCACA	Greentube Canada Interactive Entertainment Corp., Canada	GTA	100.00%	100.00
GTGIGI	Greentube (Gibraltar) Ltd., Gibraltar	GTA	100.00%	100.00
GTLLU	Greentube Luxembourg S.à.r.l., Luxemburg	GTA	100.00%	100.00
GTMT	Greentube Malta Ltd., Malta*	GTA	100.00%	100.00
GTNLNL	Greentube Netherlands B.V., Netherlands*	GTA	100.00%	100.00
GTUKUK	Greentube UK Ltd., United Kingdom*	GTA	100.00%	100.00
GTUSUS	Greentube USA LLC, USA	GTA	100.00%	100.00
HBGCIT	HBG Connex S.p.A., Italy	HBGGIT	100.00%	100.00
HBGEIT	HBG Entertainment S.r.l., Italy	HBGCIT	100.00%	100.00
HBGGIT	HBG Gaming S.r.l., Italy	YHANIT	100.00%	100.00
HBGOIT	HBG Online Gaming S.r.l., Italy	HBGCIT	100.00%	100.00
HFLEUK	High Force Leisure Limited, United Kingdom	LUXLUK	100.00%	100.00
	High Force Leisure (Midlands) Limited, United			
HFLMUK	Kingdom HGV Automatenaufstell- und Spielhallen GmbH,	LUXLUK	100.00%	100.00
HGVADE	Germany*	CARODE	100.00%	100.00
HISPES	Recreativos Hispajuegos S.L., Spain*	ADOSES / SAMAES	24.00% / 27.07%	24.00% / 36.09
HOCAPE	Hotel Carrera S.A.C., Peru	INKEPE	100.00%	100.00
HPABDE	HP Automatenbetriebs GmbH, Germany*	EXTDE	100.00%	100.00
HTBLBA	RSA Gaming d.o.o., Bosnia and Herzegovina*	NOVOBA	100.00%	100.00
HTLBA	HTL d.o.o. Sarajevo, Bosnia and Herzegovina*	NAG	100.00%	100.00
HTLMK	HTL Makedonija DOOEL, North Macedonia*	NAG	100.00%	100.00
HTLUA	HTL Ukraine TOV, Ukraine	NAG	100.00%	100.00
НТМ	HTM Hotel und Tourismus Management GmbH, Austria*	NAG	100.00%	100.00
IDEADE	Ideal Entertainment GmbH, Germany*	NWCKDE	100.00%	100.00
IGROUA	IgroTech-Import TOV, Ukraine	AZARLT	80.00%	100.00
IKGDE	Novo Immobilien GmbH, Germany*	NAG	100.00%	100.00
INKEPE	Inversiones Kerala S.A.C., Peru	CROPE	100.00%	100.00
INTRO	Intertop Leisure SRL, Romania*	NOVORO	100.00%	100.00
ISPAIT	Admiral Pay Istituto di Pagamento S.r.l., Italy*	ADRIT	100.00%	100.00
IVGDE	Novo Immobilien Verwaltungsgesellschaft mbH, Germany*	IKGDE	100.00%	100.00
JANOES	Juegos Automaticos Nacidos para el Ocio S.L., Spain*	SAMAES	60.00%	80.00
JOEXES	Admiral Extremadura S.L., Spain	ADOSES	100.00%	100.00
JVHENL	NOVOMATIC Exploitatie NL II B.V., Netherlands*	JVHPNL	100.00%	100.00
JVHMNL	NOVOMATIC Development NL B.V., Netherlands*	JVHPNL	100.00%	100.00
JVHPNL	NOVOMATIC Services NL B.V., Netherlands*	NOVONL	100.00%	100.00
KOENDE	Königstrasse Spielstätten und Automaten UG (haftungsbeschränkt), Germany*	EXTDE	100.00%	100.00
KSBKDE	Kurhessische Spielbank Kassel/Bad Wildungen GmbH & Co. KG, Germany*	SBNKDE	100.00%	100.00
	. ,			

IC-Code	Company, domicile	Superordinate company	Group share	Direct sha
LEWOUK	Leisure Worldwide Ltd., United Kingdom	LUXLUK	100.00%	100.00
LOONNL	NOVOMATIC Exploitatie NL III B.V., Netherlands*	JVHPNL	100.00%	100.00
LORZNL	Recreatieprojecten Zeeland B.V., Netherlands*	CAZENL	100.00%	100.00
LOTAAL	Lotaria Kombetare Sh.p.k., Albania	ALLOAT	100.00%	100.00
LUNAES	Automáticos Luna S.L., Spain	ADSLES	100.00%	100.00
LUXLUK	Luxury Leisure Ultd., United Kingdom*	ASCGUK	100.00%	100.00
LWAUDE	ADMIRAL Spielhalle Wolfsburg GmbH, Germany*	EXTDE	100.00%	100.00
MAGMK	MA Gaming DOOEL, North Macedonia*	HTLMK	100.00%	100.00
МАКОМК	Makoten DOOEL, North Macedonia*	NAG	100.00%	100.00
MASTMK	Masterbet DOOEL, North Macedonia*	HTLMK	100.00%	100.00
MIBECS	Millennium Bet d.o.o., Serbia*	NOVOCS	100.00%	100.00
MILLIT	Admiral Sport S.r.l., Italy*	GTMT	100.00%	100.00
MOISDE	Moislinger Spielstätten und Automaten UG (haftungsbeschränkt), Germany*	EXTDE	100.00%	100.00
MUEHDE	Mühlenstraße Spielstätten und Automaten UG (haftungsbeschränkt), Germany*	EXTDE	100.00%	100.00
NAG	NOVOMATIC AG, Austria*	NIG	89.96%	89.9
NAHUS	NOVOMATIC Americas Holdings Inc., USA	NAG	100.00%	100.00
NAINUS	NOVOMATIC Americas Investments Inc., USA	NAHUS	100.00%	100.00
NASUS	NOVOMATIC Americas Sales LLC, USA*	NAHUS / NAINUS	99.00% / 1.00%	99.00% / 1.00
NDSKDE	NOVO Data Solutions GmbH & Co. KG, Germany	NSMLDE	75.00%	75.00
NEE	Novoloto OÜ, Estonia*	ADMILV	60.00%	100.00
NEULDE	Neulin GmbH, Germany*	HGVADE	100.00%	100.00
NGEXNL	NOVOMATIC Exploitatie NL I B.V., Netherlands*	JVHPNL	100.00%	100.0
NGMTAT	Novo Gaming M Technologies GmbH, Austria*	NAG	100.00%	100.00
NHCCL	Novomatic Holdings Chile Ltda., Chile	NICCL	100.00%	100.00
NICCL	Novomatic Investments Chile S.A., Chile	NAG	100.00%	100.00
NLAHES	Novomatic LatAm Holding S.L., Spain	NAG	100.00%	100.00
NMIIAT	NMI Invest GmbH, Austria	NAG	100.00%	100.00
NMN	NMN Immo GmbH, Austria	NAG	100.00%	100.00
	Novogames (U) Ltd., United Kingdom	NAG /NMIIAT	99% / 1%	99% /
NOGES	NOVOMATIC Gaming Spain S.A., Spain*	NAG	100.00%	100.00
NOSSES	NOVOMATIC Services Spain S.L.U., Spain*	NOGES	100.00%	100.00
NOVGUK	Novomatic Gaming UK Ltd., United Kingdom*	ASTUK	100.00%	100.00
NOVOBA	NOVO RS d.o.o., Bosnia and Herzegovina*	NAG	100.00%	100.00
	Novo Investment Bulgaria EOOD, Bulgaria*	NAG	100.00%	100.00
NOVOCL	Novochile Ltda., Chile	NAG /NMIIAT	99.00% / 1.00%	99.00% / 1.00
NOVOCS	Novo Investment d.o.o., Serbia*	NAG	100.00%	100.00
NOVOEC	NOVOMATICECUADOR S.A.S., Ecuador	NLAHES	100.00%	100.00
NOVOLT	Novogaming Vilnius UAB, Lithuania*	NAG	80.00%	80.00
	NOVO INVESTMENT MLD S.R.L., Moldavia	NGMTAT	100.00%	100.00
NOVONL	NOVOMATIC Netherlands B.V., Netherlands	NAG	100.00%	100.00
NOVOPE	NOVOMATIC Perú S.A.C., Peru	NAG /NMIIAT	99.99% / 0.01%	99.99% / 0.0
	NOVOMATIC AMERICAS PUERTO RICO LLC,			22.33 / 0.0
NOVOPR	Puerto Rico	NASUS	100.00%	100.00
NOVORO	Novo Investment RO SRL, Romania*	NAG	100.00%	100.00
NSBSAT	NOVOMATIC Sports Betting Solutions GmbH, Austria	NAG	100.00%	100.00

IC-Code	Company, domicile	Superordinate company	Group share	Direct sha
NSMLDE	LÖWEN ENTERTAINMENT GmbH, Germany*	NAG	100.00%	100.00
NTSCS	GREENTUBE TECHNOLOGIES RS d.o.o. Beograd, Serbia	GTA	100.00%	100.00
NVLTAT	Novo VLTech GmbH, Austria	NAG	100.00%	100.00
NVLTRO	Novo VLTech Solutions SRL, Romania*	NAG / NVLTAT	0.01% / 99.99%	0.01% / 99.99
NWCKDE	NWC NORD WEST CASINO GmbH, Germany*	EXTDE	100.00%	100.00
OLACO	NOVOMATIC Gaming Colombia S.A.S., Colombia	NAG	100.00%	100.00
PLAAT	Platogo Interactive Entertainment GmbH, Austria*	GTA	100.00%	100.00
PLANBY	Planeta IGR PUE, Belarus	AZARLT	80.00%	100.00
PLAYDE	Play-Point Spielhallen- und Automatenbetriebsgesellschaft m.b.H., Germany*	EXTDE	100.00%	100.00
RALLUK	RAL Ltd., United Kingdom*	TALAUK	100.00%	100.00
RECRES	Recreativos del Este S.L., Spain*	ADOSES	60.00%	60.00
REDDDE	Red Devil Spielothek GmbH, Germany*	EXTDE	100.00%	100.00
RIVUNL	Rio Vught B.V., Netherlands*	CAHONL	100.00%	100.00
SALLUK	S.A.L Leisure Ltd., United Kingdom	ASCGUK	100.00%	100.00
SAMAES	Salones Macao S.L., Spain*	ADOSES	75.00%	75.00
SBBKDE	Spielbank Berlin GmbH & Co. KG, Germany*	SBNKDE	60.00%	60.00
SBEKDE	Spielbank Berlin Entertainment GmbH & Co.KG, Germany	SBNKDE	60.00%	60.00
SBMKDE	Spielbanken MV GmbH & Co. KG, Germany	SBNKDE	100.00%	100.00
SBNKDE	NOVOMATIC Spielbanken Holding Deutschland GmbH & Co. KG, Germany	NAG	100.00%	100.00
SBPRU	Octavian SPb OOO, Russia	NAG	100.00%	100.00
SKICAT	Ski Challenge GmbH, Austria	GTA	100.00%	100.00
SLENDE	Spiellounge Entertainment GmbH, Germany*	EXTDE	100.00%	100.00
SPGEDE	Spieloase GeBo GmbH & Co. KG, Germany*	CARODE	100.00%	100.00
SPHEDE	Spieloase Herne GmbH, Germany*	CARODE	100.00%	100.00
SPREDE	Spieloase Relax Automatenaufstellungs- und Vertriebs – GmbH, Germany*	CARODE	100.00%	100.00
SPTRDE	Spieloase TRIO – Automatenaufstellungs- und Vertriebs-GmbH, Germany*	CARODE	100.00%	100.00
SUGANL	Super Game B.V., Netherlands*	CAHONL	100.00%	100.00
TALAUK	Talarius Ltd., United Kingdom	ASTUK	100.00%	100.00
TAXILT	Taxillus UAB, Lithuania*	AZARLT	80.00%	100.00
TOPANL	Speelautomatenexploitatie Topa BV, Netherlands*	CAHONL	100.00%	100.00
TURHDE	Turhan Spielsalon GmbH, Germany*	EXTDE	100.00%	100.00
UGIRU	United Gaming Industries OOO, Russia	NAG /NMIIAT	99.99% / 0.01%	99.99% / 0.01
UNIMES	Unimatic S.A., Spain	SAMAES	100.00%	100.00
VERAES	Verajuegos S.L., Spain*	ADOSES / SAMAES	24.00% / 27.04%	24.00% / 36.05
VGSBDE	VGS Betriebsgesellschaft mbH, Germany*	CARODE	100.00%	100.00
VIDDE	Casino Deluxe Beteiligungsgesellschaft mbH IV, Germany*	BPAFDE	100.00%	100.00
VILLBG	Villox Group EOOD, Bulgaria*	NOVOBG	100.00%	100.00
VSGALT	VSGA UAB, Lithuania*	AZARLT	80.00%	100.00
WGVEDE	WGV Entertainment GmbH, Germany*	CARODE	100.00%	100.00

IC-Code	Company, domicile			
ZBETCS	Zbet RS d.o.o. Beograd, Serbia*			
ZSCADE	ZS Casino Emsland GmbH , Germany*			
* Entities which are included in Non-Financial Report of the Group.				

Non-Consolidated Affiliated Companies

IC-Code	Company, domicile	Superordinate company	Group share	Direct share
ADGMUA	ADMIRAL GAMING UKR TOV, Ukraine	HTLUA	100.00 %	100.00 %
ADGSUA	ADMIRAL GASTRO UKR TOV, Ukraine	HTLUA	100.00 %	100.00 %
ADONUA	ADMIRAL ONLINE UKR TOV, Ukraine	HTLUA	100.00 %	100.00 %
AINSUK	Ainsworth (UK) Ltd., United Kingdom	ASTUK	100.00 %	100.00 %
AMUTNL	Culemborg Automaten B.V., Netherlands	CAHONL	100.00 %	100.00 %
BAGYHU	Admiral Hungaria Kft., Hungary	AGIHU	100.00 %	100.00 %
BDGABA	BD GAMING d.o.o., Bosnia and Herzegowina	HTBLBA	100.00 %	100.00 %
BETBMT	BetCave Betting Solutions Ltd., Malta	BETHMT	100.00 %	100.00 %
BETHMT	BetMen Holding Ltd., Malta	ASW	100.00 %	100.00 %
BETOMT	BetMen Operations Ltd, Malta	BETHMT	100.00 %	100.00 %
CAH5NL	Casino Admiral Holland V B.V., Netherlands	CAHONL	100.00 %	100.00 %
CAH6NL	Casino Admiral Holland VI B.V., Netherlands	CAHONL	100.00 %	100.00 %
CASVDE	Casino Entertainment Verwaltungs-GmbH, Germany	EXTDE	100.00 %	100.00 %
CPASPH	CP Asian Solutions Corp., Philippines	ASTUK	51.00 %	51.00 %
CRVBA	CRVENO-CRNO d.o.o. Mostar, Bosnia and Herzegowina	HTLBA	100.00 %	100.00 %
GIPDE	NOVOMATIC Spielbanken Holding Deutschland Verwaltungs GmbH, Germany	SBNKDE	100.00 %	100.00 %
INLOLB	Interlog SAL i. L., Lebanon	INTLB	95.00 %	100.00 %
INTLB	Interinvest Holding SAL i. L., Lebanon	NAG	95.00 %	95.00 %
KSBDE	Kurhessische Spielbank Kassel/Bad Wildungen Verwaltungs GmbH, Germany	KSBKDE	100.00 %	100.00 %
NDSVDE	NOVO Data Solutions Verwaltungs GmbH, Germany	NDSKDE	100.00 %	100.00 %
NEWTUK	Brian Newton Leisure Ltd., United Kingdom	LUXLUK	100.00 %	100.00 %
NOBEPL	NOVO Investment PL Sp. z o.o., Poland	ATTPL	100.00 %	100.00 %
APPSCS	AppSter Solutions d.o.o, Serbia	NOVOCS	51.00 %	51.00 %
MBTECS	MB Technology d.o.o, Serbia	NAG	100.00 %	100.00 %
ADONNL	Admiral Online NL B.V., Netherlands	ASW/JVHPNL	66.67/33.3 %	66.67/33.3 %
NBETPL	NOVOBET Sp.z o.o., Poland	ATSIPL	100.00 %	100.00 %
NOVOTZ	NOVOMATIC TANZANIA Ltd., Tansania	NAG	100.00 %	100.00 %
SBBVDE	Spielbank Berlin Verwaltungs GmbH, Germany	SBBKDE	60.00 %	100.00 %
SBEVDE	Spielbank Berlin Entertainment Verwaltungs-GmbH, Germany	SBEKDE	60.00 %	100.00 %
SBMVDE	Spielbanken MV Verwaltungs-GmbH, Germany	SBMKDE	100.00 %	100.00 %
TECHAT	Technoconsult, technisches Büro, Gesellschaft m.b.H., Austria	NAG	100.00 %	100.00 %

Superordinate company	Group share	Direct share
NOVOCS	70.00%	70.00%
EXTDE	100.00%	100.00%

Companies Consolidated Using the Equity Method

IC-Code	Company, domicile	Superordinate company	Group share	Direct share
PRAGA	Pratergarage Errichtungs- und Betriebsges. m.b.H., Austria	NAG	47.50 %	47.50 %
FLCAUS	Flamingo Catz Inc., USA	GTA	40.00 %	40.00 %
SMAKDE	Spielbank Mainz GmbH & Co. KG, Germany	SBNKDE	33.00 %	33.00 %
MERNDE	Mernov Vermögensverwaltungs- und Beteiligungs GmbH, Germany	GTA	50.00 %	50.00 %

(14) Subsequent Events after the Balance Sheet Date

In January 2023, 80 percent of the shares were acquired in Ineor d.o.o., a development company in Slovenia with a focus on gaming and betting software. Furthermore, 65.04 percent shares in the Maltese company S&S Capitals Ltd. and its subsidiaries (jointly the Alteatech Group) were acquired. Alteatech Group is iGaming Management System and platform provider in B2B. In March, an acquisition (Asset-Deal) was made in the slot arcade market in Great Britain. The agreed purchase price (including Asset-Deals) is around EUR 33.0 million for the above-mentioned company acquisition. The purchase price allocation in accordance with IFRS 3 had not yet been completed as at the reporting date.

Exemption from Disclosure for Group Companies

The following German companies are included in NOVOMATIC AG's Consolidated Financial Statement as per IFRS as fully consolidated companies and avail themselves of the possibility of exemption from a disclosure of their financial statements as of December 31, 2022, as granted under section 264 para. 3 and section 264 b of the German Commercial Code (HGB):

- LÖWEN ENTERTAINMENT GmbH, Bingen
- ADMIRAL ENTERTAINMENT GmbH, Pfullendorf
- ADMIRAL Gastronomieaufstellung GmbH, Pfullendorf
- ADMIRAL Play GmbH, Düsseldorf
- ADMIRAL Spielhalle Wolfsburg GmbH, Pfullendorf
- Automaten Service Playtime GmbH, Pfullendorf
- BeKu Automaten & Gastronomie Service GmbH, Pfullendorf
- BPA Freizeit- & Unterhaltungsbetriebe GmbH, Pfullendorf
- Casino Deluxe Beteiligungsgesellschaft mbH I, Pfullendorf
- Casino Deluxe Beteiligungsgesellschaft mbH III, Pfullendorf
- Casino Deluxe Beteiligungsgesellschaft mbH IV, Pfullendorf
- Casino Entertainment GmbH & Co. KG, Pfullendorf
- City Freizeitanlagen GmbH, Pfullendorf
- Conrad Spielautomaten Gesellschaft mit beschränkter Haftung, Pfullendorf
- Domino-Automaten-Betriebs-GmbH, Pfullendorf
- HP Automatenbetriebs GmbH, Pfullendorf
- Ideal Entertainment GmbH, Pfullendorf
- Königstrasse Spielstätten und Automaten UG (limited liability), Pfullendorf
- Moislinger Spielstätten und Automaten UG (limited liability), Pfullendorf
- Mühlenstrasse Spielstätten und Automaten UG (limited liability), Pfullendorf
- Novo Immobilien GmbH, Bingen
- Novo Immobilien Verwaltungsgesellschaft mbH, Bingen
- NOVO Data Solutions GmbH & Co. KG, Bingen
- NOVO INTERACTIVE GmbH, Rellingen
- NWC NORD WEST CASINO GmbH, Pfullendorf
- Play-Point Spielhallen- u. Automatenbetriebsgesellschaft m.b.H., Pfullendorf
- Red Devil Spielothek GmbH, Pfullendorf
- Spielinsel Vermietungs GmbH, Pfullendorf (merged with ADMIRAL ENTERTAINMENT GmbH on August 29, 2022)
- Spiellounge Entertainment GmbH, Pfullendorf
- Turhan Spielsalon GmbH, Pfullendorf
- ZS Casino Emsland GmbH, Pfullendorf

(15) Company Bodies of NOVOMATIC AG

The following members of the Executive Board of NOVOMATIC AG were appointed for the 2022 fiscal year and beyond:

Ryszard Presch (Executive Board Member) Johannes Gratzl (Executive Board Member)

In the 2022 fiscal year and during the time of preparation of this report, the Supervisory Board of NOVOMATIC AG consisted of the following members:

Dr. Bernd Oswald (Chairman) Martina Flitsch (Deputy Chairwoman) Dr. Haig Asenbauer (Deputy Chairman) Dr. Robert Hofians (member)

The current total remuneration of the members of the Executive Board of NOVOMATIC AG amounted to EUR 2.4 million (previous year: EUR 1.9 million). Payments of EUR 0.0 million (previous year: EUR 0.4 million) to former members of the Executive Board were recognized as an expense. Of the expenses for severance payments and pensions, EUR 0.0 million (previous year: EUR 0.5 million) were attributable to the Executive Board. No advances or contingencies were granted to members of the Executive Board in the 2022 fiscal year. The members of the Supervisory Board received EUR 0.4 million (previous year: EUR 0.4 million).

(16) Publication

The present Consolidated Financial Statement was released on March 27, 2023 by the Executive Board for examination by the Supervisory Board, for presentation at the general shareholders' meeting, and for subsequent publication.

Gumpoldskirchen, 27 March 2023

The Executive Board of NOVOMATIC AG





Ryszard Presch Executive Board

Johannes Gratzl Executive Board

Statement by the Executive Board

We confirm that to the best of our knowledge, the consolidated financial statement of NOVOMATIC AG as of December 31, 2022, gives a true and fair view of the net assets, financial position and results of operations of the Group as required by the International Financial Reporting Standards (IFRS) as adopted by the European Union (EU), and that the consolidated management report as of December 31, 2022, gives a true and fair view of the development and performance of the business and the position of the Group, together with a description of the principal risks and uncertainties which the Group faces.

We confirm that to the best of our knowledge, the annual financial statement of NOVOMATIC AG as of December 31, 2022, gives a true and fair view of the net assets, financial position and results of operations of the company as required by the Austrian Commercial Code (UGB), and that the management report as of December 31, 2022, gives a true and fair view of the development and performance of the business and the position of the company, together with a description of the principal risks and uncertainties which the company faces.

Gumpoldskirchen, March 27, 2023

The Executive Board of NOVOMATIC AG



Ryszard Presch Executive Board

Johannes Gratzl Executive Board

NOVOMATIC AG AUDITOR'S REPORT

Report on the Audit of the Consolidated Financial Statements

Opinion

We have audited the consolidated financial statements of NOVOMATIC AG, Gumpoldskirchen, and its subsidiaries (the Group), which comprise the Consolidated Balance Sheet as at December 31, 2022, and the Consolidated Income Statement for the 2022 Fiscal Year, the Consolidated Statement of Comprehensive Income for the 2022 Fiscal Year, the Consolidated Cash Flow Statement for the 2022 Fiscal Year and the Consolidated Statement of Changes in Equity for the 2022 Fiscal Year, and Notes to the Consolidated Financial Statements

In our opinion, the accompanying consolidated financial statements comply with legal requirements and give a true and fair view of the consolidated financial position of the Group as at December 31, 2022, and its consolidated financial performance and its consolidated cash flows for the year then ended in accordance with International Financial Reporting Standards (IFRS) as adopted by the EU and the additional requirements under section 245a UGB.

Basis for Opinion

We conducted our audit in accordance with Regulation (EU) No. 537/2014 and with the Austrian Generally Accepted Auditing Standards. Those standards require the application of the International Standards on Auditing (ISAs). Our responsibilities under those standards are further described in the Auditor's Responsibilities for the Audit of the Consolidated Financial Statements section of our report. We are independent of the Group in accordance with laws and regulations applicable in Austria, and we have fulfilled our other professional responsibilities in accordance with these requirements. We believe that the audit evidence we have obtained up to the date of our report is sufficient and appropriate to provide a basis for our opinion as of that date.

Key Audit Matters

Key audit matters are those matters that, in our professional judgement, were of most significance in our audit of the consolidated financial statements of the current period. These matters were addressed in the context of our audit of the consolidated financial statements as a whole, and in forming our opinion thereon, and we do not provide a separate opinion on these matters.

(1) Acquisition of HBG Group, Italy – purchase price allocation and subsequent measurement

Description and Issue

In November 2022, 80% of the shares in the Italian HBG Group, consisting of various legal entities, were acquired for EUR 96.4 million. HBG Group is one of the leading providers on the Italian market and operates both as a concessionaire for VLTs (Video Lottery Terminals) and AWPs (Amusement with Prizes) as well as in the areas of online gaming, sports betting and the operation of bingo locations.

As of acquisition date a purchase price allocation was performed and goodwill of EUR 68.3 million was recognized. Goodwill and the other non-current assets recognized as part of the purchase price allocation subsequently had to be tested for impairment. Further information is included in the notes to the consolidated financial statements in section "(6) Company Acquisitions" and section "(7.4) Impairments and Reversals of Impairments".

Numerous input factors and assumptions are incorporated into both the valuation models used to carry out the purchase price allocation and those used for impairment testing during subsequent measurement. Due to the complexity of the valuation models and the correlation of the results with the assessment of market developments by management, this is a key audit matter.

Our Response

We evaluated the purchase price allocation and subsequent measurement primarily in the following areas:

- Assessment of the methodology applied for computation of purchase price allocation and subsequent measurement; Accuracy of the data transfers and the arithmetical correctness of the evaluations;
- Plausibility check of the business plan, including the embedded assumptions, as well as of relevant market data from external and group-internal sources, used for valuation purposes;
- Plausibility check of the applied discount rate with ranges derived from market data.

Other Information

Management is responsible for the other information. The other information comprises all information in the consolidated nonfinancial report, which we obtained prior to the date of this auditor's report, as well as the in the annual report but does not include the financial statements and the consolidated financial statements, the management report and the consolidated management report and our auditor's report on the financial statements and the consolidated financial statements thereon. The annual report is expected to be made available to us after the date of the auditor's report.

Our opinion on the consolidated financial statements does not cover the other information and we will not express any form of assurance conclusion thereon. With respect to the information in the consolidated management report we refer to the section "Report on the Audit of the Consolidated Management Report".

In connection with our audit of the consolidated financial statements, our responsibility is to read the other information and, in doing so, consider whether the other information is materially inconsistent with the consolidated financial statements or our knowledge obtained in the audit, or otherwise appears to be materially misstated.

If, based on the work we have performed on the other information that we obtained prior to the date of this auditor's report, we conclude that there is a material misstatement of this other information, we are required to report that fact. We have nothing to report in this regard.

Responsibilities of Management and the Audit Committee for the Consolidated Financial **Statements**

Management is responsible for the preparation of the consolidated financial statements that give a true and fair view in accordance with International Financial Reporting Standards (IFRS) as adopted by the EU, the additional requirements under section 245a UGB, and for such internal control as management determines is necessary to enable the preparation of consolidated financial statements that are free from material misstatement, whether due to fraud or error.

In preparing the consolidated financial statements, management is responsible for assessing the Group's ability to continue as a going concern, disclosing, as applicable, matters related to going concern and using the going concern basis of accounting unless management either intends to liquidate the Group or to cease operations, or has no realistic alternative but to do so.

The audit committee is responsible for overseeing the Group's financial reporting process.

Auditor's Responsibilities for the Audit of the Consolidated Financial Statements

Our objectives are to obtain reasonable assurance about whether the consolidated financial statements as a whole are free from material misstatement, whether due to fraud or error, and to issue an auditor's report that includes our opinion. Reasonable assurance is a high level of assurance, but is not a guarantee that an audit conducted in accordance with the Regulation (EU) No 537/2014 and with Austrian Generally Accepted Auditing Standards, which require the application of the ISAs, will always detect a material misstatement when it exists. Misstatements can arise from fraud or error and are considered material if, individually or in the aggregate, they could reasonably be expected to influence the economic decisions of users taken on the basis of these consolidated financial statements.

As part of an audit in accordance with Regulation (EU) No 537/2014 and with Austrian Generally Accepted Auditing Standards, which require the application of the ISAs, we exercise professional judgement and maintain professional skepticism throughout the audit.

We also:

- Identify and assess the risks of material misstatement of the consolidated financial statements, whether due to fraud or error, design and perform audit procedures responsive to those risks, and obtain audit evidence that is sufficient and appropriate to provide a basis for our opinion. The risk of not detecting a material misstatement resulting from fraud is higher than for one resulting from error, as fraud may involve collusion, forgery, intentional omissions, misrepresentations, or the override of internal control
- Obtain an understanding of internal control relevant to the audit in order to design audit procedures that are appropriate in the circumstances, but not for the purpose of expressing an opinion on the effectiveness of the Group's internal control..
- · Evaluate the appropriateness of accounting policies used and the reasonableness of accounting estimates and related disclosures made by management.
- Conclude on the appropriateness of the directors' use of the going concern basis of accounting and based on the audit evidence obtained, whether a material uncertainty exists related to events or conditions that may cast significant doubt on the Group's ability to continue as a going concern. If we conclude that a material uncertainty exists, we are required to draw attention in our auditor's report to the related disclosures in the consolidated financial statements or, if such disclosures are inadequate, to modify our opinion. Our conclusions are based on the audit evidence obtained up to the date of our auditors' report. However, future events or conditions may cause the Group to cease to continue as a going concern.
- Evaluate the overall presentation, structure and content of the consolidated financial statements, including the disclosures, and whether the consolidated financial statements represent the underlying transactions and events in a manner that gives a true and fair view.
- We obtain sufficient appropriate audit evidence regarding the financial information of the entities or business activities within the Group to express an opinion on the consolidated financial statements. We are responsible for the direction, supervision and performance of the group audit. We remain solely responsible for our audit opinion.

significant audit findings, including any significant deficiencies in internal control that we identify during our audit.

We also provide the audit committee with a statement that we have complied with relevant ethical requirements regarding independence, and to communicate with them all relationships and other matters that may reasonably be thought to bear on our independence, and where applicable, related safeguards. From the matters communicated with the audit committee, we determine those matters that were of most significance in the audit of the consolidated financial statements of the current period and are therefore the key audit matters. We describe these matters in our auditor's report unless law or regulation precludes public disclosure about the matter or when, in extremely rare circumstances, we determine that a matter should not be communicated in our report because the adverse consequences of doing so would reasonably be expected to outweigh the public interest benefits of such communication.

Report on the Audit of the Consolidated Management Report

Pursuant to statutory provisions, the consolidated management report is to be audited as to whether it is consistent with the consolidated financial statements and whether it has been prepared in accordance with the applicable legal requirements.

Management is responsible for the preparation of the consolidated management report in accordance with the Austrian Commercial Code.

We conducted our audit in accordance with laws and regulations applicable with respect to the consolidated management report.

Opinion

In our opinion, the consolidated management report is prepared in accordance with the applicable legal requirements, includes appropriate disclosures according to section 243a UGB and is consistent with the consolidated financial statements.

Statement

In the light of the knowledge and understanding of the Group and its environment obtained in the course of our audit of the consolidated financial statements, we have not identified material misstatements in the consolidated management report.

Other Matters which we are required to address according to Article 10 of Regulation (EU) No 537/2014

We were appointed as auditors by the annual general meeting on March 29, 2022 and commissioned by the supervisory board on June 28, 2022 to audit the consolidated financial statements for the financial year ending December 31, 2022. We have been auditing the Group uninterrupted since the financial year ending December 31, 2004.

We confirm that our opinion expressed in the section "Report on the Audit of the Consolidated Financial Statements" is consistent with the additional report to the audit committee referred to in Article 11 of Regulation (EU) No 537/2014.

We declare that we did not provide any prohibited non-audit services referred to in Article 5(1) of Regulation (EU) No 537/2014 and that we remained independent of the Group in conducting the audit.

Vienna, March 27, 2023

Deloitte Audit Wirtschaftsprüfungs GmbH

Walter Müller Certified Public Accountant (Austria)

This report is a translation of the long-form audit report according to section 273 of the Austrian Commercial Code (UGB). The translation is presented for the convenience of the reader only. The German wording of the long-form audit report is solely valid and is the only legally binding version. Section 281(2) UGB applies.

REPORT BY THE SUPERVISORY BOARD OF

for the fiscal year 2022



The Supervisory Board held six meetings during the 2022 fiscal year in which the Executive Board reported on business policy, and the Supervisory Board discussed, in detail, business developments and the position of the company, including all material Group companies. In addition, the Supervisory Board auditing committee received reports from the Executive Board and the auditor in seven meetings. The Supervisory Board also received reports in three meetings, as part of its CR Committee, regarding the company's non-financial activities, as well addressing HR matters in four meetings of the HR and Nomination Committee.

The annual and consolidated financial statements as at December 31, 2022 and the Executive Board management report have been examined with the involvement of accounting by Deloitte Audit Wirtschaftsprüfungs GmbH, 235

who were appointed as auditor by the Annual General Meeting and who have issued an unqualified audit opinion. The examination of the annual and consolidated financial statements by the Supervisory Board did not give rise to any objections. The Supervisory Board agrees with the proposal of the Executive Board regarding the use of the net profits from 2022. The annual financial statements drawn up by the Executive Board were approved by the Supervisory Board and hence adopted in accordance with the Austrian Stock Corporation Act (AktG).

The legal representatives of the company have also issued a special consolidated non-financial report that was checked by the Supervisory Board. No complaints were noted. The auditor has issued a report on the voluntary audit of the disclosure of the information required in the non-financial report for 2022, which did not give rise to any objections. The information presented in the non-financial report has been prepared in accordance with the GRI Standards issued by the Global Sustainability Standards Board (GSSB), the requirements of sections 243b and 267a of the Austrian Commercial Code (Austrian Sustainability and Diversity Improvement Act, NaDiVeG), as well as Regulation (EU) 2020/852 (Taxonomy Regulation) and the supplementary Delegated Regulations (EU)2021/2178 and (EU) 2021/2139.

The Supervisory Board acknowledges and thanks the Executive Board and all employees of NOVOMATIC AG's companies for their work during the 2022 fiscal year.

Gumpoldskirchen, March 2023 The Supervisory Board

Dr. Bernd Oswald (Chairman)

DEDICATION

We are dynamic. We are NOVOMATIC.

NOVOMATIC INDIVIDUAL FINANCIAL STATEMENT

- 238 Management Report on the Individual Financial Statement
- 254 Balance Sheet
- 258 Income Statement
- 260 Notes on the Individual Financial Statement
- 282 Auditor's Report on the Individual Financial Statement



NOVOMATIC AG MANAGEMENT REPORT

for the 2022 Consolidated Financial Statement, NOVOMATIC AG, Gumpoldskirchen

(1) Purpose of the Business and Strategy

NOVOMATIC¹ is a globally operating, integrated gaming technology and entertainment group with over 40 years of experience as a producer of innovative high-tech gaming equipment. The Group develops, manufactures and sells gaming products, lottery technologies and networked system solutions for domestic and international gaming and betting markets. NOVOMATIC furthermore operates around 2,100 gaming facilities, which include casinos, slot arcades, sports betting outlets and bingo facilities.

In addition to the development of terrestrial gaming equipment, the NOVOMATIC AG Group's business activity also covers the development of game content for licensed online and offline suppliers as well as the operation of online gaming and sports betting platforms.

NOVOMATIC pursues a strategy of vertical integration within the gaming industry, meaning it acts as a manufacturer of state-ofthe-art gaming equipment as well as an operator of gaming facilities. In the years since its establishment, this has contributed significantly to the success of the Company. With this integrated approach, the Group is able to introduce newly developed products into the marketplace very quickly, gain insights into their potential success and subsequently influence the development of new technologies in a goal-oriented manner.

NOVOMATIC AG, as an individual company, assumes key functions in this context: It is first of all a holding company, which is reflected, for example, in the definition and monitoring of Group standards, but also in the centralization of financing and exchange rate issues. In addition, it plays a central role in the development of gaming equipment and content by its own development departments as well as by controlling the development centers distributed around the world, and holds the majority of the intellectual property rights of the NOVOMATIC AG Group. The Company is also responsible for purchasing supplies and services from third parties and related companies as well as for production using its own capacities, as well as with the involvement of other Group production companies. In addition, it is the owner of significant parts of the Group's property portfolio in Austria.

(2) Economic Conditions

Macroeconomic Development

Macroeconomic development in 2022 was strongly influenced by several factors. The conflict between Russia and Ukraine that broke out in February 2022 led to an energy crisis, particularly in Europe, which caused the cost of living to soar and hampered economic activity. Renewed COVID-19 outbreaks in the first half of 2022 in China, accompanied by strict lockdown regulations, some of which continued until December, also caused bottlenecks in global supply chains. Rising inflation rates worldwide represented a third far-reaching factor behind declining global economic growth in 2022. The second half of the year in particular saw a steady rise in headline inflation across all markets. While higher private consumption, rising investment and extensive fiscal policy measures ensured stronger-than-expected growth in the third quarter, the final months of 2022 again saw a downward trend in global economic output.

¹ In this management report, the terms "NOVOMATIC", "Group" and "NOVOMATIC AG Group" refer to the group of consolidated companies included in the consolidated financial statement for NOVOMATIC AG.

The increase in global GDP in 2022 is forecast to come in at 3.4 percent², while the euro area is predicted to see an increase of 3.5 percent³.

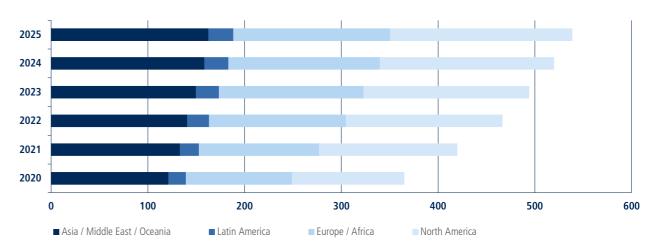
Economic growth in %*	2023f	2022	2021
Austria	0.5	4.8	4.6
Germany	0.2	1.8	2.6
Italy	0.8	3.9	6.7
United Kingdom	-0.6	4.1	7.6
Spain	1.4	5.5	5.5
Netherlands	0.9	4.4	4.9
Central and Eastern Europe	1.5	0.7	6.9
USA	1.4	2.0	5.9
Latin America	1.8	3.9	7.0
World	2.9	3.4	6.2

* Growth in Austria, Germany, Italy, Spain and the Netherlands are taken from the Winter 2023 economic forecast of the European Union, Growth in the UK. Central and Eastern Europe, the United States, Latin America and the world is taken from the International Monetary Fund's January 2023 World Economic Outlook Update. The previous year's data were updated on the basis of the available reports.

Development of the Gaming Market

WORLDWIDE GAMING REVENUES

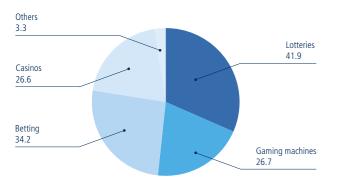
in billion USD (source: GBGC)



Global gaming revenues came to USD 466.7 billion in 2022, according to the Global Gambling Report by Global Betting and Gaming Consultants (GBGC), exceeding 2019 levels before the outbreak of the COVID-19 pandemic. The year-on-year increase amounts to 11.2 percent. The highest increase was recorded in the betting sector, which generated around 16.6 percent higher revenues in 2022 than in 2021, growth that is due in part to the steadily expanding digital infrastructure and mobile access options. GBGC experts forecast global gaming revenues of USD 494.3 billion for 2023.

In Europe, NOVOMATIC's most important gaming market, gaming revenues amounted to USD 132.7 billion in 2022, 31.6 percent of which are attributable to the lottery sector, which is the largest sector in Europe with a total revenue of USD 41.9 billion and which grew by 4.0 percent over 2021. The second-largest sector in terms of revenue in 2022 is the horse and sports betting market, which grew by 17.0 percent, partly due to the aforementioned growth in digital infrastructure. Gaming terminals, which are part of NOVOMATIC's core business, posted the highest growth of 18.4 percent. Overall, the European market recorded a year-on-year increase in revenue of 12.0 percent. The GBGC experts forecast average growth of around 4.1 percent in Europe for the following years up to 2025.

GAMING REVENUES IN EUROPE, USD BILLIONS



Revenues in the North American gaming market amounted to USD 162.0 billion in 2022, representing growth of 13.5 percent over the previous year. The largest gaming market, the casino sector, recorded a 16.0 percent increase in revenue due in part to lower restrictions. The largest percentage increase was achieved by gaming terminals outside casinos, at 28.5 percent. Average growth of 5.1 percent is forecast for the North American gaming market between 2023 and 2025.

The Latin American gaming market recorded a 13.2 percent increase in revenue compared to 2021, meaning that revenue came in at USD 22.3 billion in 2022, accounting for 4.8 percent of global gaming revenue. The majority of this region's revenues are generated in the casino and lottery sector. The average annual growth rate is 5.1 percent.

Global online gaming revenue increased by 9.5 percent compared to 2021 and stood at USD 97.4 billion in the year under review. The largest sub-segment of this market continued to be online betting, which accounted for around 53.9 percent of total revenue in 2022.

(3) Business Performance

General business development in the reporting period

The 2022 fiscal year saw increased demand for gaming equipment, which meant that revenues increased by EUR 79.3 million to EUR 319.1 million in 2022. However, lower other operating income (EUR -6.3 million) attributable to higher asset sales in the previous year, higher cost of materials and purchased services (EUR +56.5 million) due to a higher volume of revenues, and higher personnel expenses (EUR +14.8 million) caused by the discontinuation of subsidies for reduced working hour schemes and collective bargaining agreement adjustments to wages and salaries resulted in a year-on-year decrease in operating profit of EUR 4.8 million to EUR -35.3 million. As a result of the higher financial result of EUR 218.0 million (EUR +148.4 million), earnings before taxes increased by EUR 143.5 million to EUR 182.7 million.

Important Events

The conflict between Russia and Ukraine that broke out in the first half of 2022 did not have a significant direct impact on the net assets, financial position and results of operations of the NOVOMATIC AG Group due to the low overall level of exposure in these markets. Indirect influences on the NOVOMATIC AG Group result from the resulting impact on the global economy. Major price volatility was seen in energy costs in particular during the reporting period.

In November 2022, one of the largest transactions in NOVOMATIC's history was completed with the acquisition of a majority stake in the Italian HBG Group. HBG Gaming is one of the leading operators on the Italian market and is active both as a concessionaire of VLTs and AWPs, as well as in the divisions of online gaming, sports betting and the operation of bingo sites. This acquisition makes NOVOMATIC one of the largest concessionaires in one of the most important gaming markets in Europe.

The acquisition of a majority stake in the Grand Casino d.o.o., one of a total of two live gaming casinos in Belgrade, Serbia, was completed in the fourth quarter. This is the first time that the NOVOMATIC AG Group is offering live gaming in Serbia and can further increase its presence and market share in the South-East European market.

As part of the company's focus on international growth, smaller acquisitions of arcade operators were also made in 2022, including in Spain, Italy, the Netherlands, and the United Kingdom. These ensure an increased presence in terrestrial electronic gaming. The Greentube Group's international online business was consistently expanded, among other things, by the acquisition of a software development studio in the USA.

In February 2022, NOVOMATIC AG made a buyback offer (buyback against cash payment) to the holders of the bond 2016-2023 (EUR 500 million, ISIN AT0000A1LHT0). The company has accepted all valid offers of the bonds for purchase. The result of the buyback offer led to the tendering of bonds with a total nominal amount of EUR 262.4 million. After the settlement, bonds with a nominal amount of EUR 237.6 million remain outstanding.

Furthermore, the short-term bilateral financing in the amount of EUR 140.0 million was repaid as agreed in the first half of 2022. Promissory note bonds in the amount of EUR 140.0 million were taken out in June 2022.

The syndicated revolving usable credit line of EUR 1.0 billion maturing on March 1, 2024 was refinanced early at the end of October 2022 with a reduced total volume of EUR 800.0 million and a term until 2027, with options to extend for two further years. As at December 31, 2022, the credit line was utilized in the amount of EUR 570.0 million.

NOVOMATIC AG receives a rating on an ongoing basis from the ratings agency Standard & Poor's (S&P) and consistently held an investment grade rating until June 2019. On June 29, 2022 (last rating change), S&P adjusted NOVOMATIC AG's rating from BB with negative outlook to BB with positive outlook. The main reason given by S&P for the rating change was the improvement in the financial key figures (higher profitability as well as lower indebtedness).

EARNINGS POSITION

EUR m	2022	2021
Revenues	319.1	239.9
Changes in inventory	-9.3	-6.1
Own work capitalized	3.5	2.2
Other operating income	18.5	24.8
Cost of material and other purchased services	-190.9	-134.3
Personnel costs	-93.6	-78.8
Total other operating expenses	-68.4	-61.5
EBITDA	-21.0	-13.8
EBITDA margin	-6.6%	-5.7%
Depreciation and amortization	-14.3	-16.6
EBIT	-35.3	-30.4
EBIT margin	-11.1%	-12.7%
Financial result	218.0	69.6
Earnings before taxes	182.7	39.2
Income tax	5.4	1.6
Annual profit	188.1	40.8

Key figures on the earnings situation		12/31/2022	12/31/2021
EBITDA	Mio. EUR	-21.0	-13.8
EBIT	Mio. EUR	-35.3	-30.4
Earnings before taxes	EUR m	182.7	39.2
Interest expenses	EUR m	-25.2	-35.8
Earnings before interest and taxes	EUR m	207.9	75.1
Return on equity (earnings before interest and taxes / equity)	[%]	22.5	10.2
Return on sales (earnings before interest and taxes / revenues)	[%]	65.1	31.3
Return on investment (earnings before interest and taxes / total capital)	[%]	8.3	3.1
Turnaround time inventories (inventories x 365 / total operating performance)	[days]	138.4	123.7
Material usage ratio (material usage / production revenue)	[%]	95.9	91.5
Personnel cost ratio (personnel costs / total operating performance)	[%]	28.2	30.2

The EBITDA key performance indicator is calculated by taking the operating profit and adjusting it for depreciation, amortization, impairment losses and reversals of impairment losses. At NOVOMATIC, the EBIT key performance indicator refers to the operating profit as presented in the consolidated income statement. EBITDA margin is calculated based on EBITDA in relation to revenues. EBIT margin is derived from EBIT in relation to revenues. Earnings before interest and tax are the result of an adjustment of interest expenses on earnings before taxes. Return on equity is the proportion of earnings before interest and tax to equity. Profit margin corresponds to a proportion of earnings before interest and tax to revenues. Return on total capital is derived from earnings before interest and tax in relation to total capital. The turnover period is a key figure that indicates the time span in which an item of inventory has turned over once. The cost of materials ratio puts the cost of materials in a period in relation to the production revenues of the same period. The personnel costs ratio is a key performance indicator that expresses the ratio of personnel costs reported in the income statement to total operating performance or sales revenues.

In the 2022 fiscal year, sales revenues reached EUR 319.1 million, corresponding to a year-on-year increase of EUR 79.3 million (+33.0 percent). The largest share of sales revenues was generated by production revenues of EUR 199.1 million, which increased by EUR 52.3 million (+35.7 percent) year-on-year. These comprised EUR 112.0 million from gaming devices (EUR +16.2 million), EUR 62.1 million from construction/conversion kits and spare parts (EUR +22.2 million), EUR 13.3 million from large devices (EUR +9.6 million), and EUR 11.6 million from casino equipment and other merchandise (EUR +4.5 million). The increase in sales revenues was mainly due to higher demand for gaming equipment as a result of the relaxation of pandemic measures in relevant core markets.

The cost of materials and purchased services increased by EUR 56.5 million (+42.1 percent) year-on-year and amounted to EUR 190.9 million. This increase is mainly due to the higher cost of materials (EUR +47.8 million) resulting from the increased volume of revenues. As a result, the ratio of cost of materials to revenues was 95.9 percent, which includes not only materials but also purchased services for development expenses of EUR 40.1 million. Development expenses went up by EUR 4.8 million (+13.6 percent) year-on-year on the back of a general rise in development needs.

Personnel costs amounted to EUR 93.6 million, increasing by EUR 14.8 million (+18.8 percent). The average number of active employees went up by 13 during the fiscal year and amounted to 1,006. The discontinuation of subsidies for reduced working hours from the previous year and the above-average adjustments to wages and salaries under collective bargaining agreements due to inflation were primary drives of the increase in personnel costs.

Other operating expenses rose by EUR 6.9 million to EUR 68.4 million in the previous year (+11.1 percent). This increase is chiefly attributable to higher expenses for other services received of EUR 7.9 million (EUR +3.3 million) as a result of increased business activity, higher energy costs of EUR 3.9 million (EUR +1.8 million) due to higher energy prices, higher travel expenses of EUR 2.0 million (EUR +1.2 million) due to increased travel activity, higher costs for equipment testing of EUR 3.9 million (EUR +1.1 million), and higher insurance costs of EUR 3.1 million (EUR +0.6 million). These are offset by lower impairment losses for receivables amounting to EUR 9.3 million (EUR -1.9 million).

Earnings before interest, taxes, depreciation and amortization (EBITDA) amounted to EUR -21.0 million compared to EUR -13.8 million in 2021. The EBITDA margin in 2022 was -6.6 percent, 0.9 percentage points below the previous year's level (-5.7 percent). Operating profit (EBIT) came in at EUR -35.3 million, down by around EUR 4.8 million over the previous year.

The financial result increased from EUR 148.4 million in the previous year to EUR 218.0 million (+213.0 percent). As regards income, the financial result comprises income from investments of EUR 236.2 EUR (EUR +167.6 million), income from securities and loans of EUR 6.5 million (EUR -3.6 million), and other financial income of EUR 24.2 million (EUR -36.5 million). Financial income is offset primarily by expenses from interest and similar expenses of EUR 25.2 million (EUR -10.7 million). EUR 23.7 million (EUR -10.2 million) in expenses from financial assets held as current assets is also reported.

In the 2022 fiscal year, positive earnings before taxes of EUR 182.7 million were generated. This corresponds to an increase of EUR 143.5 million, which is attributable to the higher financial result (EUR +148.4 million). This contrasts with the lower operating profit (EUR -4.8 million).

Income taxes resulted in income of EUR 5.4 million (EUR +3.8 million) in the 2022 fiscal year.

The annual profit rose from 40.8 million to EUR 188.1 million.

Net Assets

BALANCE SHEET

Condensed Version

EUR m	12/31/2022	12/31/2021
Fixed assets	2,090.4	2,017.0
thereof intangible assets	12.4	12.7
thereof property, plant and equipment	98.4	101.1
thereof financial assets	1,979.6	1,903.2
Current assets	406.2	368.5
thereof inventories	125.8	88.4
thereof receivables and other assets	236.8	252.0
thereof cash and cash equivalents	43.5	28.1
Prepaid expenses	5.8	3.9
ASSETS	2,502.4	2,389.4
Equity	922.7	734.6
thereof share capital	26.6	26.6
thereof reserves	303.4	303.4
thereof retained profits/merger result	592.7	404.6
Investment grants	0.0	0.0
Provisions	38.5	30.6
Liabilities	1,540.4	1,623.3
thereof bonds	237.6	500.0
thereof liabilities due to banks	1,028.0	906.7
thereof advance payments received	0.0	1.0
thereof trade payables	8.2	15.3
thereof payables to affiliated companies	260.0	186.3
thereof other liabilities	6.6	14.0
Deferred income	0.7	0.9
EQUITY AND LIABILITIES	2,502.4	2,389.4

Key figures on the financial position		12/31/2022	12/31/2021
Asset structure (fixed assets / total assets)	[%]	83.5	84.4
Equity ratio (equity / total capital)	[%]	36.9	30.7
Asset coverage (equity / fixed assets)	[%]	44.1	36.4

The asset structure exhibits the portion of fixed assets to total assets. Equity ratio exhibits the portion of equity to total capital. Asset coverage is calculated as the ratio of equity to fixed assets.

Fixed assets increased from EUR 2,017.0 million in the previous year to EUR 2,090.4 million (EUR +73.4 million), with the increase in financial assets (EUR +76.4 million) being the main factor here. This is attributable to capital increase measures at affiliated

companies (EUR +70.6 million), more securities (EUR +2.3 million) and a decrease in other loans (EUR -2.4 million).

Current assets increased from EUR 368.5 million in the previous year to EUR 406.2 million (EUR +37.7 million). This is attributable to the increase in inventories (EUR +37.4 million), higher cash and cash equivalents (EUR +15.4 million) and lower receivables and other assets (EUR -15.2 million).

Equity increased by EUR 188.1 million (+25.6 percent) to EUR 922.7 million during the reporting period. A fact attributable to the higher current result. Equity's share of total capital now amounts to 36.9 percent, compared to 30.7 percent in the previous year.

Provisions rose from EUR 30.6 million to EUR 38.5 million (EUR +7.9 million). The main increase compared with the previous year was in other provisions (EUR +8.1 million).

While liabilities from bonds decreased to EUR 237.6 million (EUR -262.4 million) due to the repayment of a bond, amounts owed to banks increased by EUR 121.3 million to EUR 1,028.0 million.

Liabilities due to affiliated companies increased from EUR 186.3 million to EUR 260.0 million (EUR +73.7 million). This resulted on the one hand from increased liabilities to subsidiaries from investments (EUR +99.8 million) and on the other hand from lower cash pooling liabilities (EUR -28.8 million).

During the past financial year, NOVOMATIC AG's balance sheet total increased from EUR 2,389.4 million to EUR 2,502.4 million.

Financial Position

EUR m	2022	2021
Cash flow from operating activities	160.0	24.9
Cash flow from investing activities (excluding acquisitions)	87.2	132.7
Free cash flow before acquisitions	247.2	157.6
Cash flow from acquisitions	-178.9	-205.7
Free cash flow after acquisitions	68.3	-48.1
Cash flow from financing activities	-52.9	-50.5
Net change in cash and cash equivalents	15.4	-98.5

In 2022, cash flow from operating activities totaled EUR 160.0 million, compared to EUR 24.9 million the previous year. While higher cash inflows were generated by the increased financial result from EUR +69.6 million to EUR +218.0 million, in particular as a result of dividend payments from subsidiaries, there was a EUR 35.9 million increase in inventories in the reporting period, which reduced cash and cash equivalents year on year.

Cash flow from investing activities amounted to EUR -91.7 million in the year under review, compared with EUR -73.0 million for 2021. This was due to a EUR 45.5 million decrease in cash inflow from investments (excluding acquisitions). In contrast, cash flow from acquisitions (payments for financial assets) decreased by EUR 26.9 million in a year-on-year comparison.

companies (EUR +70.6 million), more securities (EUR +2.3 million), an increase in loans to affiliated companies (EUR +6.0 million)

Cash flow from financing activities increased compared with the previous year's period (EUR -50.5 million) and amounted to EUR -52.9 million in the 2022 fiscal year. Cash outflows for bond and bank liabilities increased by EUR 120.9 million to EUR 141.1 million, which were, however, offset by cash inflows due to financial liabilities to affiliated companies of EUR 88.2 million (EUR +118.4 million).

Investments in Intangible Assets, and Property, Plant and Equipment

Investments in intangible assets, and property, plant and equipment came to a total of EUR 12.1 million in 2022. The most significant items here are prepayments made for software, machinery, fixtures, furniture and office equipment.

Investments in Financial Assets (Acquisitions)

The main items related to capital increases (EUR 74.6 million) and loans to existing subsidiaries (EUR 101.8 million). In addition, there were increases in loans to companies in which participations are held (EUR 0.1 million), securities (EUR 2.0 million) and other loans (EUR 0.4 million).

Financing

In the 2022 fiscal year, liabilities due to banks and liabilities from bonds were reduced by EUR 141.1 million.

In February 2022, NOVOMATIC AG made a buyback offer (buyback against cash payment) to the holders of the bond 2016-2023 (EUR 500 million, ISIN AT0000A1LHT0). The company has accepted all valid offers of the bonds for purchase. The result of the buyback offer led to the tendering of bonds with a total nominal amount of EUR 262.4 million. After the settlement, bonds with a nominal amount of EUR 237.6 million remain outstanding.

Short-time bilateral financing in the amount of EUR 100.0 million was repaid as agreed in March 2022.

In June 2022, fixed- and variable-interest promissory note bonds with a volume of EUR 140.0 million and a term of 3 and 5 years, respectively, were taken out. The investors come from Austria, Germany and Spain.

The syndicated revolving usable credit line of EUR 1.0 billion maturing on March 1, 2024 was refinanced early at the end of October 2022 with a reduced bank club. The term is again 5+1+1 years, but the total volume has been reduced to EUR 800.0 million. EUR 570.0 million of the credit line had been drawn down, i.e. EUR 230.0 million was freely available as of December 31, 2022. In addition, a bilateral overdraft facility of EUR 10.0 million had been utilized as of December 31, 2022.

Of the short-term bilateral financing of EUR 140.0 million raised in November 2021, EUR 40 million was repaid in May 2022 as agreed. The additional EUR 100 million was extended with a term of one year until November 2023.

(4) Non-Financial Performance Indicators

Regarding the reporting of the consolidated non-financial statement, reference is made to the separate, non-financial report of NOVOMATIC AG according to the Sustainability and Diversity Improvement Act (NaDiVeG).

(5) Prospective Development of the Company

NOVOMATIC AG, as a sole proprietorship and industrial enterprise, anticipates an increase in revenues in 2023. This is due in particular to the growing production revenues from intra-Group business relations, which are expected to be achieved due to the increased availability of critical material components compared with the previous year. However, with costs of materials rising in line with revenues, higher personnel costs due to the growing number of employees and an expected sharp increase in the payments to be made under collective bargaining agreements, and other operating expenses rising due to growing business activities, the business is expected to develop stably.

In order to be able to counter volatile energy price developments, the NOVOMATIC AG Group is actively working on implementing photovoltaic systems in central core markets. At the Group site in Gumpoldskirchen, the installation of a PV system will be started in 2023.

The escalation of the conflict between Russian and Ukraine in 2022 means that the further course of business in the developed market of Ukraine cannot yet be estimated. The sanctions imposed on Russia and Belarus will also lead to uncertainties for the Group in these countries in 2023. There is not expected to be a significant negative impact on the Group's net assets, financial position and results of operations given the low overall exposure in these markets.

(6) Risk Management

Risk Management System

NOVOMATIC engages in Group-wide risk management that involves all major Group companies. This is aimed at monitoring and controlling material risks and risks directly jeopardizing the company's existence in order to ensure achievement of the corporate objectives and to increase risk awareness within the Group.

All risks, which are determined and analyzed, are recorded within a professional, IT-based risk management system which ensures that risks as well as the assigned management measures and control mechanisms are monitored on an ongoing basis.

The responsible persons in the business divisions and Group companies ensure that emerging risks are identified and documented, that these are assessed and that measures are defined to address the individual risks and drive their implementation. A central risk management team provides advice to the divisions and ensures that the risk management system is continuously updated and developed, and duly reported to management.

Compliance

In addition to the types of risk described below, there are also threats related to the reputation and the competitiveness of the company as a whole. As one of the basic principles of entrepreneurial activities, NOVOMATIC pays particular attention to compliance with statutory and ethical regulations.

The term "compliance" is used to describe all measures with which the company ensures that laws, regulations and voluntary codes are adhered to. NOVOMATIC's compliance activities focus mainly on measures aimed at ensuring that national and international laws on the avoidance of criminal acts, such as corruption, market abuse, money laundering and misuse of data, are adhered to.

The Group's compliance management system is based on the seven core elements of the German audit standard for compliance management systems, IDW PS 980, and pursues the goal of ensuring compliance with legal provisions and corporate values set out in the Code of Conduct of NOVOMATIC AG. In the Code of Conduct, employees find guidelines and principles for values-based and lawful behavior during day-to-day business activities. This Code of Conduct also provides the basis for training activities related to integrity and compliance. Depending on the risk and the target group, training sessions requiring personal attendance, as well as web-based training events, are held. In-house-developed e-learning tools and training measures allow a large number of employees to be educated on issues such as data protection, money laundering or the fight against corruption.

All major subsidiaries have appointed compliance officers for each country or region. The relevant duties of the local compliance managers are defined in binding guidelines across the Group and include in particular advising the local Group subsidiaries on compliance issues, monitoring local law, training employees, implementing Group guidelines and reporting to Group Legal Compliance. This is intended to make a significant contribution to ensuring that ethical and rule-abiding behavior is sustainably anchored throughout the entire Group.

Significant Risks and Uncertainties

The following is a detailed description of the risks and uncertainties that can have a major influence on the net assets, financial and earnings position as well as the reputation of the NOVOMATIC AG Group.

Business and Market Risks

Economic Conditions, M&A Risks, Innovation Risks, and IT Risks

The NOVOMATIC AG Group's business is dependent on general economic conditions. A deterioration of general economic conditions, increasing unemployment, declining real incomes increased volatility in the capital markets or the effects of a pandemic could have a significant negative impact on the net assets, financial position and results of operation of the NOVOMATIC AG Group.

A central element of the NOVOMATIC AG Group's strategy is the geographic diversification of its business by entering markets that offer opportunities for growth. There is a risk that in the future, for various reasons including legal conditions, the NOVOMATIC AG Group may not or may only to a limited extent be able to pursue this strategy or may not be able to expand its product and/or service offerings.

The NOVOMATIC AG Group generates the majority of its revenues in a limited number of markets. As these are relatively welldeveloped markets, further growth opportunities are rather limited. The NOVOMATIC AG Group plans to expand its business activities in other markets, an effort for which corresponding resources are being deployed. There is a risk that the anticipated growth in these countries and regions will not be realized, and/or that the NOVOMATIC AG Group will not be successful in implementing its strategies there.

Generally speaking, the gaming industry is characterized by rapid technological development, which forces the NOVOMATIC AG Group to continuously develop new products and enter new markets. The NOVOMATIC AG Group's success therefore depends on its ability to continuously enhance the development of its products and systems in order to integrate new technologies and expand into new markets created by new technologies. In a highly technology-dependent field of business where new technologies are developed or used within short innovation cycles, there is a risk that NOVOMATIC may not recognize innovative technologies and developments at a sufficiently early stage.

By the same token, the integrity, reliability and operative performance of the NOVOMATIC AG Group's IT systems are essential to the business. In particular, device manipulation could force the NOVOMATIC AG Group to use considerable financial resources to remedy the situation.

Personnel Risks

Key Personnel Risks, Knowledge Risk

NOVOMATIC's business success comes thanks to the existing knowledge and expertise of its management and employees. Should one or several individuals in key positions leave the company, there is a risk that NOVOMATIC might not be able to recruit or train qualified individuals with comparable know-how within an appropriate period of time to deal with emerging challenges.

Legal and Political Risks

Political Instability, Regulatory Changes: Gaming and Other Laws, Do Property, Privacy

The NOVOMATIC AG Group's international business entails economic, political, legal and other risks. The NOVOMATIC AG Group conducts business in around 100 countries. Some of these countries are politically or economically unstable which subjects the NOVOMATIC AG Group to certain risks. Social unrest or strikes could force the NOVOMATIC AG Group to interrupt or halt its business activities.

The gaming industry is subject to particularly frequent and sudden legal amendments that can make business significantly more difficult or prohibit it entirely. Insufficient legal or administrative conditions in some countries can furthermore provide insufficient protection for the NOVOMATIC AG Group's intellectual property or other rights. In some of these countries, crime and corruption are widespread, which could have a negative impact on the NOVOMATIC AG Group's business.

The NOVOMATIC AG Group operates on the basis of currently prevailing political, economic, legal, and fiscal conditions, and is subject to the risk of changes to legal and taxation related framework conditions. Changes which have already been adopted or other restrictions in other jurisdictions (e.g. gaming tax hikes or stricter competition laws) also have a sustained impact on the NOVOMATIC AG Group's business activities.

Gaming, and in particular online gaming, is currently not harmonized at the EU level. The individual legal frameworks of the EU Member States are, in some cases, disputed among gaming law experts. There is a risk that, in the future, further limitations with regard to gaming and betting could be implemented at a national level. In addition to this, regulatory measures (e.g. access restrictions, stricter player protection measures, provisions for the protection of non-smokers, technical requirements, advertising bans or location requirements) could be introduced. Such measures could result in a decline in the number of visitors and the revenues earned.

Furthermore, there are risks due to the dependence on national licenses, regulations on competition and statutory provisions regarding the operation of gaming and betting facilities as well as risks due to the dependence on production, sales and product licenses.

In the countries where the NOVOMATIC AG Group does business, the operation of gaming and betting facilities requires a license, concession or other type of permission from the authorities in charge. Such licenses/concessions are usually granted for a limited period of time or in the form of license agreements with limited duration. Should no option for prolongation be provided or if an extension were only possible under economically unacceptable or untenable conditions or requirements, the NOVOMATIC AG Group would need to participate in new tender procedures in order to recover such a license/concession.

Moreover, in the countries where the NOVOMATIC AG Group does business, a permit from a state gaming authority is frequently required in order to be able to sell gaming machines and other gaming products and services. Both manufacturing and sales licenses are generally granted for a limited period of time and are subject to an audit plus subsequent certification by the competent inspecting authorities. Once licenses have been granted, they are usually extended automatically, provided that all license requirements are met. The possibility cannot be excluded that, despite the utmost care, legal provisions, regulatory requirements, technical standards or licensing conditions may not be complied with within the NOVOMATIC AG Group, which could result in the

Political Instability, Regulatory Changes: Gaming and Other Laws, Dependency on Licenses and Competition Regulations, Intellectual

partial or complete withdrawal of a license, the determination of breaches of competition laws, or other types of damage to the NOVOMATIC AG Group's net assets, financial position and results of operation, or its reputation.

The NOVOMATIC AG Group develops, produces and sells sophisticated technological gaming equipment and systems that are to a large extent protected by industrial property rights such as trademark protection rights, patent rights and rights for the protection of registered designs as well as copyright. There is a risk in respect of intellectual property (third parties violating industrial property rights or copyrights belonging to the NOVOMATIC AG Group as well as of the NOVOMATIC AG Group violating the industrial property rights or copyrights of third parties). In particular, there is a risk that developments owned by the NOVOMATIC AG Group might be copied and illegally used or introduced to the market by third parties.

The NOVOMATIC AG Group is subject to the risk of being unable to sufficiently protect its customer data. The NOVOMATIC AG Group holds information about its customers which is in part sensitive and must follow the strict data protection rules stipulated by the EU and other jurisdictions. Despite the security systems implemented by the NOVOMATIC AG Group, there is the risk that customer data could be retrieved and/or used illegally, either by employees or by customers or third parties. There is also the risk that customer data might be deleted, disclosed or edited involuntarily or in violation of data protection regulations. Should the NOVOMATIC AG Group or one of its external service providers transmit customer data without sufficient protection or should confidential customer data be lost in any other way, the NOVOMATIC AG Group might be held liable under data protection laws, which would also damage the Group's reputation.

Financial Risks

Liquidity Risks, Counterparty Risks, Interest Rate Risks, Currency Risks, Impairment Risks in Connection with Investment Valuations and Risks in Connection with Capital Investments

The NOVOMATIC AG Group is subject to financial risks in the form of capital risks, liquidity risks, counterparty risks, interest rate risks, currency risks, impairment risks related to investment valuations and risks related to capital investments. In order to limit these risks, NOVOMATIC makes use of risk-control measures and financial instruments, if necessary.

Extensive descriptions of the individual risks, including the methods used to hedge the risks mentioned above, are provided in the notes to the consolidated financial statement.

Due to its contractually agreed financial covenants, the NOVOMATIC AG Group is required in its major financing agreements to maintain an equity ratio of at least 20.0 percent and net debt in relation to the EBITDA of not more than 4.25x. In some cases, the financing agreements provide for certain adjustments to the above standard calculation when determining net debt at EBITDA. Taking into account this adjusted calculation, the NOVOMATIC AG Group has complied with the contractually agreed financial covenants as of December 31, 2022.

(7) Important Features of the Internal Control System Relevant to the Financial Reporting Process (section 243a (2) UGB)

As part of the Company's risk management system, the aim of the internal control system (ICS) is to ensure the reliability of financial reporting along with compliance with legal and internal requirements.

NOVOMATIC AG's Executive Board is responsible for the establishment of an appropriate ICS concerning the accounting process.

Starting with the main financial items on the balance sheet and income statement, the ICS must consider the most important transaction flows in terms of their operating and accounting-relevant risks. The ICS is managed in a structured way in line with the areas of responsibility as defined by the organizational structure. Internal rules and procedural guidelines are also an essential part of the control environment.

Control mechanisms have been installed to ensure efficiency in business processes and accuracy in the ongoing financial reporting process.

In accordance with the transaction flows defined as significant, which then ultimately run via the finance divisions and are included in the financial reporting, workflows are analyzed with regard to their inherent risks and corresponding control activities are defined. The aim of this procedural approach is to ensure that the individual transactions are correctly recorded in the annual financial statement. The various controls are of varying degrees and intervals and comprise automated controls in the accounting software on the one hand and manual controls by the relevant employees on the other. For the ERP system, access privileges have been defined to ensure that sensitive data is protected from unauthorized access, unauthorized use and modification. Above all, the accounting department carries out extensive plausibility and data quality checks, among other things, to ensure that data destined for the annual report is correctly recorded. If special knowledge is required, the support of external service providers is used, such as when it comes to assessing the value of pension obligations and severance payments. Any changes in accounting and valuation policies are reviewed to ensure that they are in compliance with the law.

The Executive Board of NOVOMATIC AG keeps abreast of relevant developments in the Company through regular reports prepared by the financial department. This includes, above all, the current earnings development as well as any major deviation from the approved annual budget detected, the calculation of the cash flow and the calculation of result- and value-oriented key figures. There is also periodic reporting on risks and control mechanisms (both Enterprise Risk Management and Internal Control System).

The Supervisory Board of NOVOMATIC AG is also included in the control system via the auditing committee. The auditing committee's main responsibilities include monitoring the accounting process, monitoring the internal control and risk management system, monitoring the audit of the financial statement and critically appraising the audited financial statement as well as the management report.

(8) Research and development

Thanks to 27 technology centers in 15 different countries, the NOVOMATIC AG Group is a pioneer in the development of innovative products and systems solutions in the area of gaming. The Group's development activities focus both on "Distributed Gaming Solutions" and on "Gaming Content and Application Software". The software system solutions developed include in particular management information systems, ticketing and smartcard systems, access systems, video lottery systems, biometric player recognition, links to government regulators, player protection programs, gaming as a service, online and mobile gaming system solutions, and jackpot systems such as the CASH CONNECTION™ jackpot for Europe as well as multiplayer and community gaming systems. Both modular software architecture and interoperability of the various developments are crucially important.

In addition to having an open platform architecture, which also allows third-party providers and their gaming applications to be integrated, it is essential to have teams specialized in the various submarkets when it comes to developing products for homogeneous markets as well as market niches.

In developing the newest generation of cabinet variants and models, which start new industry trends, industrial design is an important factor. Innovation in terms of hardware includes new and ergonomic cabinet designs for casino, video lottery and AWP gaming markets with control possible of up to four monitors, skill-based roulette terminals with state-of-the-art ball release mechanisms, the new Diamond X[™] cabinet, as well as V.I.P. terminals with giant screen technology and dynamic lighting effects based on single LED technology.

Linked Progressive Jackpots are another addition to the games on offer. In the US, the successor family "Thunder Cash™ X" was launched and additionally more games were added to the MONEY PARTY[™] family. The successful series was also continued in Europe with the CASH CONNECTION[™] Edition 3. The Company also launched the Gaminator® MY CASH Edition 2 for Coolfire[™] platform in addition to the Edition X4.

Development is supported by hardware and software development teams in Austria, Germany, the United Kingdom, Spain, the Netherlands, Serbia, Russia, Argentina, Canada, and Poland, working either in-house or closely with the Group, as well as by exclusive partnerships with developers in Slovenia, Greece, the USA, and Australia.

Structures in Research and Development were improved in 2022 and product lines were introduced. This process has been fully integrated into both the IMS system and the ICS system. By establishing control variables within R&D, it will be possible to react more swiftly to any market changes in the future. NOVOMATIC now has a fully ISO-certified Research & Development division for the first time.

The global importance of intellectual property protection is on the rise. The group had over 5,000 registered IP trademark rights at the end of 2022 and more than 100 applications are generally added each year. The Group is constantly developing new products and product variations, resulting in over 200 new gaming variants per year. With the help of the NOVOMATIC software development kit (novoSDK), it is possible to add games developed by third parties (who use this SDK) to the portfolio immediately. NOVOMATIC's extensive gaming portfolio is also growing steadily thanks to the fact that many companies around the world are now using the novoSDK.

(9) Acknowledgments

We would like to thank all employees of the NOVOMATIC AG for their strong commitment, with which they have made a major contribution to the company's further development and success. We are especially indebted to the Supervisory Board under the leadership of Dr. Bernd Oswald, and we would also like to acknowledge the positive relationships with our capital providers and business partners, relationships which have always been characterized by a good collaboration.

Gumpoldskirchen, March 27, 2023



Ryszard Presch Executive Board Johannes Gratzl Executive Board

NOVOMATIC AG **BALANCE SHEET**

as of December 31, 2022

Assets

		12/31/2022	12/31/2021
	EUR	EUR	KEUF
A. Fixed assets			
I. Intangible assets			
 Concessions, industrial property rights and similar rights and benefits and licenses derived therefrom 	3,514,602.22		5,791
2. Advance payments	8,934,270.13		6,944
	12,448,872.35		12,736
II. Property, plant and equipment			
1. Land, buildings and improvements to third party buildings	82,813,995.96		87,113
2. Plant and machinery	7,150,079.12		6,872
3. Other equipment, factory and office equipment	6,760,612.99		6,985
4. Prepayments and tangible assets in course of construction	1,644,845.46		129
	98,369,533.53		101,099
III. Financial assets			
1. Investments in affiliated companies	1,745,183,314.57		1,674,62
2. Loans to affiliated companies	184,736,010.84		178,74
3. Investments	24,175,444.55		24,175
4. Loans to associated companies	325,000.00		32
5. Securities held as fixed assets (value rights)	20,171,891.09		17,89
6. Other loans	5,028,240.83		7,442
	1,979,619,901.88		1,903,190
		2,090,438,307.76	2,017,030

I. Inventories			
1. Raw material and supplies	92,094,682.36		45,14
2. Work in progress	13,945,379.93		14,406
3. finished goods and trade goods	18,962,442.90		27,54
4. Advance payments	809,924.42		1,303
	125,812,429.61		88,39
II. Receivables and other Assets			
 Trade receivables, thereof with a remaining term of more than one year EUR 0.00 (previous year: KEUR 408) 	21,521,837.27		26,42
 Receivables from affiliated companies thereof with a remaining term of more than one year EUR 354,711.96 (previous year: KEUR 1,718) 	174,780,746.08		185,98
3. Other receivables and assets, thereof with a remaining term of more than one year EUR 336,674.98 (previous year: KEUR 188)	40,521,838.37		39,57
III. Cash, bank deposits	236,824,421.72		251,98
	43,522,700.68		28,08
		406,159,552.01	368,46
C. Prepaid expenses			
Prepaid expenses		5,800,046.93	3,89

5,800,046.93	3,896
2,502,397,906.70	2,389,392

Equity and Liabibilties

		12/31/2022	12/31/202	
	EUR	EUR	KEUR	
A. Equity				
I. Requested and paid-up share capital				
		26,590,000.00	26,590	
II. Capital reserves				
Appropriated capital reserves		85,386,371.00	85,386	
III. Retained earnings				
1. Legal reserve	1,623,629.00		1,62	
2. Tied-up reserves from the merger	216,400,000.00		216,40	
3. Other reserves (free reserves)	15,395.39		1	
		218,039,024.39		
IV. Retained profits				
thereof profit carry forward EUR 404,571,341.42 (previous year: KEUR 363,746)		592,707,523.60	404,57	
		922,722,918.99	734,58	
B. Investment grants				
Investment grants		18,537.86	2	
C. Provisions				
1. Provisions for severance payments	9,722,263.00		10,72	
2. Provisions for taxes	3,608,853.42		2,834	
3. Other provisions	25,145,491.81		17,05	
		38,476,608.23	30,60	

thereof with a remaining term of up to one year EUR 682,999 thereof with a remaining term of more than one year EUR 85			
1. Bonds			
thereof with a remaining term of up to one year EUR 237,625,000.00 (previous year: KEUR 0.00) thereof with a remaining term of more than one year EUR 0.00 (previous year: KEUR 500,000)	237,625,000.00		500,000
2. Due to banks			
thereof with a remaining term of up to one year EUR 170,579,545.46 (previous year: TEUR 313,705) thereof with a remaining term of more than one year EUR 857,409,090.89 (previous year: KEUR 592,989)	1,027,988,636.35		906,693
3. Prepayments on orders received			
thereof with a remaining term of up to one year EUR 0.00 (previous year: KEUR 1,043)	0.00		1,043
4. Trade payables			
thereof with a remaining term of up to one year EUR 8,188,808.00 (previous year: KEUR 15,307)	8,188,808.00		15,307
5. Liabilities towards affiliated companies			
thereof with a remaining term of up to one year EUR 260,035,862.01 (previous year: KEUR 186,316)	260,035,862.01		186,316
6. Other liabilities			
thereof with a remaining term of up to one year EUR 6,566,297.56 (previous year: KEUR 13,950) thereof with a remaining term of more than one year EUR 40,220.00 (previous year: KEUR 3) thereof taxes EUR 176,536.15 (previous year: KEUR 385) thereof social security EUR 1,789,037.37 (previous year: KEUR 1,875)	6,606,517.56		13.953
	0,000,011.00	1,540,444,823.92	1,623,313
. Prepaid expenses			.,020,010
Prepaid expenses		735,017.70	857
· · · · · · · · · · · · · · · · · · ·		2,502,397,906.70	2,389,392

NOVOMATIC AG

for the period from January 1 to December 31, 2022

		01-12/2022	01-12/2021
	EUR	EUR	KEUR
1. Sales		319,115,705.48	239,863
2. Changes in inventories of finished goods and work in progres	S	-9,294,008.22	-6,050
3. Other own work capitalized		3,537,739.08	2,209
4. Other operating income			
 a) Income from the disposal of and additions to fixed assets, excluding financial assets 	235,897.07		6,760
b) Income from the release of provisions	733,136.89		2,046
c) Other	17,546,863.48		16,030
		18,515,897.44	24,836
5. Expenses for material and other purchased manufactoring ser	rvices		
a) Costs of material	-142,529,147.06		-92,320
b) Cost of purchased services	-48,325,075.56		-42,005
		-190,854,222.62	-134,324
6. Personnel costs			
a) Wages thereof from reimbursements for temporarily reducred working hours EUR 0.00 (previous year: KEUR 978)	-10,299,118.32		-7,027
b) Salaries thereof from reimbursements for temporarily reduced working hours EUR 0.00 (previous year: KEUR 1,728)	-64,235,444.31		-53,03
c) Social expenses			
aa) Expenses for severance payments and contributions to external severance payments funds	-434,374.64		-1,644
bb) Cost of statutory social security, payroll-related taxes and mandatory contributions	-17,437,108.61		-15,982
cc) Other	-1,224,373.74		-1,129
	-19,095,856.99		-18,756
		-93,630,419.62	-78,817
7. Amortization and Depreciation			
of intangible assets and of tangible assets		-14,302,902.13	-16,649
8. Other operating income			
a) Taxes, not included in line 18	-377,624.39		-424
b) Other	-67,978,624.87		-61,076
		-68,356,249.26	-61,500
9. Subtotal of lines 1 to 8 (Operating profit)		-35,268,459.85	-30,431

10.	Investment income thereof from affiliated companies EUR 226,477,627.79 (previous year: KEUR 66,448)
11.	Income from other investments and long-term loans thereof from affiliated companies EUR 5,641,071.03 (previous year: KEUR 9,255)
12.	Other interest and similar income thereof from affiliated companies EUR 3,148,654.49 (previous year: KEUR 3,883)
13.	Income from the disposal of and the appreciation to financial assets
14.	Expenses from financial assets and securities held as current assets
	a) Depreciation EUR -23,692,931.21 (previous year: KEUR -33,788)
	b) Expenses from affiliated companies EUR -23,576,704,87 (previous year: KEUR -33,668)
15.	Interest and similar expenses
	thereof from affiliated companies EUR -1,551,679.77(previous year: KEUR -31)
16.	Subtotal of lines 10 to 15 (Financial result)
17.	Earnings before tax (Subtotal of line 9 and 16)
18.	Taxes on income thereof tax apportionment EUR 7,762,622.11 (previous year: KEUR 1,623)
19.	Earnings after taxes = Net income of the year
20.	Profit carryforward from the previous year
21.	Retained profits

236,179,480.09	68,594
6,519,369.53	10,148
3,399,390.17	3,926
20,761,174.69	56,743
-23,692,931.21	-33,924
-25,152,965.73	-35,844
218,013,517.54	69,643
182,745,057.69	39,212
5,391,124.49	1,614
188,136,182.18	40,826
404,571,341.42	363,746
592,707,523.60	404,571

NOTES

for the 2022 Fiscal Year

I. ACCOUNTING AND VALUATION PRINCIPLES

The annual financial statements as at December 31, 2022 have been prepared in accordance with the accounting provisions of the Austrian Commercial Code as amended.

The annual accounts were prepared in compliance with the relevant requirements and generally accepted accounting principles to present a true and fair view, in all material respects, of the net asset and of the financial and earnings position of the company.

The principles of completeness and freedom from arbitrariness were adhered to. Valuation followed the principles of adequate and orderly accounting as well as the going concern assumption and was based upon the valuation principles applied to last year's annual accounts, unless changes in the valuation principles are explicitly stated for individual items. Assets and liabilities were assessed individually as of the balance sheet date.

In doing so, the principle of appropriate prudence was followed in that only profits which had been realized as of the balance sheet date were reported and all recognizable risks and impending losses which arose during the financial year or a previous financial year were taken into account.

The income statement was prepared using the total cost accounting method. In accordance with Section 223 (7) of the Austrian Commercial Code (UGB) items in the balance sheet and income statement that do not show an amount in either the fiscal year, or the previous year are not disclosed.

The intangible assets, only if acquired against payment, as well as the property, plant and equipment were stated at cost of acquisition or production less the scheduled depreciation corresponding to the expected useful life and less any potentially necessary extraordinary depreciation. Low-value assets with cost of acquisition of less than EUR 800.00 are fully depreciated in the year of acquisition or manufacture.

In principle, inventories were valued at acquisition or production cost. In the event of a lower fair value due to economic or technical impairments, such lower fair value was applied.

Receivables and other assets were stated at nominal value less necessary allowances and discounts for above-average time outstanding. Foreign currencies were valued at the foreign exchange rate at the date of transaction or at the offered rate as of the balance sheet date, if lower.

In application of the principle of prudence, all identifiable risks and all liabilities of uncertain amount and/or origin were considered by setting up provisions according to reasonable commercial judgment.

Liabilities were valued at their settlement amount. Liabilities in foreign currency were valued at the foreign exchange rate offered at the balance sheet date or at a higher purchase rate at the date of transaction.

Due to the financial rounding of individual values and percentages, minor discrepancies may arise.

II. EXPLANATIONS CONCERNING THE BALANCE SHEET

ASSETS

A. Fixed Assets

1. Intangible Assets and Property, Plant and Equipment

Fixed assets are stated at cost of acquisition or production less planned linear depreciation corresponding to the estimated useful life. Write-downs and write-ups are made if the corresponding conditions exist according to the provisions of Section 204 para. 2 and Section 208 para. 1 of the Austrian Commercial Code.

The development of each item in the fixed assets and the breakdown of the annual depreciation are shown in the fixed assets schedule attached as Supplement 1.

1.1 Intangible Assets

Intangible assets are stated at acquisition cost less planned linear depreciation according to a useful life of four to ten years.

The intangible assets can be broken down as follows:

KEUR	31.12.2022	31.12.2021
Rights	1,107	1,270
Software	2,295	3,396
Technical software	113	1,125
Advance payments	8,934	6,944
Total	12,449	12,736

There were no additions to rights in the 2022 fiscal year (previous year: KEUR 194).

With regard to standard and administrative software, acquisition costs of KEUR 337 (previous year KEUR 1,546) were capitalized.

There were additions to technical software of KEUR 150 in the 2022 fiscal year (previous year: KEUR 0).

The advance payments of KEUR 1,990 (previous year: KEUR 6,944) still relate to the ongoing SAP project.

1.2 Property, Plant and Equipment

Land, buildings and improvements to third-party buildings

The real estate value of undeveloped and developed land amounts to KEUR 24,430 (previous year: KEUR 24,431).

Land, buildings and improvements to third-party buildings are valued at cost less depreciation (spread over 10 to 50 years for buildings).

The additions to buildings, investments in leased properties and buildings erected on third-party land amounting to KEUR 26 (previous year: KEUR 24) relate to remodeling work at the Gumpoldskirchen site.

Machines, tools and gaming machines

This item breaks down as follows:

KEUR	31.12.2022	31.12.2021
Plant and machines	1,844	1,236
Tools and tool costs	1,552	1,846
Gaming machines	3,754	3,790
Total	7,150	6,872

Machines, tools and gaming machines are valued at cost less depreciation (spread over 1 to 19 years for machines, 1 to 5 years for tools and 4 years for gaming machines).

The additions of KEUR 2,802 (previous year: KEUR 1,470) relate to self-manufactured gaming devices and betting terminals. Other acquisitions in the area of production machinery and tools (production forms) were to be capitalized in the amount of KEUR 1,378 (previous year: KEUR 725) or KEUR 878 (previous year: KEUR 1,725).

Business and office equipment

Factory and office equipment are valued at cost less depreciation (spread over 1 to 10 years).

Additions mainly relate to IT equipment and other office equipment in the amount of KEUR 1,539 (previous year: KEUR 1,086) and purchases of vehicles in the amount of KEUR 1,199 (previous year: KEUR 914).

Low-value assets with a cost of acquisition of less than EUR 800.00 are fully depreciated in the year of acquisition or production.

2. Financial Assets

Financial assets are valued at their cost of acquisition.

Securities are valued at their cost of acquisition or at their lower market values as of the balance sheet date.

NOVOMATIC AG annually evaluates the value of shares in affiliated companies. Carrying amounts of domestic and foreign investments will be written down in case of:

- a persistent deterioration of earnings
- the necessity of support from the shareholder
- deficient means and measures as a result of the acquisition
- cannot be eliminated anytime soon
- losses that can no longer be absorbed by the affiliated company alone.

Impairment is not made in cases of mere start-up losses.

If the grounds for an impairment made in the past disappear, an addition is to be made up to the amount of the original costs of acquisition.

The additions (including transfers) of KEUR 74,600 (previous year: KEUR 154,212) to shares in affiliated companies mainly relate to acquisitions and capital increases in companies in Austria, Germany, North Macedonia, Spain, Bosnia and Herzegovina, Serbia, Ukraine and Uganda. Impairments on investments in affiliated companies amounted to KEUR 23,578 in the fiscal year (previous year: KEUR 33,668) and mainly relate to the subsidiaries Casino Royal GmbH (KEUR 15,503) and NOVOMATIC Americas Holdings Inc. (KEUR 6,926). Write-ups on investments in affiliated companies amounted to KEUR 19,553 in the fiscal year (previous year: KEUR 52,400) and relate to the subsidiaries NOVOMATIC Hungaria Kft. (KEUR 2,720), Airoline GmbH (KEUR 3,929) and Novo Investment Bulgaria EOOD (KEUR 12,904). For further details concerning the shares in affiliated companies, please refer to point IV Disclosures about material investments.

There were additions to securities (uncertificated securities) held as fixed assets in the amount of KEUR 2,015 (previous year: KEUR 0). The acquisition of these securities serves to diversify the investment portfolio.

Additions to loans granted to affiliated companies amount to KEUR 101,788 (previous year: KEUR 50,957). These relate in particular to long-term investments in subsidiaries in Italy, Germany, Spain, Latvia, Estonia, North Macedonia, Peru, Mexico, USA, and Uganda. The disposals of KEUR 95,794 (previous year: KEUR 114,507) related in particular to repayments by German, Dutch, Italian and Spanish subsidiaries.

Additions to other loans amount to KEUR 404 (previous year: KEUR 491) and relate exclusively to the settlement of interest on loans granted. Disposals relate to the repayment of loans of KEUR 3,602 (previous year: KEUR 765). Due to the critical view taken of the value of individual loans, the level of the allowance at the end of the year was KEUR 12,894 (previous year: KEUR 13,679).

Of loans granted to affiliated companies, an amount of KEUR 58,438 (previous year: KEUR 64,675) is due within one year.

Of the other loans, an amount of KEUR 616 (previous year: KEUR 1,483) is due within one year.

263

• reorganization measures that will not result in substantial profits in the foreseeable future and represent deficiencies that

B. Current Assets

1. Inventories

Inventories were valued at cost in observance of the strict lowest value principle. In determining the production costs for finished goods, the directly allocated costs as well as the proportionate share in overhead costs were taken into account.

In the event of a lower fair value, an according adjustment was made. In particular slow sellers which have remained untouched for six months or more were depreciated by 30 to 100 percent. For inventories with a stock level which makes an above-average term appear probable, an adjustment was made based on the principle of loss-free valuation. In addition to this, any decreased fair value was taken into account through lower cost prices.

2. Receivables and Other Assets

2.1 Trade Receivables

Trade receivables are stated at nominal value. In cases of apparent individual risk, the probable recoverable amount was recognized. The outstanding receivables were discounted for the purpose of taking into account the time outstanding of these receivables.

For general credit risks, a valuation allowance of two percent of the outstanding and unsecured net receivables was applied.

This resulted in the following individual receivable amounts.

KEUR	31.12.2022	31.12.2021
Trade receivables towards third parties	35,178	35,819
Valuation allowances	-13,351	-8,928
Discount due to long maturity	-165	-213
Provisions for general credit risks	-110	-140
Foreign currency valuation	-30	-115
Carrying out as of 31/12/2022	21,522	26,423

2.2 Receivables from Affiliated Companies

Receivables from affiliated companies amounting to KEUR 174,781 (previous year: KEUR 185,983) include KEUR 148,566 (previous year: KEUR 150,524) in trade receivables. Other receivables from affiliated companies amounting to KEUR 26,214 (previous year: KEUR 35,459) mainly relate to offsetting from cash pooling, tax allocations and dividend receivables.

The specific valuation allowances for receivables from affiliated companies include in particular provisions for outstanding trade receivables, which are subject to a high risk due to the current conflict between Russia and Ukraine.

2.3 Other Receivables and Assets

Other receivables and assets of KEUR 40,522 (previous year: KEUR 39,578) mainly relate to a deposit for precious metals of KEUR 36,291 (previous year: KEUR 36,291) and down payments made.

The maturities of the receivables and other assets are as follows:

	31.12.2022				31.12.2021	
	Total	Residual term of up to 1 year	Residual term of more than 1 year	Total	Residual term of up to 1 year	Residual term of more than 1 year
	KEUR	KEUR	KEUR	KEUR	KEUR	KEUR
Trade receivables	21,522	21,522	0	26,423	26,015	408
Receivables from Affiliated Companies	174,781	174,426	355	185,983	184,265	1,718
Other Receivables and Assets	40,522	40,185	337	39,578	39,390	188

Other receivables and assets do not contain any material income that will only become cash-effective after the balance sheet date.

C. Prepaid Expenses

The prepaid expenses amounting to KEUR 5,800 (previous year: KEUR 3,896) consist of capitalized discounts and expenditures pertaining to 2023 and the following years.

D. Deferred Tax Assets

Deferred tax assets are reported using the balance sheet liability method for all temporary differences between the tax valuation amounts of assets and liabilities and the book values in the individual financial statement, to the extent that positive tax results can be expected in the future.

The income tax rate underlying the calculation of deferred taxes is 23 percent or 24 percent (previous year: 25 percent).

Since a tax relief due to reversal of the above-mentioned temporary differences in the foreseeable future cannot be reliably predicted at the balance sheet date, the deferred tax assets in the amount of KEUR 30,066 (previous year: KEUR 44,425) are not formed. The composition of deferred taxes is shown in the following table.

As the group parent, NOVOMATIC AG has tax losses of KEUR 561,617 (previous year: KEUR 499,797) for which no deferred tax assets were recognized.

The non-capitalized deferred tax assets resulting from differences in the amounts reported in the individual financial statement and their respective tax bases are as follows:

"+" = deferred tax asset "-" = deferred tax liability	Difference Current financial year	Deferred taxes Current financial year	Deferred taxes Previous year	Change Deferred taxes
	KEUR	KEUR	KEUR	KEUR
Property, plant and equipment	13,921	3,214	3,234	-20
Investments in affiliated companies	96,078	22,594	37,142	-14,548
Receivables and Other Assets	98	23	35	-12
Prepaid expenses	5,539	1,288	629	659
Provisions	12,782	2,947	3,385	-438
Total for 2022 balance = deferred tax assets	128,418	30,066	44,425	-14,359

EQUITY AND LIABILITIES

A. Equity

The share capital of the company amounts to KEUR 26,590 in the 2022 fiscal year (previous year: KEUR 26,590).

The tied-up capital reserves of KEUR 85,386, statutory revenue reserves of KEUR 1,624 and retained earnings of KEUR 15 remained unchanged compared to the previous year.

As part of the merger with NOVOMATIC Gaming Industries GmbH in 2018, NOVOMATIC AG undertook to form a voluntarily tiedup reserve of KEUR 216,400 from the resulting merger gain. This amount is subject to a payout block of 60 months after registration of the merger. This was completed on October 5, 2018.

B. Investment Grants

A receivable of KEUR 39 was recorded for a COVID-19 investment bonus received in the 2021 fiscal year and reported as a separate item between equity and borrowed capital.

The investment bonus will be released in the amount of KEUR 9 (previous year: KEUR 11) in 2022 in line with the useful life of the subsidized assets and reported under other operating income.

C. Provisions

In compliance with the principle of prudence, all identifiable risks and liabilities of an uncertain amount and/or origin at the balance sheet date were accounted for by setting up provisions according to reasonable commercial judgment.

The provisions for severance payments were calculated applying actuarial principles according to IAS 19 using the projected unit credit method with a discount rate of 4.15 percent (previous year: 1.03 percent) and assuming a pay increase of 3.75 percent (previous year: 2.5 percent). The minimum legal retirement age according to Austrian social security law (ASVG) regulations was assumed. Discounts due to fluctuations or other circumstances were not included. Expenses for severance payments and contributions to external severance payments funds contained an income from the change to the provision amounting to KEUR 998 (previous year: income KEUR 213).

The provisions for taxes on income and other taxes mainly related to provisions from previous periods.

Other provisions mainly include audit and consulting costs, costs for preparing annual reports, provisions for legal disputes, guarantees, discounts in kind, commission provisions, unconsumed vacation for employees and for jubilee payments.

The provision for jubilee payments were calculated applying actuarial principles according to IAS 19 using the projected unit credit method with a discount rate of 4.15 percent (previous year: 1.03 percent) and assuming a pay increase of 3.75 percent (previous year: 2.5 percent). A fluctuation discount based on an internal statistic concerning withdrawals of the previous three years and considering probable individual continuance in the company until the jubilee payment is due was taken into account.

The provision for unused vacation is calculated under the assumption of a divider of 18 working days per month.

We refer to the enclosed Supplement 2 showing the development of provisions.

D. Liabilities

Maturity:

Total amount				
KEUR	with a maturity of less than 1 year	with a residual term of 1 to 5 years	with a residual term of over 5 years	
Bond	237,625	0	0	
(previous year)	0	500,000	0	
Due to banks	170,580	857,409	0	
(previous year)	313,705	592,988	0	
Prepayments on orders received	0	0	0	
(previous year)	1,043	0	0	
Trade payables	8,189	0	0	
(previous year)	15,307	0	0	
Due to affiliated companies	260,036	0	0	
(previous year)	186,316	0	0	
Other liabilities	6,567	40	0	
(previous year)	13,950	3	0	

In February 2022, NOVOMATIC AG made a repurchase offer (repurchase against cash payment) to the holders of the 2016-2023 bond (EUR 500,000 thousand, ISIN AT0000A1LHT0). The company has accepted all valid offers of the bonds for purchase. The result of the buyback offer led to the tendering of bonds with a total nominal amount of TEUR 262,375. After the settlement, bonds with a nominal amount of KEUR 237,625 million remain outstanding.

The liabilities towards affiliated companies include trade payables in the amount of KEUR 8,349 (previous year: TEUR 6,858). This item also includes other liabilities of KEUR 251,687 (previous year: KEUR 179,459). These mainly comprise KEUR 62,142 (previous year: KEUR 90,916) from cash pooling agreements and IC investments of KEUR 177,000 (previous year: KEUR 87,810) concluded with domestic and foreign subsidiaries in 2013.

Other liabilities include expenses of KEUR 3,687 (previous year: KEUR 2,404), which will not be paid until after the balance sheet date.

E. Contingent Liabilities, Other Contingent Liabilities, and Physical Securities

As at the balance sheet date, contingent liabilities totaled KEUR 98,567 (previous year: KEUR 102,960), of which KEUR 98,567 related to affiliated companies (previous year: KEUR 100,960).

Contingent liabilities comprise comfort letters or guarantees for bank loans for affiliated companies, and are composed as follows:

a) Contingent liabilities

Bank	Beneficary company	Security	Ceiling	As of 12/31/22
			KEUR	KEUR
UniCredit Bank Austria AG Vienna	HTM Hotel- und Tourismus Management GmbH	Comfort letter	3,000	3,000
Raiffeisenlandesbank OOE	ADMIRAL Casinos & Entertainment AG	Comfort letter	1,331	1,331
Erste Group Bank AG	ADMIRAL Casinos & Entertainment AG	Guarantee	3,153	3,153
Hypo Bank Burgenland	ADMIRAL Casinos & Entertainment AG	Guarantee	176	176
Hypo Bank Burgenland	Admiral Sportwetten GmbH	Guarantee	6,000	6,000
Raiffeisenbank NOE-Wien	Admiral Sportwetten GmbH	Comfort letter	1,500	0
LBBW, DE	Admiral Entertainment GmbH, DE	Comfort letter	3,000	3,000
UniCredit Bank Austria AG Vienna	Admiral Gaming Andalucia S.A.	Guarantee	0	0
UniCredit Bank Austria AG Vienna	Admiral Slots S.A.	Guarantee	500	500
Raiffeisenbank SHA Albania	Lotaria Kombetare Sh.p.k.	Guarantee	175	175
UniCredit Bank Austria AG Vienna	RSA Gaming d.o.o.	Guarantee	897	897
UniCredit Tiriac SA	Admiral Online Srl, Admiral Leisure Srl, BetMaster Srl	Guarantee	387	387
Recreatieprojecten Zeeland BV	NOVOMATIC Exploitatie NL III B.V.	Comfort letter	342	342
Barclays Bank PLC	NOVOMATIC UK Ltd.	Comfort letter	16,923	16,923
Banco Bilbao Vizcaya Argentaria S.A. (BBVA)	ADMIRALBET SPAIN S.A.	Comfort letter	13,060	13,060
LBBW, DE	Casino Royal GmbH, DE	Comfort letter	1,200	1,200
UniCredit Bank Austria AG, Munich	Casino Royal GmbH, DE	Guarantee	1,300	1,300
UniCredit Bank Austria AG, Munich	Casino Royal GmbH, DE	Guarantee	3,000	3,000
UniCredit Bank Serbia JSC, Belgrade	Admira d.o.o., Millennium Bet d.o.o., ZBET RS, Novo Investment d.o.o., Adria Gaming LLC Beograd-Zvezdara	Guarantee	4,123	4,123
UniCredit S.p.A., Italy	NOVOMATIC Italia SpA	Guarantee	40,000	40,000
TOTAL			100,067	98,567

b) Other contingent liabilities

NOVOMATIC AG has issued comfort letters in favor of the following subsidiaries:

Novo VLTech Soultions S.R.L., Romania Lotaria Kombetare Sh.p.k., Albania Admira d.o.o., Serbia Millennium Bet d.o.o., Serbia ZBET.RS d.o.o., Serbia

c) Information regarding the nature of provided physical securities:

No physical securities were provided for liabilities in the 2022 fiscal year.

F. Other Financial Obligations

Obligations from current lease contracts comprise:

KEUR	Due within the following fiscal year	Due within the next five fiscal years
Obligations from current lease contracts	2,501	12,505
(in the previous year)	2,618	13,208
of which to affiliated companies	1,729	8,646
(in the previous year)	1,643	8,214

III. EXPLANATIONS CONCERNING THE PROFIT AND LOSS ACCOUNT

1. Breakdown of Sales

1.1 by Segments:

KEUR	Year under review	Previous year
Income from trademarks and licenses	67,612	58,263
Income from production	199,073	146,740
Equipment rental	32,630	18,557
Provision of personnel	2,691	2,538
Repairs, service	5,286	2,184
Other income (incl. rental and operating costs)	11,827	11,612
Sales reductions	-4	-31
Total	319,115	239,863

1.2 by Geographical Markets:

KEUR	Year under review	Previous year
Domestic income	53,368	40,036
International income (EU)	174,006	112,136
Third-country income	91,741	87,691
Total	319,115	239,863

2. Personnel Expenses

Expenses for severance payments and contributions to external severance payment funds include payments to external severance payment funds amounting to KEUR 867 (previous year: TEUR 825).

3. Other Operating Expenses

Other operating expenses mainly comprise:

KEUR	2022	2021
Taxes and charges	378	424
Rental expenses	3,168	3,437
Maintenance	7,162	7,075
License fees	5,049	4,610
Valuation allowances for current assets	9,332	11,214
Legal and consulting fees	7,000	7,908
Insurance costs	3,072	2,446
Other services received	7,873	4,582
Development costs	3,940	2,798
Advertising costs	4,729	4,661

The impairments for current assets mainly include provisions for outstanding trade receivables whose recoverability is subject to a higher risk due to the current economic environment.

4. Income from Investments

Income from investments amounting to KEUR 236,179 (previous year: KEUR 68,594) mainly includes profit distributions from Germany, the United Kingdom, Austria and Bosnia and Herzegovina.

5. Expenses from Financial Assets and Securities Held as Current Assets

These relate primarily to write-downs on shares in affiliated companies. For further details, see point II. Explanations concerning balance sheet items, item 2. Financial Assets.

6. Taxes on Income

NOVOMATIC AG has taken the opportunity of forming a tax group pursuant to Section 9 of the Austrian Corporate Income Tax Act (KStG).

Group members are:

- HTM Hotel- und Tourismus Management GmbH, Austria
- ADMIRAL Casinos & Entertainment AG, Austria
- NMN Immo GmbH, Austria
- ADMIRAL Sportwetten GmbH, Austria
- Novo VLTech GmbH, Austria
- Greentube GmbH, Austria
- Funstage GmbH, Austria
- Platogo Interactive Entertainment GmbH, Austria

In the tax apportionment contract with the domestic tax group members, negative as well as positive tax apportionments within the tax group were stipulated. The profits allocated by the tax group member to the parent company are, depending on the usability of the losses, to be compensated at 21.5 percent or 25 percent (tax rate pursuant to Section 22(1) of the Austrian Corporate Income Tax Act [KStG]) by the tax group member. A symmetrical agreement exists for the allocated losses, whereby losses that cannot be allocated are to be credited as "internal tax loss carried forward" at 21.5 percent of the assessment basis if they are usable.

Taxes on income is broken down specifically as follows:

KEUR	2022	2021
Corporate income tax expense current year	14	14
Corporate income tax expense in previous years	1,607	22
Foreign withholding tax expense	749	310
Corporate income tax expense, abroad	2	-337
Income from tax apportionment "tax group" in previous years	-8	0
Income from tax apportionment "tax group"	-7,755	-1,623
Total	-5,391	-1,614

V. INFORMATION ON SIGNIFICANT INVESTMENTS

Company, domicile	Share	Carrying amount as of 12/31/2022	Equity	Annual result
		KEUR	KEUR	KEUR
ADMIRAL Casinos & Entertainment AG, Austria	100 %	35,100	22,718	-3,958
Admiral Sportwetten GmbH, Austria	100 %	19,612	54,761	7,088
Admiralu Klubs SIA, Latvia	60 %	22,736	13,480	3,919
Ainsworth Game Technology Ltd., Australia	52.90 %	126,974	203,742	5,310
Airoline GmbH, Austria	100 %	11,988	5,509	-1,202
Albanisch Österreichische Lotterien Holding GmbH, Austria	100 %	0	33	-1,862
Alfor SIA, Latvia	60 %	2,836	20,358	4,257
ATT S.A., Poland	100 %	51,480	17,057	1,283
Azarto Technika UAB, Lithuania	80 %	8,000	709	-291
Casino Royal, Germany	100 %	62,617	*)	*)
Crown Gaming Mexico S.A. de C.V., Mexico	100 %	10,201	-3,382	-6,124
Crown Gaming Services Mexico S. d. R.L. de C.V., Mexico	80 %	0	44	-42
Eagle Investment Sh.A., Albania	100 %	0	4,807	54
Estrada Polska sp.z.o.o., Poland	100 %	4,467	2,691	350
Giochi San Marino S.p.A., San Marino	93 %	5,162	8,314	-107
Greentube Internet Entertainment, Austria	100 %	26,673	113,075	26,253
HTL d.o.o. Sarajevo, Bosnia and Herzegovina	100 %	3,630	15,818	3,288
HTL Macedonia DOOEL, Macedonia	100 %	32,378	33,738	1,174
HTL Ukraine TOV, Ukraine	100 %	5,716	6,953	425
HTM Hotel und Tourismus Management GmbH, Austria	100 %	1,073	19,271	-463
Interinvest Holding SAL, Lebanon	95 %	137	n.A.	n.A.
LÖWEN ENTERTAINMENT GmbH, Germany	100 %	0	*)	*)
LTB Beteiligungs GmbH, Austria	33.33 %	23,938	9,000	8,448
Makoten DOOEL, Macedonia	100 %	40,801	36,431	3,652
MB Technology d.o.o., Serbia	100 %	735	725	-1
NMI Invest GmbH, Austria	100 %	1,000	981	-1
NMN Immo GmbH, Austria	100 %	618	504	-6
Novo Gaming M Technologies GmbH, Austria	100 %	2,753	3,080	-36
Novo Immobilien GmbH, Germany	99.80 %	7,990	41,741	3,217
Novo Investment Bulgaria EOOD, Bulgaria	100 %	43,324	28,661	1,265
Novo Investment d.o.o., Belgrad, Serbia	100 %	106,890	116,258	1,001
Novo Investment RO SRL, Romania	100 %	45,494	32,485	-384
NOVO RS d.o.o., Bosnia and Herzegovina	100 %	10,009	14,781	2,048
Novo VLTech GmbH, Austria	100 %	10,100	3,892	3,792
Novo VLTech Solutions SRL, Romania	0.01 %	0	14,289	7,705
Novochile Ltda., Chile	99 %	88	122	61
Novogames (U) Ltd., Uganda	75 %	5,996	3,864	-285
Novogaming Vilnius UAB, Lithuania	80 %	5,944	529	150
NOVOMATIC Africa (PTY) Ltd., South Africa	100 %	8,362	24,874	2,849
NOVOMATIC Americas Holdings Inc., Florida, USA	100 %	27,148	43,351	-456
NOVOMATIC Argentina S.R.L., Argentina	97.23 %	2,513	-100	422

Company, domicile	Share	Carrying amount as of 12/31/2022	Equity	Annual result
		KEUR	KEUR	KEUR
NOVOMATIC Gaming Colombia S.A.S., Colombia	100 %	4,908	5,622	211
NOVOMATIC Gaming Spain S.A., Spain	100 %	175,152	188,211	7,875
NOVOMATIC Hungaria Kft., Hungary	100 %	26,238	19,873	4,527
NOVOMATIC Investment Chile S.A., Chile	100 %	744	247	-19
NOVOMATIC Italia SpA, Italy	100 %	386,109	259,655	64,248
NOVOMATIC Latin-American Holding S.L.U, Spain	100 %	4,384	3,081	-1,175
NOVOMATIC Netherlands B.V., Netherlands	100 %	73,871	72,055	786
NOVOMATIC Peru S.A.C., Peru	100 %	6,650	35,718	-4
NOVOMATIC Tanzania Ltd., Tanzania	80 %	85	n.A.	n.A.
Novomatic Services FRA SAS, France	100 %	1,354	3,499	1,179
NOVOMATIC Spielbanken Holding Deutschland GmbH & Co. KG, Germany	100 %	19,757	20,606	437
NOVOMATIC Sports Betting Solutions GmbH, Austria	100 %	1,000	341	-186
NOVOMATIC Technologies Poland S.A., Poland	48.80 %	22,688	26,305	5,625
NOVOMATIC UK Ltd., United Kingdom	100 %	194,227	201,986	54,448
Octavian de Argentina S.A., Argentina	90 %	743	442	195
Octavian SPb OOO, Russia	99.20 %	890	1,992	324
Pratergarage Errichtungs- und Betriebsgesellschaft m.b.H., Austria	47.50 %	238	1,117	383
RSV Beteiligungs GmbH, Austria	100 %	72,331	8,998	8,472
Technoconsult GmbH, Austria	100 %	833	0	0
Treuhandgesellschaft 16, Austria*)	100 %	385	n.A.	n.A.
United Gaming Industries OOO, Russia	99.99%	2,290	3,680	-345

Section 242(2)(2) of the Austrian Commercial Code (UGB) applies to individual subsidiaries [see *)].

The LÖWEN Group, the CASINO ROYAL Group and Novo Immobilien GmbH are included in NOVOMATIC AG's Consolidated Financial Statement and avail themselves of the possibility of exemption from a disclosure of their financial statements as of December 31, 2022, as granted under Section 264(3) and Section 264b of the German Commercial Code (HGB). This means that NOVOMATIC AG's separate financial statements do not include financial data on the German companies, as there would otherwise be a loss of strategic advantage and unequal treatment of market participants.

The equity and annual results presented are preliminary values determined in accordance with applicable local law.

Relationships to affiliated companies mainly comprise services rendered or procured for branding and licensing rights, the sale and rental of gaming facilities, expenses for the provision of personnel for administrative departments, cash pooling/financing, development services, and real estate rental. Agreements on the obligation to voluntarily assume losses were concluded with three German subsidiaries.

V. INFORMATION ON FINANCIAL INSTRUMENTS

Due to the high purchase volumes in USD, parts of the current USD requirements are secured through hedging transactions. Hedging is achieved through several forward transactions due at monthly intervals.

The following derivatives were entered into:

	31.12.2022	31.12.2022
KEUR	Nominal amount	Market value
Raiffeisen Bank International AG USD-forward contract to 07/19/23	5,292	-391
Bank Austria UniCredit USD-forward contract to 09/13/23	8,236	-559

The market value for derivatives corresponds to the value which the individual company would receive or have to pay if the contract were settled as of the balance sheet date. For this, current market conditions are taken into account, in particular the current interest environment. A corresponding provision was created in the financial statements for the negative market values.

VI. MANDATORY INFORMATION CONCERNING MANAGEMENT BODIES AND EMPLOYEES

1.1 Average Number of Employees during the Financial Year (headcount)

	2022	2021
Number of employees	815	811
Number of workers	234	245

1.2 Members of the Executive Board and the Supervisory Board during the Fiscal Year

Members of the Executive Board:

- Ryszard Presch (Executive Board Member)
- Johannes Gratzl (Executive Board Member)

Supervisory Board:

- Dr. Bernd Oswald (Chairman)
- Martina Flitsch (Deputy Chairwoman)
- Dr. Haig Asenbauer (Deputy Chairman)
- Dr. Robert Hofians (member)

1.3 Other Disclosures

During the 2022 fiscal year, expenses of KEUR 2,176 were made to members of the Executive Board (previous year: KEUR 1,639). Gross payments of KEUR 188 were made by affiliated companies (previous year: KEUR 250). Payments of KEUR 44 (previous year: KEUR 438) to former members of the Executive Board were recognized as an expense. No advances or guarantees were granted to members of the Executive Board. Payments made to members of the Supervisory Board during the year under review amounted to KEUR 382 (previous year: KEUR 360).

Of the expenses for severance payments, KEUR -134 (previous year: KEUR 498) concerned the Executive Board and KEUR 568 (previous year: KEUR 1,146) other employees.

1.4 Consolidated Financial Statement

NOVOMATIC AG is required by law to prepare and disclose a subgroup consolidated financial statement according to Section 246(3) of the Austrian Commercial Code (UGB). The financial statement for the subgroup NOVOMATIC AG is included in the consolidated financial statement of Novo Invest GmbH with its registered office in Wiener Neudorf - as head of the Group - and is filed at the Regional Court of Wiener Neustadt under FN 381832v.

1.5 Audit Fees

Fees for the audit of the financial statement and expenses for other services of the auditor are presented in the subgroup consolidated financial statement of NOVOMATIC AG.

1.6 Appropriation of Earnings

An amount totaling KEUR 50,000 is to be appropriated from the balance sheet profit of KEUR 592,707, comprising the profit of the 2022 fiscal year amounting to KEUR 188,136 and profit carried forward of KEUR 404,571. The remaining amount should be carried forward to new account.

1.7 Subsequent Events after the Balance Sheet Date

No events of special significance occurred after the end of the fiscal year that would have led to the net assets, financial position and results of operations being presented differently.

VII. SPECIAL INFORMATION FOR STOCK CORPORATIONS

The share capital of EUR 26,590,000.00 is fully paid up and is divided into 26,590,000 registered no-par value shares. The nominal value per share amounts to EUR 1.00.

Gumpoldskirchen, March 27, 2023

NOVOMATIC AG





Ryszard Presch Executive Board Johannes Gratzl Executive Board

NOVOMATIC AG SCHEDULE OF FIXED ASSETS

as of December 31, 2022

as of December 31, 2022	Development at cost	of acquisition and prod	uction			Development of Amor	ization/Depreciation					Book values
EUR	Balance as of 12/31/21	Additions	Transfers	Disposals	Balance as of 12/31/22	Balance as of 12/31/21	Additions	Disposals	Write-ups	Balance as of 12/31/22	Balance as of 12/31/21	Balance as of 12/31/22
A. FIXED ASSETS												
I. Intangible assets												
1. Concessions and industrial propert	ty rights											
Property rights	16,822,230.78	0.00	0.00	-434,923.81	16,387,306.97	-15,552,362.72	-162,780.77	434,923.81	0.00	-15,280,219.68	1,269,868.06	1,107,087.29
Technical software	130,040,100.36	150,000.00	0.00	0.00	130,190,100.36	-128,915,100.36	-1,162,500.00	0.00	0.00	-130,077,600.36	1,125,000.00	112,500.00
Software	18,611,136.96	337,382.78	0.00	-1,408,868.23	17,539,651.51	-15,214,852.04	-1,053,873.18	1,024,088.64	0.00	-15,244,636.58	3,396,284.92	2,295,014.93
2. Advance payments	6,944,391.54	1,989,878.59	0.00	0.00	8,934,270.13	0.00	0.00	0.00	0.00	0.00	6,944,391.54	8,934,270.13
Total	172,417,859.64	2,477,261.37	0.00	-1,843,792.04	173,051,328.97	-159,682,315.12	-2,379,153.95	1,459,012.45	0.00	-160,602,456.62	12,735,544.52	12,448,872.35
II. Property, plant and equipment												
1. Land, buildings and improvements												
to third-party buildings	9,084,159.41	0.00	0.00	0.00	9,084,159.41	-0.30	0.00	0.00	0.00	-0.30	9,084,159.11	9,084,159.11
Buildings – real estate value	21,024,665.04	0.00	0.00	0.00	21,024,665.04	-5,678,219.55	-222.16	0.00	0.00	-5,678,441.71	15,346,445.49	15,346,223.33
Buildings – value of building	123,313,967.71	25,548.77	0.00	0.00	123,339,516.48	-62,815,254.27	-4,053,367.79	0.00	0.00	-66,868,622.06	60,498,713.44	56,470,894.42
Structural investments in leased property	2,620,937.92	0.00	0.00	-1,504,992.34	1,115,945.58	-2,375,646.81	-46,036.50	1,504,531.31	0.00	-917,152.00	245,291.11	198,793.58
Buildings on non-owned land	22,737,626.67	0.00	0.00	0.00	22,737,626.67	-20,799,354.77	-224,346.38	0.00	0.00	-21,023,701.15	1,938,271.90	1,713,925.52
Total	178,781,356.75	25,548.77	0.00	-1,504,992.34	177,301,913.18	-91,668,475.70	-4,323,972.83	1,504,531.31	0.00	-94,487,917.22	87,112,881.05	82,813,995.96
2. Plant and machinery												
Plant and machinery	16,411,787.20	1,337,872.87	40,000.00	-197,840.88	17,591,819.19	-15,176,367.69	-769,022.04	197,840.88	0.00	-15,747,548.85	1,235,419.51	1,844,270.34
Gaming machines	31,505,282.93	2,802,010.07	0.00	-2,655,788.48	31,651,504.52	-27,715,225.67	-2,632,577.61	2,450,462.50	0.00	-27,897,340.78	3,790,057.26	3,754,163.74
Tools and tool costs	25,461,848.05	722,095.54	156,114.00	-453.30	26,339,604.29	-23,615,721.46	-1,172,691.09	453.30	0.00	-24,787,959.25	1,846,126.59	1,551,645.04
Total	73,378,918.18	4,861,978.48	196,114.00	-2,854,082.66	75,582,928.00	-66,507,314.82	-4,574,290.74	2,648,756.68	0.00	-68,432,848.88	6,871,603.36	7,150,079.12
3. Factory and office equipment												
Factory and office equipment	29,529,822.36	1,323,486.35	215,940.91	-750,726.10	30,318,523.52	-26,769,702.78	-1,523,090.93	742,713.46	0.00	-27,550,080.25	2,760,119.58	2,768,443.27
Car pool	13,140,491.55	1,198,678.70	0.00	-658,882.37	13,680,287.88	-8,915,426.69	-1,177,893.28	405,201.81	0.00	-9,688,118.16	4,225,064.86	3,992,169.72
Low-value assets	0.00	324,500.42	0.00	-324,500.42	0.00	0.00	-324,500.42	324,500.42	0.00	0.00	0.00	0.00
Total	42,670,313.91	2,846,665.47	215,940.91	-1,734,108.89	43,998,811.40	-35,685,129.47	-3,025,484.63	1,472,415.69	0.00	-37,238,198.41	6,985,184.44	6,760,612.99
4. Prepayments and tangible assets in course of construction												
Prepayments	128,900.00	1,900,910.37	-412,054.91	0.00	1,617,755.46	0.00	0.00	0.00	0.00	0.00	128,900.00	1,617,755.46
Tangible assets in course of construction	6,290,171.84	27,090.00	0.00	-6,290,171.84	27,090.00	-6,290,171.84	0.00	6,290,171.84	0.00	0.00	0.00	27,090.00
Total	6,419,071.84	1,928,000.37	-412,054.91	-6,290,171.84	1,644,845.46	-6,290,171.84	0.00	6,290,171.84	0.00	0.00	128,900.00	1,644,845.46
Total	301,249,660.68	9,662,193.09	0.00	-12,383,355.73	298,528,498.04	-200,151,091.83	-11,923,748.20	11,915,875.52	0.00	-200,158,964.51	101,098,568.85	98,369,533.53
III. Financial assets												
1. Investments in affiliated companie	es 2,111,724,563.73	74,599,765.39	0.00	-392,883.02	2,185,931,446.10	-437,104,038.80	-23,576,704.87	380,058.13	19,552,554.01	-440,748,131.53	1,674,620,524.93	1,745,183,314.57
2. Loans to affiliated companies	178,741,449.66	101,788,224.08	0.00	-95,793,662.90	184,736,010.84	0.00	0.00	0.00	0.00	0.00	178,741,449.66	184,736,010.84
3. Investments	24,412,944.55	0.00	0.00	0.00	24,412,944.55	-237,500.00	0.00	0.00	0.00	-237,500.00	24,175,444.55	24,175,444.55
4. Loans to associated companies	650,162.35	58,663.87	0.00	-58,826.22	650,000.00	-325,000.00	0.00	0.00	0.00	-325,000.00	325,162.35	325,000.00
5. Securities	18,179,857.45	2,014,991.74	0.00	0.00	20,194,849.19	-288,652.48	0.00	0.00	265,694.38	-22,958.10	17,891,204.97	20,171,891.09
6. Other loans	21,120,656.25	404,207.71	0.00	-3,602,151.37	17,922,712.59	-13,678,783.27	-116,226.34	900,537.85	0.00	-12,894,471.76	7,441,872.98	5,028,240.83
Total	2,354,829,633.99	178,865,852.79	0.00	-99,847,523.51	2,433,847,963.27	-451,633,974.55	-23,692,931.21	1,280,595.98	19,818,248.39	-454,228,061.39	1,903,195,659.44	1,979,619,901.88
TOTAL FIXED ASSETS	2,828,497,154.31	191,005,307.25	0.00	-114,074,671.28	2,905,427,790.28	-811,467,381.50	-37,995,833.36	14,655,483.95	19,818,248.39	-814,989,482.52	2,017,029,772.81	2,090,438,307.76

NOVOMATIC AG PROVISIONS

as of December 31, 2022

	Balance as of			
	01/01/22	Consumption	Release	Allocation
	EUR	EUR	EUR	EUR
A. PROVISIONS				
1. Provisions for severance payments				
Provisions for severance payments	10,720,691.00	351,541.33	881,086.67	234,200.00
	10,720,691.00	351,541.33	881,086.67	234,200.00
2. Provisions for taxes				
Provision for corporate income tax	575,635.00	19,074.58	0.00	1,600,000.00
Other provisions for taxes	2,258,516.00	698,163.20	108,059.80	0.00
	2,834,151.00	717,237.78	108,059.80	1,600,000.00
3. Other provisions				
Provisions for consulting fees	1,188,441.90	1,046,522.14	87,819.76	813,781.51
Provisions for unconsumed vacation	6,064,487.81	0.00	0.00	1,032,459.52
Provisions for time credits	482,200.69	0.00	0.00	161,042.73
Provisions for special payments	44,698.55	4,191.01	40,507.54	0.00
Other current provisions for personnel	1,174,167.86	1,155,104.84	19,063.02	7,600,000.00
Damages	2,351,000.00	849,993.36	449,006.64	1,161,000.00
Provisions for jubilee payments	3,904,721.83	39,706.98	512,253.22	71,831.20
Provisions for guarantees	1,482,300.00	0.00	0.00	560,800.00
Customers bonuses, discount	59,593.46	41,407.18	18,186.28	0.00
Other provisions	301,021.26	263,757.09	29,556.87	1,249,019.42
	17,052,633.36	3,400,682.60	1,156,393.33	12,649,934.38
TOTAL PROVISIONS	30,607,475.36	4,469,461.71	2,145,539.80	14,484,134.38

281

Balance as of 12/31/22
EUR
9,722,263.00
9,722,263.00
2,156,560.42
1,452,293.00
3,608,853.42
867,881.51
7,096,947.33
643,243.42
0.00
7,600,000.00
2,213,000.00
3,424,592.83
2,043,100.00
0.00
1,256,726.72
25,145,491.81

38,476,608.23

NOVOMATIC AG AUDITOR'S REPORT

Report on the Audit of the Financial Statements

Opinion

We have audited the financial statements of NOVOMATIC AG, Gumpoldskirchen (the Company), which comprise the balance sheet as at December 31, 2022, the income statement for the financial year then ended, and notes to the financial statements.

In our opinion, the accompanying financial statements comply with legal requirements and give a true and fair view of the financial position of the Company as at December 31, 2022 and its financial performance for the year then ended in accordance with Austrian Generally Accepted Accounting Principles.

Basis for Opinion

We conducted our audit in accordance with Regulation (EU) No. 537/2014 and the Austrian Generally Accepted Auditing Standards. Those standards require the application of the International Standards on Auditing (ISAs). Our responsibilities under those standards are further described in the Auditor's Responsibilities for the Audit of the Financial Statements section of our report. We are independent of the Company in accordance with laws and regulations applicable in Austria, and we have fulfilled our other professional responsibilities in accordance with these requirements. We believe that the audit evidence we have obtained up to the date of our report is sufficient and appropriate to provide a basis for our opinion as of that date.

Key Audit Matters

Key audit matters are those matters that, in our professional judgement, were of most significance in our audit of the financial statements of the current period. These matters were addressed in the context of our audit of the financial statements as a whole, and in forming our opinion thereon, and we do not provide a separate opinion on these matters.

Investments in affiliated companies – valuation

Description and Issue

NOVOMATIC AG evaluates impairment of the investments in affiliated companies on an annual basis. For this purpose, the enterprise value for all material investments is calculated using discounted cash flows based on the latest forecasts. Subsequently, the equity value is derived from the enterprise value and compared with the carrying amount of the respective investment. For the valuation of investments in affiliated companies, which are held for sale, the estimated purchase price is used as a valuation benchmark. Due to changes in the legal or economic environment starting from 2020, also due to the COVID-19 pandemic, the forecasts for several markets were revised. This resulted in impairments of investments in affiliated companies in the amount of kEUR 23.578 and in reversals of impairments amounting to kEUR 19.553. For further details please refer to chapter "II. A. 2. Financial Assets" included in the notes.

The underlying forecasts are, amongst other factors, based on estimates of the future cashflows including the effects of changes in the economic environment and are therefore subject to significant uncertainties. Due to that fact and the significance of the investments in affiliated companies in the financial statements we identified this position as a key audit matter for our audit.

Our Response

We evaluated the forecasts included in the valuation model and the estimates made by the legal representatives. The audit procedures primarily included the analytical review of the estimated development of significant elements of the forecasts, such as the forecasted revenue and earnings development or the working capital development, the inquiry of those responsible for investment controlling on the plausibility of the estimates and assumptions made, the assessment of the forecast accuracy by comparing the results with estimates in previous years and reconciling the forecasts with the group planning presented to the Supervisory Board.

We have also tested the calculation model used. We checked the plausibility of the discount rates applied using ranges derived from market data.

Other Information

Management is responsible for the other information. The other information comprises all information in the consolidated nonfinancial report, which includes information regarding the parent company and which we obtained prior to the date of this auditor's report, as well as the annual report, but does not include the financial statements and the consolidated financial statements of the Company, the management report and our auditor's report thereon. The annual report is expected to be made available to us after the date of the auditor's report.

Our opinion on the financial statements does not cover the other information and we will not express any form of assurance conclusion thereon. With respect to the management report we refer to the section "Report on the Audit of the Management Report".

In connection with our audit of the financial statements, our responsibility is to read the other information identified above when it becomes available and, in doing so, consider whether the other information is materially inconsistent with the financial statements or our knowledge obtained in the audit, or otherwise appears to be materially misstated.

If, based on the work we have performed on the other information that we obtained prior to the date of this auditor's report, we conclude that there is a material misstatement of this other information, we are required to report that fact. We have nothing to report in this regard.

Responsibilities of Management and the Audit Committee for the Financial Statements

Management is responsible for the preparation of the financial statements that give a true and fair view in accordance with Austrian Generally Accepted Accounting Principles, and for such internal control as management determines is necessary to enable the preparation of financial statements that are free from material misstatement, whether due to fraud or error.

In preparing the financial statements, management is responsible for assessing the Company's ability to continue as a going concern, disclosing, as applicable, matters related to going concern and using the going concern basis of accounting unless management either intends to liquidate the Company or to cease operations, or has no realistic alternative but to do so.

The audit committee is responsible for overseeing the Company's financial reporting process.

Auditor's Responsibilities for the Audit of the Financial Statements

Our objectives are to obtain reasonable assurance about whether the financial statements as a whole are free from material misstatement, whether due to fraud or error, and to issue an auditor's report that includes our opinion. Reasonable assurance is a high level of assurance, but is not a guarantee that an audit conducted in accordance with the Regulation (EU) No 537/2014 and with Austrian Generally Accepted Auditing Standards, which require the application of the ISAs, will always detect a material misstatement when it exists. Misstatements can arise from fraud or error and are considered material if, individually or in the aggregate, they could reasonably be expected to influence the economic decisions of users taken on the basis of these financial statements.

As part of an audit in accordance with Regulation (EU) No 537/2014 and with Austrian Generally Accepted Auditing Standards, which require the application of the ISAs, we exercise professional judgement and maintain professional skepticism throughout the audit.

We also:

- Identify and assess the risks of material misstatement of the financial statements, whether due to fraud or error, design and perform audit procedures responsive to those risks, and obtain audit evidence that is sufficient and appropriate to provide a basis for our opinion. The risk of not detecting a material misstatement resulting from fraud is higher than for one resulting from error, as fraud may involve collusion, forgery, intentional omissions, misrepresentations, or the override of internal control.
- Obtain an understanding of internal control relevant to the audit in order to design audit procedures that are appropriate in the circumstances, but not for the purpose of expressing an opinion on the effectiveness of the Company's internal control.
- Evaluate the appropriateness of accounting policies used and the reasonableness of accounting estimates and related disclosures made by management.
- Conclude on the appropriateness of the directors' use of the going concern basis of accounting and based on the audit evidence obtained, whether a material uncertainty exists related to events or conditions that may cast significant doubt on the Company's ability to continue as a going concern. If we conclude that a material uncertainty exists, we are required to draw attention in our auditor's report to the related disclosures in the financial statements or, if such disclosures are inadequate, to modify our opinion. Our conclusions are based on the audit evidence obtained up to the date of our auditors' report. However, future events or conditions may cause the Company to cease to continue as a going concern.
- Evaluate the overall presentation, structure and content of the financial statements, including the disclosures, and whether the financial statements represent the underlying transactions and events in a manner that gives a true and fair view.

We communicate with the audit committee regarding, among other matters, the planned scope and timing of the audit and significant audit findings, including any significant deficiencies in internal control that we identify during our audit.

We also provide the audit committee with a statement that we have complied with relevant ethical requirements regarding independence, and to communicate with them all relationships and other matters that may reasonably be thought to bear on our independence, and where applicable, related safeguards.

From the matters communicated with the audit committee, we determine those matters that were of most significance in the audit of the financial statements of the current period and are therefore the key audit matters. We describe these matters in our auditor's report unless law or regulation precludes public disclosure about the matter or when, in extremely rare circumstances, we determine that a matter should not be communicated in our report because the adverse consequences of doing so would reasonably be expected to outweigh the public interest benefits of such communication.

Report on the Audit of the Management Report

Pursuant to statutory provisions, the management report is to be audited as to whether it is consistent with the financial statements and whether it has been prepared in accordance with the applicable legal requirements.

Management is responsible for the preparation of the management report in accordance with the Austrian Commercial Code.

We conducted our audit in accordance with laws and regulations applicable with respect to the management report.

Opinion

In our opinion, the management report is prepared in accordance with the applicable legal requirements, includes appropriate disclosures according to section 243a UGB and is consistent with the financial statements.

Statement

In the light of the knowledge and understanding of the Company and its environment obtained in the course of our audit of the financial statements, we have not identified material misstatements in the management report.

Other Matters which we are required to address according to Article 10 of Regulation (EU) No 537/2014

We were appointed as auditors by the annual general meeting on March 29, 2022 and commissioned by the supervisory board on June 28, 2022 to audit the financial statements for the financial year ending December 31, 2022. We have been auditing the Company uninterrupted since the financial year ending December 31, 2004.

We confirm that our opinion expressed in the section "Report on the Audit of the Financial Statements" is consistent with the additional report to the audit committee referred to in Article 11 of Regulation (EU) No 537/2014.

We declare that we did not provide any prohibited non-audit services referred to in Article 5 (1) of Regulation (EU) No 537/2014 and that we remained independent of the Company in conducting the audit.

Engagement Partner

The engagement partner responsible for the audit is Walter Müller.

Vienna, March 27, 2023

Deloitte Audit Wirtschaftsprüfungs GmbH

Walter Müller

Certified Public Accountant (Austria)

This report is a translation of the long-form audit report according to section 273 of the Austrian Commercial Code (UGB). The translation is presented for the convenience of the reader only. The German wording of the long-form audit report is solely valid and is the only legally binding version. Section 281(2) UGB applies.

SPACE FOR NOTES

IMPRINT

In order to improve readability, some terminology is used only in its masculine form. Nevertheless, all passages refer equally to members of both genders.

We have prepared this report with the utmost care and have checked the data therein. Nevertheless, errors arising from rounding, typesetting or printing cannot be excluded. The aggregation of rounded amounts and percentages may result in rounding differences due to the use of automated computational aids.

This report includes forward-looking statements based on information currently available to us. These forward-looking statements are usually identified by expressions such as "expect", "estimate", "plan", "calculate", etc. Please note that various factors could cause actual circumstances – and therefore also actual results – to deviate from the expectations outlined in this report. Statements referring to people apply to both men and women.

This annual report is also available in German. In the event of disputes, the German version shall take precedence.

Media Owner and Publisher

NOVOMATIC AG Wiener Strasse 158 2352 Gumpoldskirchen Tel.: +43 2252 606 0 E-mail: info@novomatic.com Commercial register number: FN 69548b www.novomatic.com

Project Lead and Editorial Department

NOVOMATIC AG: Group Marketing & Communications, Group CR & ESG and Group Finance Editorial deadline: April 6, 2023

Concept and Design

NOVOMATIC AG: Group Marketing & Communications and KTHE Team Farner Werbe GmbH

Implementation and Editing

Produced in-house with firesys; Susanne Spreitzer

Photography

European Brand Institute, Greentube, KTHE, Thomas Meyer Photography, NOVOMATIC, Katharina Schiffl, G4, Shutterstock, Außenwirtschaftscenters Los Angeles, Nadine Studeny Photography

Print

Print Alliance HAV Produktions GmbH, 2540 Bad Vöslau

